

Diagnostic Imaging Report CDA Implementation Guide Version 1.0

31 December 2014

Approved for external use

Document ID: NEHTA-1528:2014

National E-Health Transition Authority Ltd

Level 25 56 Pitt Street Sydney NSW 2000 Australia www.nehta.gov.au

Disclaimer

The National E-Health Transition Authority Ltd (NEHTA) makes the information and other material ('Information') in this document available in good faith but without any representation or warranty as to its accuracy or completeness. NEHTA cannot accept any responsibility for the consequences of any use of the Information. As the Information is of a general nature only, it is up to any person using or relying on the Information to ensure that it is accurate, complete and suitable for the circumstances of its use.

Document Control

 $This document is \ maintained in \ electronic form \ and \ is \ uncontrolled \ in \ printed \ form. \ It \ is \ the \ responsibility \ of \ the \ user \ to \ verify \ that \ this \ copy \ is \ the \ latest \ revision.$

Copyright © 2014 National E-Health Transition Authority Ltd

This document contains information which is protected by copyright. All Rights Reserved. No part of this work may be reproduced or used in any form or by any means—graphic, electronic, or mechanical, including photocopying, recording, taping, or information storage and retrieval systems—without the permission of NEHTA. All copies of this document must include the copyright and other information contained on this page.

Document Information

Key information

Owner	Head	Head of Delivery	
Contact for enquiries	NEHTA Help Centre		
	t:	1300 901 001	
	e:	help@nehta.gov.au	

Product version history

Product Date version		Release comments
1.0	31 Dec 2014	Initial release.

Related documents

Name	Version/Release Date
Participation Data Specification	Version 3.2, Issued 20 July 2011
eHealth Diagnostic Imaging Report Information Requirements	Version 1.1, Issued 31 December 2014
Diagnostic Imaging Report Structured Content Specification	Version 1.0, Issued 31 December 2014
AS 4700.2 (2012) – Implementation of Health Level Seven (HL7) Version 2.4 - Part 2: Pathology and diagnostic imaging (diagnostics)	Issued 2012

This page is intentionally left blank.

Acknowledgements

Council of Australian Governments

The National E-Health Transition Authority is jointly funded by the Australian Government and all State and Territory Governments.

Regenstrief Institute (LOINC)

This material contains content from LOINC® (http://loinc.org). The LOINC table, LOINC codes, and LOINC panels and forms file are copyright © 1995-2014, Regenstrief Institute, Inc. and the Logical Observation Identifiers Names and Codes (LOINC) Committee and available at no cost under the license at https://loinc.org/terms-of-use/.

IHTSDO (SNOMED CT)

This material includes SNOMED Clinical Terms[®] (SNOMED CT[®]) which is used by permission of the International Health Terminology Standards Development Organisation (IHTSDO). All rights reserved. SNOMED CT[®], was originally created by The College of American Pathologists.

"SNOMED" and "SNOMED CT" are registered trademarks of the IHTSDO, (http://www.ihtsdo.org/).

HL7 International

This document includes excerpts of HL7[®] International standards and other HL7 International material. HL7 International is the publisher and holder of copyright in the excerpts. The publication, reproduction and use of such excerpts is governed by the HL7 IP Policy (see http://www.hl7.org/legal/ippolicy.cfm) and the HL7 International License Agreement.

This page is intentionally left blank.

Table of Contents

1.	Introduction	1
	1.1. Document Purpose and Scope	
	1.2. Diagnostic Imaging Report Definition	
	1.3. HL7 Clinical Document Architecture	
	1.4. Intended Audience	
	1.5. Document Map	
	1.6. Acronyms	
	1.7. Keywords	
	1.8. Conformance	
	1.9. Known Issues	
2	Guide for Use	
۷.	2.1. Clinical Document Architecture Release 2	
	2.2. Mapping Interpretation	
	2.3. CDA Extensions	
	2.4. W3C XML Schema	
2	2.6. Implementation Strategies	
	Diagnostic Imaging Report Data Hierarchy	
	Administrative Observations	
5.	CDA Header	
	5.1. ClinicalDocument	
	5.1.1. LegalAuthenticator	
_	5.1.2. Custodian	
6.	Context Data Specification - CDA Mapping	
	6.1. DIAGNOSTIC IMAGING REPORT	
	6.1.1. SUBJECT OF CARE	
	6.1.2. DOCUMENT AUTHOR	
	6.1.3. ORDER DETAILS	
_	6.1.4. REQUESTER	
7.	Content Data Specification - CDA Mapping	
	7.1. DIAGNOSTIC IMAGING REPORT	
	7.1.1. DIAGNOSTIC IMAGING	
	7.1.1.1. IMAGING EXAMINATION RESULT	
	7.1.1.1.1 Examination Details (EXAMINATION REQUEST DETAILS)	
	7.1.1.1.2. Related Images (RELATED INFORMATION)	
	7.1.1.2. REPORTING RADIOLOGIST	
	7.1.1.3. RELATED DOCUMENT	139
8.	Common Patterns	
	8.1. code	147
	8.2. id	149
	8.3. time	
	8.4. Entity Identifier	
	8.5. Person Name	155
	8.6. Address	
	8.7. Electronic Communication Detail	162
	8.8. Employment	164
9.	Australian CDA Extensions	
	· · · · · · · · · · · · · · · · · · ·	
	9.2. EntityIdentifier	
	9.3. Entitlement	
	9.4. Multiple Birth	
	9.5. Deceased Time	173
	9.6. Employment	174
	9.7. Qualifications	
	9.8. Participant Entity Organization	
10	. Vocabularies and Code Sets	
	10.1. HL7: TelecommunicationAddressUse	177

	10.2. AS 5017-2006 Health Care Client Identifier Sex	179
	10.3. AS 5017-2006: Health Care Client Name Usage	
	10.4. AS 4846-2006: Health Care Provider Organisation Name Usage	
	10.5. AS 5017-2006: Health Care Client Source of Death Notification	182
	10.6. AS 5017-2006: Health Care Client Identifier Address Purpose	
	10.7. AS 5017-2006: Health Care Client Identifier Geographic Area	
	10.8. AS 5017-2006: Health Care Client Electronic Communication Medium	185
	10.9. AS 5017-2006: Health Care Client Electronic Communication Usage Code	187
	10.10. AS 5017-2006 Australian State/Territory Identifier - Postal	188
	10.11. AS 5017-2006 Health Care Client Identifier Date Accuracy Indicator	189
	10.12. NCTIS: Admin Codes - Document Status	
	10.13. NCTIS: Admin Codes - Entitlement Type	192
	10.14. HL7 v3 CDA: Act.moodCode	193
	10.15. METeOR 291036: Indigenous Status	194
	10.16. NCTIS: Admin Codes - Result Status	195
	10.17. NCTIS: Admin Codes - Anatomical Region	196
	10.18. CodeSystem OIDs	197
	10.19. HL7: Result Status	
Δ.	CDA Narratives	199
2	eference List	201

List of Examples

2.1. Mapping Interpretation	17
4.1. Administrative Observations XML Fragment	
5.1. ClinicalDocument Body XML Fragment	
5.2. LegalAuthenticator XML Fragment	
5.3. Custodian Body XML Fragment	
6.1. Diagnostic Imaging Report Context XML Fragment	
6.2. SUBJECT OF CARE XML Fragment	
6.3. DOCUMENT AUTHOR XML Fragment (PERSON Healthcare Provider)	
6.4. ORDER DETAILS XML Fragment	
6.5. REQUESTER XML Fragment	95
7.1. Diagnostic Imaging Report Body XML Fragment	
7.2. DIAGNOSTIC IMAGING XML Fragment	
7.3. IMAGING EXAMINATION RESULT XML Fragment	
7.4. Examination Details (EXAMINATION REQUEST DETAILS) XML Fragment	
7.5. Related Images (RELATED INFORMATION) XML Fragment	
7.6. REPORTING RADIOLOGIST XML Fragment	
7.7. RELATED DOCUMENT XML Fragment	144
8.1. code	
8.2. id	150
8.3. Simple timestamp	151
8.4. Low time	151
8.5. Interval timestamp 1	151
8.6. Interval timestamp 2	152
8.7. Width time	
8.8. Entity Identifier	154
8.9. Person Name	156
8.10. Address	161
8.11. Electronic Communication Detail	163
8.12. Employment	166
10.1. All values	177
10.2. One value	177

This page is intentionally left blank.

1 Introduction

1.1 Document Purpose and Scope

This document provides a guide to implementing the logical model detailed by NEHTA's Diagnostic Imaging Report (DIR) Structured Content Specification (SCS) as an HL7 Clinical Document Architecture Release 2 (CDA) XML document. This implementation guide is based on Version 1.0 of the DIR SCS [NEHT2013z]. The primary aim of the implementation guide is to take implementers step by step through mapping each data component of the DIR SCS to a corresponding CDA attribute or element.

The implementation guide contains descriptions of both constraints on the CDA and, where necessary, custom extensions to the CDA, for the purposes of fulfilling the requirements for Australian implementations of DIR. The resulting CDA document can be used for the electronic exchange of DIR information between healthcare providers.

In addition, this implementation guide presents conformance requirements against which implementers can attest the conformance of their systems.

This release is intended to inform, and seek feedback from, prospective software system designers and their clinical consultants.

The National Clinical Terminology and Information Service (NCTIS) values your questions, comments and suggestions about this document. Please direct your questions or feedback to < help@nehta.gov.au>.

1.2 Diagnostic Imaging Report Definition

A Diagnostic Imaging Report is defined in the DIR SCS [NEHT2013z] as:

An account of one or more diagnostic imaging examinations with associated results or findings.

1.3 HL7 Clinical Document Architecture

The CDA is a document markup standard that specifies the structure and semantics of clinical documents for the purpose of supporting interoperable exchange and use at human and system levels.

CDA has been chosen as the format for electronic clinical documents because it is consistent with NEHTA's commitment to a service and document–oriented approach to electronic information exchange, which will contribute to future electronic health records.

Some of the advantages of CDA are:

- It is machine computable and human readable.
- It provides a standardised display of clinical information without loss of clinical meaning.
- It provides assurance of clinical quality and safety more effectively than message-based interfaces, by storing and displaying the clinical data as entered by the clinician.
- It provides better support than HL7 V2 messages for:
 - o more complex information structures, such as pathology synoptic reporting; and
 - terminologies such as SNOMED CT®.¹

¹SNOMED CT® is a registered trademark of the International Health Terminology Standards Development Organisation.

- It supports legal attestation by the clinician (requiring that a document has been signed manually or electronically by the responsible individual).
- It is able to be processed by unsophisticated applications (displayed in web browsers, for instance).
- · It provides a number of levels of compliance to assist with technical implementation and migration.
- It aligns Australia with e-health initiatives in other countries (such as Canada, UK, USA, Brazil, Germany and Finland).

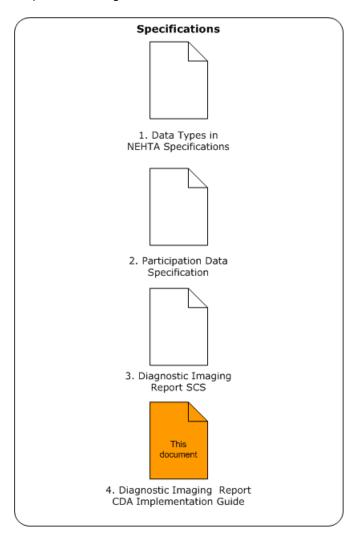
1.4 Intended Audience

This document is aimed at software development teams, architects, designers, clinicians and informatics researchers who are responsible for the delivery of clinical applications, infrastructure components and messaging interfaces and also for those who wish to evaluate the clinical suitability of NEHTA-endorsed specifications.

This document and related artefacts are technical in nature and the audience is expected to be familiar with the language of health data specifications and to have some familiarity with health information standards and specifications, such as CDA and Standards Australia IT-014 documents. Definitions and examples are provided to clarify relevant terminology usage and intent.

1.5 Document Map

This implementation guide is not intended to be used in isolation. Companion documents are listed below:



- 1. Data Types in NEHTA Specifications: A Profile of the ISO 21090 Specification [NEHT2010c] is a detailed description of the data types used within the structured content specification.
- 2. Participation Data Specification [NEHT2011v] contains the full specification which forms the basis of all participations contained in NEHTA structured content specifications.
- 3. *Diagnostic Imaging Report Structured Content Specification [NEHT2013z]* is a clinical content specification describing the logical data structures, data components, and value domains which constitute a Diagnostic Imaging Report.

1.6 Acronyms

Clinical Document Architecture
Diagnostic Imaging Report
Health Level Seven
Object Identifier
PCEHR Assigned Identity - Device
PCEHR Assigned Identity - Organisation
Reference Information Model
Structured Content Specification
Universally Unique Identifier
Extensible Hypertext Markup Language
Extensible Markup Language
XML Schema Definition
Extensible Stylesheet Language

For a complete listing of all relevant acronyms, abbreviations and a glossary of terms please refer to *NEHTA Acronyms*, *Abbreviations & Glossary of Terms [NEHT2005a]*.

1.7 Keywords

Where used in this document, the keywords **SHALL**, **SHOULD**, **MAY**, **SHALL NOT** and **SHOULD NOT** are to be interpreted as described in *RFC2119 - Key words for use in RFCs to Indicate Requirement Levels [RFC2119]*.

Keywords used in this document

Keyword	Interpretation	
SHALL	This word, or the term REQUIRED , means that the statement is an absolute requirement of the specification.	
SHOULD	This word, or the term RECOMMENDED , means that there may exist valid reasons in particular circum stances to ignore a particular item, but the full implications must be understood and carefully weighe before choosing a different course.	
MAY	word, or the term OPTIONAL , means that an item is truly optional. One implementer may choose lude the item because a particular implementation requires it, or because the implementer determnation technical technica	
SHALL NOT	This phrase means that the statement is an absolute prohibition of the specification.	

Keyword	Interpretation	
SHOULD NOT	This phrase, or the phrase NOT RECOMMENDED means that there may exist valid reasons in particular circumstances when the particular behaviour is acceptable or even useful, but the full implications should be understood and the case carefully weighed before implementing any behaviour described with this label.	

1.8 Conformance

This document describes how the DIR SCS is implemented as a CDA document. Conformance claims are not made against this implementation guide directly; rather, they are made against additional conformance profiles documented elsewhere. Any document that claims conformance to any derived conformance profile **SHALL** meet these base requirements:

- It SHALL be a valid HL7 CDA instance. In particular:
 - It SHALL be valid against the HL7 CDA Schema (once extensions have been removed, see W3C XML Schema).
 - o It **SHALL** conform to the HL7 V3 R1 data type specification.
 - o It **SHALL** conform to the semantics of the RIM and Structural Vocabulary.
- It SHALL be valid against the Australian CDA Schema that accompanies this implementation guide after any additional extensions not in the NEHTA extension namespace have been removed, along with any other CDA content not described by this implementation guide.
- It **SHALL** use the mappings as they are stated in this document.
- It **SHALL** use all fixed values specified in the mappings (e.g. @attribute="FIXED_VALUE").
- If the vocabulary has been explicitly stated as 'NS' it SHALL be interpreted as:

NS = In the absence of national standard code sets, the code sets used **SHALL** be registered code sets, i.e. registered through the <u>HL7 code set registration procedure</u>² with an appropriate object identifier (OID), and **SHALL** be publicly available.

When national standard code sets become available, they **SHALL** be used and the non-standard code sets **SHALL** be deprecated.

- It **SHALL** be valid against the additional conformance requirements that are established in this document (i.e. any normative use of the word 'shall' identified by the term presented in uppercase and bold typeface).
- The narrative **SHALL** conform to the requirements described in this implementation guide.
- The document SHALL conform to the requirements specified in the CDA Rendering Specification [NEHT2012s].
- The data as contained in the data types SHALL conform to the additional data type specification [NEHT2010c].
- Any additional content included in the CDA document that is not described by this implementation guide SHALL
 NOT qualify or negate content described by this implementation guide and it SHALL be clinically safe for receivers
 of the document to ignore the non-narrative additions when interpreting the existing content.

A system that *consumes* DIR CDA documents may claim conformance if it correctly processes conformant instance documents, including correctly understanding all the information in the header. It may, but is not required to, reject non-conformant documents. Conformant systems that consume DIR CDA documents are not required to process any or all of the structured data entries in the CDA document, but they **SHALL** be able to correctly render the document for end-users when appropriate (see Clinical Document Architecture Release 2).

http://www.hl7.org/oid/index.cfm?ref=footer

Conformance profiles of this document MAY make additional rules that override this document in regard to:

- Allowing the use of alternative value sets in place of the value sets specified in this document.
- Allowing the use of alternative identifiers in place of the Healthcare Identifiers Service identifiers.
- Making required data elements and section divisions optional.

1.9 Known Issues

This section lists known issues with this specification at the time of publishing. NEHTA is working on solutions to these issues, and we encourage comments to further assist the development of these solutions.

Reference	Description
6.1.4 REQUESTER	The mapping for the Requester of the report does not follow the data hierarchy as specified in the SCS because CDA does not allow (without extensions) participations on Order in the header.
7.1.1.2 REPORTING RADIOLOGIST	The mapping for the Reporting Radiologist does not follow the data hierarchy as specified in the SCS because CDA does not cater well for this type of participant in the header.
7.1.1.1 IMAGING EXAMINATION RESULT :: Name of Location (Anatomical Location Name)	The specified set <i>Body structure foundation reference set</i> (32570061000036105) is wider than required. A more appropriate set is <i>Anatomical site reference set</i> (6021000036108).
7.1.1.1 IMAGING EXAMINATION RESULT :: Side	The specified SNOMED CT concept code for the logical <i>Side</i> data element, 78615007 with laterality , is inactive. The current code for that concept is 272741003 Laterality .
7.1.1.1.2 Related Images (RELATED INFORMATION)	The logical model and its mapping into CDA does not well implement the requirement <i>URI</i> of image set location (022561). In the absence of further structured data around the image or image set that would allow semantics via classes and relationships this requirement has been implemented as 'a related piece of information' but does not hold any semantics that this particular piece of related information is a 'URI of image set location'.
7.1.1.3 RELATED DOCUMENT :: Examination Result Representation (Document Target)	Multiple MIME types are listed as allowed however the PCEHR system requires all Diagnostic Imaging Reports to use only PDF.
7.1.1.3 RELATED DOCUMENT :: Report Status (Document Status)	There are multiple known issues in the SCS related to the use of the proposed codeSystem HL7 Result Status (2.16.840.1.113883.12.123) for this data component; significantly this is not the codeSystem mandated for the same data components in other NEHTA specifications which impacts on interoperability.
8.5 Person Name :: Preferred Name Indicator code	The "PRF" code for "preferred name" has been approved by the HL7 Patient Administration Workgroup to be added to Table 0200 Name Type. The updated table will be published in the HL7 v2.8.2 after ballot in November 2014.
Throughout document: XML Examples	While every effort has been taken to ensure that the examples are consistent with the normative mappings in this message specification, care needs to be taken when copying XML examples for implementation and validation.

Reference	Description
Throughout document: R-MIMs	While every effort has been taken to ensure that the R-MIM diagrams are consistent with the normative mappings in this message specification, there may be a few discrepancies between R-MIM diagrams and CDA mapping tables. The CDA mapping shall take precedence if there are discrepancies.
Throughout document: Participation types	The participation types in the OID register are not exhaustive, hence the absence of a participation type is not an error.
Throughout document	Australian vs American spelling - in cases where definitions have been taken from HL7 documentation, the American spelling has been preserved, e.g. organization rather than organisation.
10 Vocabularies and Code Sets: AS 4846-2006 and AS 5017-2006 superseded	AS 4846-2014 Person and provider identification in healthcare has been published and supersedes both AS 4846-2006 Healthcare provider identification and AS 5017-2006 Healthcare client identification.

2 Guide for Use

This document describes how to properly implement the Australian DIR SCS [NEHT2013z] as a conformant HL7 CDA XML document. The DIR specification is contained in two publications:

- 1) A logical specification, which, in conjunction with its related documents (see <u>Document Map</u>), describes the Diagnostic Imaging Report in a form that is consistent with other NEHTA specifications. It has the potential to be implemented in multiple different exchange formats as is most suitable for a particular context. It describes the data content of a Diagnostic Imaging Report as a hierarchy of data components and provides documentation concerning their use and meaning.
- 2) An implementation guide (this document), which specifies how the data described in the SCS is properly represented in a CDA document.

In order to properly implement this specification, the reader should be familiar with the DIR SCS and the HL7 CDA documentation, and understand how to read this document.

For further information regarding NEHTA structured content specifications, see the links in Document Map.

2.1 Clinical Document Architecture Release 2

A CDA document is an XML document built following the rules described in the CDA specification, which conforms to the HL7 CDA Schema provided by HL7. The CDA document is based on the semantics provided by the HL7 V3 RIM, Data types and Vocabulary [HL7V3DT].

A CDA document has two main parts: the header and the body.

The CDA document header is consistent across all CDA documents, regardless of document type. The header identifies and classifies the document and provides information on authentication, the encounter, the patient, and the involved providers.

The body contains the clinical report. The body can be marked-up text (narrative, renderable text) or a combination of both marked-up text and structured data. The marked-up text can be transformed to XHTML and displayed to a human. The structured data allows machine processing of the information shown in the narrative section.

It is a requirement that all of the clinical information **SHALL** be marked up in CDA narratives. These narratives are CDA-defined hypertext, able to be rendered in web browsers with only a standard accompanying transformation. This transformation is produced and distributed by HL7.

It is a conformance requirement that the rendered narrative **SHALL** be able to stand alone as a source of authenticated information for consuming parties. Content from the CDA body **SHALL NOT** be omitted from the narrative.

Further information and guidance on the CDA narrative is available in Appendix A, CDA Narratives.

The following references are recommended to gain a better understanding of CDA:

- HL7 Clinical Document Architecture [HL7CDAR2]
- HL7 V3 RIM, Data types and Vocabulary [HL7V3DT]
- CDA Examples [RING2009]
- CDA Validation Tools: infoway_release_2_2X_18.zip [INFO2009]

2.2 Mapping Interpretation

The core of this implementation guide is a mapping from the DIR SCS to the CDA document representation.

The mappings may not be deterministic; in some cases the differences in approach between the logical model specified in the SCS and the CDA implementation guide makes it inappropriate to have a 1:1 mapping, or any simple mapping that can be represented in a transform. This is especially true for names and addresses, where the SCS requirements, based on Australian Standards such as AS 5017 2006, differ from the HL7 data types and vocabularies which are not based on these standards.

Many of the mappings use one of several common patterns for mapping between the SCS and the CDA document. These common mapping patterns are described in 8 Common Patterns.

An example of a mapping section of this implementation guide is illustrated below.

X.X ITEM NAME

Identification (normative)

Name ITEM NAME

Metadata type Metadata type e.g. Section, Data Group or Data Element

Relationships (normative)

Children

Data Type	Name	Occurrence
	ITEM NAME (This is a link to another section containing the mapping for this item. Item names in upper case indicate that the item is a section or data group. Item names in start case indicate that the item is a data element).	The number of instances of this child item that may occur.

Parent

Data Type	Name	Occurrences (child within parent)
	ITEM NAME (This is a link to another section containing the mapping for this item. Item names in upper case indicate that the item is a section or data group. Item names in start case indicate that the item is a data element).	The number of instances of the child item within the parent that may occur.

CDA R-MIM Representation

The text contains an explanation of the mapping (this text is non-normative).

The model is a constrained representation of the R-MIM (this diagram is non-normative). The colours used in the CDA model align with the usage in the R-MIM. In many cases the cardinalities shown in the model will be less constrained than those shown in the mapping table.

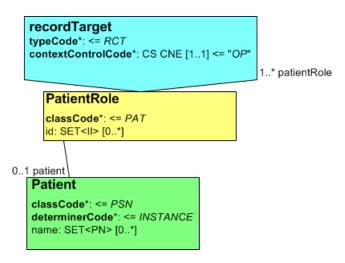


Figure 2.1. Example - Header Part

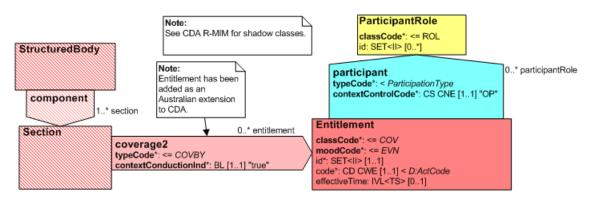


Figure 2.2. Example - Body Part

CDA Mapping (normative)

NEHTA SCS Data	Data Com-	Card	CDA Schema Data Element	Vocab	Comments			
Component	ponent							
	Definition							
CDA Element Type (Header, Body Level 2 etc.)			Context: Parent of elements below					
The path in the SCS. The definition of The cardinality of the			The schema element(s) in the CDA document that correspond(s) to the SCS data component.	The name	Helpful additional			
Each section in this document	the item from the SCS.	data element in the SCS.	The syntax for this is similar to XPath:	of the vocabu-	information about the mapping.			
corresponds to an SCS section or data group, and is scoped by		The cardinality of the data element in the SCS	{/name{[index]}}n{/ <pattern>}</pattern>	lary.				
that section or data group. The		maps to the cardinality of						
hierarchical path uses ">" as a separator for paths within the		the element in the CDA document.	Where:					
SCS data hierarchy.			• {} indicates optional					
If there is a name in round		Where the cardinality of the SCS data element is	{\text{n means a section that may repeat}}					
brackets after the path, this is		more constrained than	• <pattern> contains a link to a common pattern</pattern>					
the name of the reused data group for the SCS component.		the cardinality of the CDA element then the	[index] differentiates two similar mappings					
The data component in bold		SCS cardinality takes						
text (the last in the path) is the		precedence. That is, if an element is mandatory in	Examples:					
data component for this row.		the SCS and optional in	1. component/act/participation[inf_prov]/role/ <address></address>					
i.e. Parent Data Component >		CDA then it will also be- come mandatory in the	2. participant					
Child Data Component		CDA document.	participant/@typeCode="ORG"					
		If an item with a maxim- um cardinality > 1 maps	participant/associatedEntity					
		to an xml attribute, the attribute will contain mul-	participant/associatedEntity/@classCode="SDLOC"					
		tiple values separated by spaces. No such item will	participant/associatedEntity/code					
		have valid values that themselves contain spaces.	A sequence of names refers to the XML path in the CDA document. The path always starts from a defined context which is defined in the grey header row above each group of mapping rows. The last name is shown in bold to make the path easier to read. The last name may be a reference to an attribute or an element, as defined in the Australian CDA Schema. The cardinalities of the items map through from the SCS.					
			It is possible to specify an index after the name, such as 'participation[inf_prov]' in Example 1. The presence of the index means there are two or more mappings to the same participation class that differ only in the inner detail. The indexes show which of the multiple mappings is the parent of the inner detail. Note that each of the indexed participations may exist more than once (as specified by the SCS group cardinality). To determine the mapping for these kinds of elements, a document reader must look at the content inside the element.					
			It is possible for one SCS data component to map to more than one CDA schema element as in Example 2.					
			Any fixed attribute values are represented as a separate line of the mapping, such as those shown in Example 2.					
			The path may end with a pattern designator, such as <address>. This indicates that the mapping involves a number of sub-elements of the named element following the pattern, as shown in the name (which is a link to the appropriate pattern in this document).</address>					

How to interpret the following example mapping:

NEHTA SCS Data Component	Data Component Definition	Card	CDA Schema Data Element	Vocab	Comments
CDA Header Data Elements			Context: ClinicalDocument/		
Subject of Care	Person who receives healthcare services.	11	recordTarget/patientRole		
n/a	n/a	11	recordTarget/patientRole/id	UUID This is a technical identifier that is used for system purposes such as matching. If a suitable internal key is not available, a UUID MAY be used.	Required CDA element. If there are any entitlements for Subject of Care, this value SHALL be the same as: ClinicalDocument/ component/ structuredBody/ component[admin_obs]/ section/ entry/ act/ participant/ participant/ Role/ id where participantRole/ @classCode = "PAT".
Subject of Care > Participant > Person	An individual who is in the role of healthcare provider, who uses or is a potential user of a healthcare service, or is in some way related to, or a representative of, a subject of care (patient).	11	n/a		Not mapped directly, encompassed implicitly in recordTarget/patientRole/patient.
Subject of Care > Participant > Person > Person Name	The appellation by which an individual may be identified separately from any other within a social context.	1*	recordTarget/patientRole/patient/ <person name=""></person>		See common pattern: Person Name.

NEHTA SCS Data Component	Data Component Definition	Card	CDA Schema Data Element	Vocab	Comments
CDA Header Data Elements			Context: ClinicalDocument/component/structuredBody/component[admin_obs]/section/		
Subject of Care > Participant > Entitlement	The entitlement or right of a participant to act in a given capacity (as defined by Entitlement Type) within a healthcare context.	0*	ext:coverage2/@typeCode="COVBY"		See Australian CDA extension: Entitlement. All data elements within this section SHALL be deemed as CDA Header data elements for conformance assessment.
			ext:coverage2/ext:entitlement		
			ext:coverage2/ext:entitlement/@classCode="COV"		
			ext:coverage2/ext:entitlement/@moodCode="EVN"		
			ext:coverage2/ext:entitlement/ext:participant/@typeCode="BEN"		
			ext:coverage2/ext:entitlement/ext:participant/ext:participantRole/@classCode="PAT"		
			ext:coverage2/ext:entitlement/ext:participant/ext:participantRole/ext:id	UUID This is a technical identifier that is used for system purposes such as matching. If a suitable internal key is not available, a UUID MAY be used.	SHALL hold the same value as Clinic- alDocument/ re- cordTarget /patien- tRole/ id.
Subject of Care > Participant > Entitlement > Entitlement Number	A number or code issued for the purpose of identifying the entitlement or right of a participant to act in a given capacity (as defined by Entitlement Type) within a healthcare context.	11	ext:coverage2/ext:entitlement/ext:id		
Subject of Care > Participant > Entitlement > Entitlement Type	The description of the scope of an entitlement.	11	ext:coverage2/ext:entitlement/ext:code	NCTIS: Admin Codes - Entitlement Type	See <code> for available attributes.</code>
Subject of Care > Participant > Entitlement > Entitlement Validity Duration	The time interval for which an entitlement is valid.	01	ext:coverage2/ext:entitlement/ext:effectiveTime		

The Subject of Care (Patient) section is part of the context section of the SCS (as opposed to being part of the content section of the SCS). Although it is located in the context section of the SCS, it contains data components that map to the CDA body, as well as data components that map to the CDA header. The information specifying the location of the elements is in the shaded context header row located above each group of mapping rows. The context remains the same until a new context header row starts.

The first row of the mapping (after the context header row), 'Subject of Care', is a CDA Header element and has a context of 'ClinicalDocument' (the root element of a CDA document). Adding together the context and the mapping using '/' gives a full path of:

1) ClinicalDocument/recordTarget/patientRole

Due to the fact that 'Subject of Care' is part of the context section of the SCS (as opposed to a content element), information about it and its child elements can be located in the SCS document by finding the data component 'Subject of Care' in the table of contents under the context section, and navigating to the relevant page.

If the data component were part of the content section of the SCS, information about it could be located by finding the data component (or its parent) in the table of contents under the content section of the SCS.

- 2) The next row in the mapping (n/a) is a row that is not defined in the SCS but which is required by CDA. The CDA schema data element is recordTarget/patientRole/id. This is a technical identifier that is used for system purposes, such as matching the Entitlement details back to the Subject of Care (patient). This identifier SHALL be a UUID.
- 3) The next row in the mapping table (Subject of Care > Participant > Person) is defined in the SCS but is not mapped directly to the CDA because it is already encompassed implicitly by CDA in recordTarget/patientRole/patient.

Moving to the next row in the table (Subject of Care > Participant > Person > Person Name) and concatenating the context and the mapping, we get:

4) ClinicalDocument/recordTarget/patientRole/patient/<Person Name>

<PersonName> holds a link to the common pattern section where a new table lays out the mapping for the Person Name common pattern.

Moving down the table to the context row 'CDA Header Data Elements', any data components after this row (until the occurrence of a new context row) map to the CDA body. Because there is no equivalent concept in CDA, an Australian CDA extension has been added in order to represent Entitlement. This extension is indicated by the presence of the 'ext:' prefix. The Entitlement CDA elements SHALL be deemed CDA Header data elements for conformance assessment. For the data component 'Entitlement', adding together the context and the mapping using '/' gives the following paths for the CDA body level 3 data elements ([index] is dependent on context):

- 5) ClinicalDocument/component/structuredBody/component[index]/section/ext:coverage2/@typeCode="COVBY"
- 6) ClinicalDocument/component/structuredBody/component[index]/section/ext:coverage2/ext:entitlement
- 7) ClinicalDocument/component/structuredBody/component[index]/section/ext:coverage2/ext:entitlement/@classCode="COV"
- 8) ClinicalDocument/component/structuredBody/component[index]/section/ext:coverage2/ext:entitlement/@moodCode="EVN"

- 9) ClinicalDocument/component/structuredBody/component[index]/section/ext:coverage2/ext:entitlement/ext:participant/@typeCode="BEN"
- 10) ClinicalDocument/component/structuredBody/component[index]/section/ext:coverage2/ext:entitlement/ext:participant/ext:participantRole/@classCode="PAT"
- 11) ClinicalDocument/component/structuredBody/component[index]/section/ext:coverage2/ext:entitlement/ext:participant/ext:participantRole/ext:id

This id is also a technical identifier and SHALL hold the same value as the ClinicalDocument/recordTarget/patientRole/id mentioned in comment 1.

The order of the SCS data components is not always the same as the order of the CDA elements. In addition, the CDA elements need to be in the order specified in the Australian CDA Schema.

The id element is not specified in the SCS and SHOULD be filled with a UUID. This element may be used to reference an act from other places in the CDA document.

The next row in the table (Subject of Care > Participant > Entitlement > Entitlement Number) maps to the id element:

12) ClinicalDocument/component/structuredBody/component[index]/section/ext:coverage2/ext:entitlement/ext:id

The next row in the table (Subject of Care > Participant > Entitlement > Entitlement Type) maps to the code element:

13) ClinicalDocument/component/structuredBody/component[index]/section/ext:coverage2/ext:entitlement/ext:code

The next row in the table (Subject of Care > Participant > Entitlement > Entitlement Validity Duration) maps to the effectiveTime element:

14) ClinicalDocument/component/structuredBody/component[index]/section/ext:coverage2/ext:entitlement/ext:effectiveTime

See comments in the example below.

Example 2.1. Mapping Interpretation

```
<!-- 2 Corresponds to:
               '//recordTarget/patientRole/id'
          in the mapping -->
      <id root="04A103C4-7924-11DF-A383-FC69DFD72085"/>
      <telecom value="tel:0499999999" use="H"/>
      <!-- 3 -->
      <patient>
         <!-- 4 Corresponds to:
               '//recordTarget/patientRole/patient/<Person Name>'
            in the mapping -->
         <name use="L">
           <prefix>Ms</prefix>
            <given>Sally</given>
            <family>Grant</family>
         </name>
      </patient>
   </patientRole>
</recordTarget>
<!-- End Subject of Care - Header Part -->
<!-- Begin CDA Body -->
<component>
   <structuredBody>
      <!-- Begin section -->
      <component>
         <section>
            <!-- Begin Subject of Care Entitlement -->
            <!- 5 Corresponds to:
                  '//ext:coverage2'
              in the mapping. -->
            <ext:coverage2 typeCode="COVBY">
               <!-- 6, 7, 8 Corresponds to:
                     '//ext:coverage2/ext:entitlement',
                     '//ext:coverage2/ext:entitlement/@classCode="COV"',
                    '//ext:coverage2/ext:entitlement/@moodCode="EVN"'
                  in the mapping -->
               <ext:Entitlement classCode="COV" moodCode="EVN">
                  <!-- 12 Corresponds to:
                       '//ext:coverage2/ext:entitlement/ext:id'
                     in the mapping -->
                  <ext:id root="1.2.36.174030967.0.5" extension="1234567892"</pre>
                    assigningAuthorityName="Medicare Identifier"/>
                  <!-- 13 Corresponds to:
                     '//ext:coverage2/ext:entitlement/ext:code'
                  in the mapping -->
                  <ext:code code="1" codeSystem="1.2.36.1.2001.1001.101.104.16047" codeSystemName="NCTIS Entitlement Type Values" displayName="Medicare Benefits" />
                  <!-- 14 Corresponds to:
                        '//ext:coverage2/ext:entitlement/ext:effectiveTime'
                    in the mapping -->
                  <ext:effectiveTime>
                    <le><low value="200701010101+1000"/>
```

```
<high value="202701010101+1000"/>
                    </ext:effectiveTime>
                    <!-- 9 Corresponds to:
                         '//ext:coverage2/ext:entitlement/ext:participant/@typeCode="BEN"'
                       in the mapping -->
                    <ext:participant typeCode="BEN">
                       <!-- 10 Corresponds to:
                            '//ext:coverage2/ext:entitlement/ext:participant/ext:participantRole/@classCode="PAT"'
                          in the mapping -->
                       <ext:participantRole classCode="PAT">
                          <!-- 11 Corresponds to:
                                '//ext:coverage2/ext:entitlement/ext:participant/ext:participantRole/ext:id'
                             in the mapping -->
                          <!-- Same as recordTarget/patientRole/id -->
                          <ext:id root="04A103C4-7924-11DF-A383-FC69DFD72085"/>
                       </ext:participantRole>
                    </ext:participant>
                 </ext:Entitlement>
              </ext:coverage2>
              <!-- End Entitlement -->
           </section>
        </component>
        <!-- End section -->
     </structuredBody>
   </component>
   <!-- End CDA Body -->
</ClinicalDocument>
```

2.3 CDA Extensions

The SCS is based on Australian requirements, either as expressed in existing Australian Standards, or based on extensive consultation with major stakeholders. Not all of these requirements are supported by HL7 Clinical Document Architecture Release 2 (CDA).

CDA provides a mechanism for handling this. Implementation guides are allowed to define extensions, provided some key rules are followed:

- Extensions have a namespace other than the standard HL7v3 namespace.
- The extension cannot alter the intent of the standard CDA document. For example, an extension cannot be used to indicate that an observation does not apply where the CDA document requires it.
- HL7 encourages users to get their requirements formalised in a subsequent version of the standard so as to maximise the use of shared semantics.

Accordingly, a number of extensions to CDA have been defined in this implementation guide. To maintain consistency, the same development paradigm has been used as CDA, and all the extensions have been submitted to HL7 for inclusion into a future release of CDA (Release 3 currently under development).

Version 3.0 of these extensions are incorporated in the namespace http://ns.electronichealth.net.au/Ci/Cda/Extensions/3.0 as shown in the CDA example output throughout this document. Future versions of CDA extensions will be versioned as per the following example:

http://ns.electronichealth.net.au/Ci/Cda/Extensions/4.0

2.4 W3C XML Schema

This document refers to an accompanying CDA W3C XML Schema (referred to in this document as the Australian CDA Schema). This schema differs from the base HL7 CDA W3C XML Schema (referred to in this document as the HL7 CDA Schema) as mentioned below:

Australian CDA extensions have been added to the Australian CDA Schema.

CDA documents which include extensions will fail to validate against the HL7 CDA Schema – this is a known limitation.

A Diagnostic Imaging Report document that conforms to this specification **SHALL** validate against the Australian CDA Schema that accompanies this specification, and **SHALL** validate against the HL7 CDA Schema once the extensions have been removed. Note that merely passing schema validation does not ensure conformance. For more information, refer to Conformance.

2.5 Schematron

Many of the rules this document makes about CDA documents cannot be captured in the W3C XML Schema language (XSD) as XSD does not provide a mechanism to state that the value or presence of one attribute is dependent on the values or presence of other attributes (co-occurrence constraints).

Schematron is a rule-based validation language for making assertions about the presence or absence of patterns in XML trees. The rules defined by this document may be captured as Schematron rules. As of this release, the matching Schematron assertions have not yet been developed; NEHTA is considering the distribution of these rules in association with future releases of this implementation guide.

2.6 Implementation Strategies

There are many platform-specific implementation options for readers implementing a CDA document according to this guide. Examples of these implementation options include:

- Read or write CDA documents directly using a Document Object Model (DOM) or 3rd Generation Language (3GL) code (or both).
- Transform an existing XML format to and from a CDA document.
- Use a toolkit to generate a set of classes from HL7 CDA Schema or the Australian CDA Schema provided with this implementation guide, to read or write documents.
- Use existing libraries, possibly open source, that can read and write CDA documents.

The best approach for any given implementation is strongly dictated by existing architecture, technology and legacy constraints of the implementation project or existing system.

3 Diagnostic Imaging Report Data Hierarchy

The data hierarchy below provides a logical representation of the data structure of the DIR SCS data components.

The data hierarchy is a logical representation of the data components of a Diagnostic Imaging Report, and is not intended to represent how the data contents are represented in a CDA document.



Note

Items below whose icon is grey are technical identifiers whose purpose is to facilitate interoperability, sharing of data and secondary use. It is typically expected that such identifiers will be generated internally by systems and not displayed to users since they usually have no clinical significance.

	DIAGNO	GNOSTIC IMAGING REPORT								
CONTE	XT									
	8	SUBJEC	SUBJECT OF CARE							
	8	DOCUM	DOCUMENT AUTHOR							
	46 X 89 A	Docume	nt Instance	dentifier			11			
	46 XV 8 9 3 A	Docume	Document Type							
	8	REPOR	REPORTING RADIOLOGIST							
		ORDER	ORDER DETAILS							
		8	REQUES	REQUESTER						
		46 XY 89 A	Requeste	uester Order Identifier (Order Identifier)						
		46 XY 89 A	Accession Number (Order Identifier)							
CONTE	CONTENT									
	DIAGNOSTIC IMAGING									
			IMAGINO	G EXAMIN	IATION RE	SULT	1*			
			001011001	Examina	xamination Result Name (Imaging Examination Result Name)					
			001011001	Modality	Modality (Imaging Modality)					
				Anatomi	Anatomical Site (ANATOMICAL LOCATION)					
					SPECIFI	C LOCATION	01			
					001011001	Name of Location (Anatomical Location Name)	11			

 <u>, </u>								
			001011001	Side	01			
		T	Descripti	on (Anatomical Location Description)	01			
	001011001	Anatomi	tomical Region					
	001011001	Overall F	Result Stat	us (Imaging Examination Result Status)	11			
		Examina	ition Detail	s (EXAMINATION REQUEST DETAILS)	11			
		•	IMAGE [DETAILS	11			
			7 th	Image DateTime	11			
	T	Examina	ition Proce	dure	11			
	7 th	Observa	tion DateT	me	11			
	46 XV 895A	Imaging	Examination	on Result Instance Identifier	11			
		Related	Images (R	ELATED INFORMATION)	01			
		001011001	Link Natu	ıre	11			
		C D	Image Lo	ocation (Target)	11			
	46 XV 893A	Detailed	Clinical Mo	odel Identifier	11			
46 X V 8 9 F A	Diagnost	tic Imaging	g Section Ir	stance Identifier (Diagnostic Imaging Instance Identifier)	11			
	RELATE	D DOCUM	MENT		11			
	001011001	Link Nati	ure		11			
	001011001	Link Role	е		11			
	001011001	Examina	ition Resul	Representation (Document Target)	11			
	•	DOCUM	ENT DETA	IILS	11			
		001011001	Docume	nt Type	11			
		T	Report D	escription (Document Title)	11			
		2 0	Report D	ateTime (Effective Period)	11			
		001011001	Report S	tatus (Document Status)	11			
46 XV 89 A	Section ⁻	Туре			11			

4 Administrative Observations

The DIR SCS contains a number of data elements that are logically part of the SCS context, but for which there are no equivalent data elements in the CDA header. These data elements are considered to be "Administrative Observations" about the encounter, the patient or some other participant. Administrative Observations is a CDA section that is created to hold these data components in preference to creating extensions for them.

Figure 4.1 Administrative Observations shows a subset of the CDA R-MIM containing those classes being referred to in the CDA Mapping. This data component maps to CDA Body elements.

The Administrative Observations section is composed of a Section class related to its context ClinicalDocument.structuredBody through a component relationship.

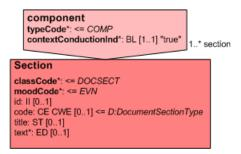


Figure 4.1. Administrative Observations

At most one instance of Administrative Observation section **SHOULD** be present in a CDA document. The cardinality of this section comes from its linking context data elements (e.g. CDA context data element(s) mapped to Administrative Observation Section). If any of the linking context data elements are mandatory, then this section **SHALL** be marked as a mandatory section.

This section **SHALL NOT** be populated if there are no entries or text to go in it.

This section **SHALL** contain a code if provided.

All data elements (with the exception of narrative text) within this section SHALL be deemed as CDA Header data elements for conformance assessment.

The <text> data element is OPTIONAL and SHALL be treated as a Level 2 CDA data element.

NEHTA SCS Data Component	Data Component Definition	Card	CDA Schema Data Element	Vocab	Comments
CDA Body Level 2 Data Elements			Context: ClinicalDocument/component/structuredBody/		
n/a	n/a	Cardinality comes from linking context data elements	component/section[admin_obs]		
		01	component/section[admin_obs]/id	UUID This is a technical identifier that is used for system purposes such as matching. If a suitable internal key is not available, a UUID MAY be used.	See <id>for available attributes.</id>
		11	component/section[admin_obs]/code		
			component/section[admin_obs]/code/@code="102.16080"		
			component/section[admin_obs]/code/@codeSystem="1.2.36.1.2001.1001.101"		
			component/section[admin_obs]/code/@codeSystemName="NCTIS Data Components"		
			component/section[admin_obs]/code/@displayName="Administrative Observations"		
			component/section[admin_obs]/title="Administrative Observations"		
		01	component/section[admin_obs]/text		See Appendix A, CDA Narratives.

Example 4.1. Administrative Observations XML Fragment

```
<!-- This example is provided for illustrative purposes only. It has had no clinical validation.
While every effort has been taken to ensure that the examples are consistent with the message specification,
where there are conflicts with the written message specification or schema, the specification or schema
shall be considered to take precedence -->
<ClinicalDocument
xmlns="urn:h17-org:v3"
xmlns:ext="http://ns.electronichealth.net.au/Ci/Cda/Extensions/3.0"
  <!-- Begin CDA Header -->
   <!-- End CDA Header -->
   <!-- Begin CDA Body -->
   <component>
      <structuredBody>
         <!-- Begin Administrative Observations section -->
         <component typeCode="COMP"><!-- [admin_obs] -->
            <section classCode="DOCSECT" moodCode="EVN">
               <id root="88CDBCA4-EFD1-11DF-8DE4-E4CDDFD72085"/>
               <code code="102.16080"</pre>
                 codeSystem="1.2.36.1.2001.1001.101"
                 codeSystemName="NCTIS Data Components"
                 displayName="Administrative Observations"/>
               <title>Administrative Observations</title>
               <!-- Narrative text for Administrative Observations -->
               <text/>
           </section>
         </component><!-- [admin_obs] -->
         <!-- End Administrative Observations section -->
      </structuredBody>
   </component>
   <!-- End CDA Body -->
</ClinicalDocument>
```

5 CDA Header

This chapter contains CDA-specific header elements (both **REQUIRED** and **OPTIONAL**) that are not specified in the DIR SCS specification. The CDA Schema data element describes each element.

All the definitions in this chapter are sourced from "HL7 Clinical Document Architecture, Release 2" [HL7CDAR2].

5.1 Clinical Document

Identification

Name ClinicalDocument

Definition The ClinicalDocument class is the entry point into the CDA R-MIM, and corresponds to the <ClinicalDocument> XML element that is the root element of a CDA

document.

Relationships

Children

Name	Occurrence
LegalAuthenticator	01
Custodian	11

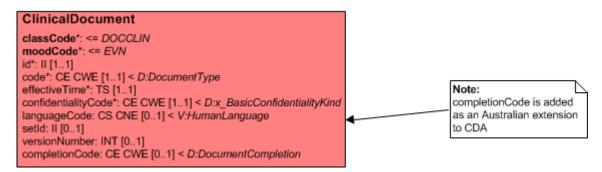


Figure 5.1. ClinicalDocument

CDA Schema Data Element	Definition	Card	Vocab	Comments		
Context: /						
ClinicalDocument	The ClinicalDocument class is the entry point into the CDA R-MIM, and corresponds to the <clinicaldocument> XML element that is the root element of a CDA document.</clinicaldocument>					
ClinicalDocument/typeId	A technology-neutral explicit reference to the CDA Release 2	11				
ClinicalDocument/typeId/@extension="POCD_HD000040"	specification.	11		The unique identifier for the CDA Release 2 Hierarchical Description.		
ClinicalDocument/typeId/@root="2.16.840.1.113883.1.3"		11		The OID for HL7 Registered models.		
ClinicalDocument/templateId		1*		One or more template identifiers that indicate constraints on the CDA document that this document conforms to. One of the identifiers must be the templateld that identifies this specification (see immediately below). Additional template identifiers may be required by other specifications, such as the CDA Rendering Specification. Systems are not required to recognise any other template identifiers than the one below in order to understand the document as a [type] but these identifiers may influence how the document must be handled.		
ClinicalDocument/templateId/@root=" 1.2.36.1.2001.1001.100.1002.222"		11		The healthcare context-specific name of the published Diagnostic Imaging Report CDA Implementation Guide.		
ClinicalDocument/templateId/@extension="1.0"		11		The identifier of the version that was used to create the document instance.		
ClinicalDocument/id	Represents the unique instance identifier of a clinical document.	11		See common pattern: id.		
ClinicalDocument/code	The code specifying the particular kind of document (e.g. History	11		See common pattern: code.		
ClinicalDocument/code/@code="100.16957"	and Physical, Discharge Summary, Progress Note).			An account of one or more diagnostic ima- ging examinations with associated results		
ClinicalDocument/code/@codeSystem="1.2.36.1.2001.1001.101"				or findings.		
ClinicalDocument/code/@codeSystemName="NCTIS Data Components"]					
ClinicalDocument/code/@displayName="Diagnostic Imaging Report"						
ClinicalDocument/effectiveTime	Signifies the document creation time, when the document first came into being. Where the CDA document is a transform from an original document in some other format, the ClinicalDocument.effectiveTime is the time the original document is created.	11	The value of ClinicalDocument/effectiveTime SHALL include both a time and a date.	See common pattern: time.		

CDA Schema Data Element	Definition	Card	Vocab	Comments
ClinicalDocument/confidentialityCode/@nullFlavor="NA"	Codes that identify how sensitive a piece of information is and/or that indicate how the information may be made available or disclosed.	11		
ClinicalDocument/languageCode		01	[RFC3066] – Tags for the Identification of Languages	<pre><language code=""> - <dialect> The <language code=""> SHALL be "en". The <dialect> SHOULD be "AU".</dialect></language></dialect></language></pre>
ClinicalDocument/setId	Represents an identifier that is common across all document revisions.	11	UUID This is a technical identifier that is used for system purposes such as matching. If a suitable internal key is not available, a UUID MAY be used.	
ClinicalDocument/versionNumber/@value	An integer value used to version successive replacement documents.	11		
ClinicalDocument/ext:completionCode	The lifecycle status of a document.	11	NCTIS: Admin Codes - Document Status	See Australian CDA extension: ClinicalDocument.completionCode.

Example 5.1. ClinicalDocument Body XML Fragment

```
<!-- This example is provided for illustrative purposes only. It has had no clinical validation.
While every effort has been taken to ensure that the examples are consistent with the message specification,
where there are conflicts with the written message specification or schema, the specification or schema shall be considered to take precedence -->
<ClinicalDocument xmlns="urn:hl7-org:v3"
     xmlns:ext="http://ns.electronichealth.net.au/Ci/Cda/Extensions/3.0"
     xmlns:xs="http://www.w3.org/2001/XMLSchema"
     xmlns:xsi="http://www.w3.org/2001/XMLSchema-instance">
 <typeId extension="POCD_HD000040" root="2.16.840.1.113883.1.3"/>
<templateId root="1.2.36.1.2001.1001.100.1002.222" extension="1.0"/>
<id root="2.9999.153724959637100541810547420309638164377"/>
<code code="100.16957" codeSystem="1.2.36.1.2001.1001.101" codeSystemName="NCTIS Data Components" displayName="Diagnostic Imaging Report"/>
<effectiveTime value="201309071639+1000"/>
<confidentialityCode nullFlavor="NA"/>
<languageCode code="en-AU"/>
<setId root="fc7fecc0-8255-11e3-baa7-0800200c9a76"/>
<versionNumber value="1"/>
<ext:completionCode code="F" codeSystem="1.2.36.1.2001.1001.101.104.20104" codeSystemName="NCTIS Document Status Values" displayName="Final"/>
<!-- Begin CDA Header -->
<!-- End CDA Header -->
<!-- Begin CDA Body -->
<!-- End CDA Body -->
</ClinicalDocument>
```

5.1.1 LegalAuthenticator

Identification

Name LegalAuthenticator

Definition Represents a participant who has legally authenticated the document.

Relationships

Parent

Name	Occurrences (child within parent)
ClinicalDocument	01

Figure 5.2 LegalAuthenticator shows a subset of the CDA R-MIM containing those classes being referred to in the CDA Mapping. This data component maps to CDA Header elements.

The LegalAuthenticator maps to the CDA Header element legalAuthenticator. The legalAuthenticator participation class represents who has legally authenticated the document. The role is AssignedEntity and is represented by the Person and/or Organization entities.

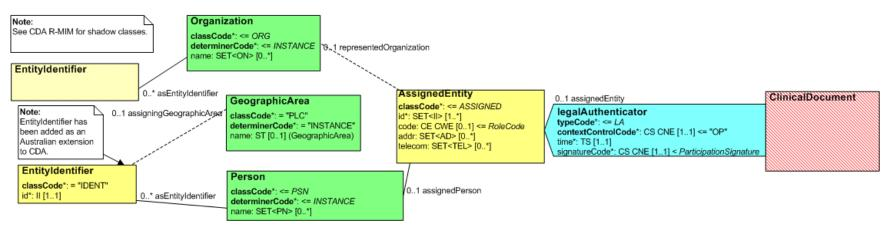


Figure 5.2. LegalAuthenticator



Note

NS = In the absence of national standard code sets, the code sets used **SHALL** be registered code sets, i.e. registered through the <u>HL7 code set registration</u> procedure¹ with an appropriate object identifier (OID), and **SHALL** be publicly available.

When national standard code sets become available, they **SHALL** be used and the non-standard code sets **SHALL** be deprecated.

CDA Schema Data Element	Definition	Card	Vocab	Comments
Context: ClinicalDocument/	<u> </u>			
legalAuthenticator	Represents a participant who has legally authenticated the document.	01		
legalAuthenticator/time/@value	Indicates the time of authentication.	11		
legalAuthenticator/signatureCode/@code="S"	Indicates that the signature has been affixed and is on file.	11		
legalAuthenticator/assignedEntity	A legalAuthenticator is a person in the role of an assigned entity (AssignedEntity class). An assigned entity is a person assigned to the role by the scoping organization. The entity playing the role is a person (Person class). The entity scoping the role is an organization (Organization class).	11		
legalAuthenticator/assignedEntity/code	The specific kind of role.	01	NS	See <code> for available attributes.</code>
legalAuthenticator/assignedEntity/id	A unique identifier for the player entity in this role.	11	UUID This is a technical identifier that is used for system purposes such as matching. If a suitable internal key is not available, a UUID MAY be used.	See <id> for available attributes.</id>
legalAuthenticator/assignedEntity/assignedPerson	The entity playing the role (assignedEntity) is a person.	01		
legalAuthenticator/assignedEntity/assignedPerson/ <entity identifier=""></entity>	The entity identifier of the person.	0*		See common pattern: Entity Identifier.
legalAuthenticator/assignedEntity/ <address></address>	A postal address for the entity (assignedPerson) while in the role (assignedEntity).	0*		See common pattern: Address.
legalAuthenticator/assignedEntity/ <electronic communication="" detail=""></electronic>	A telecommunication address for the entity (assignedPerson) while in the role (assignedEntity).	0*		See common pattern: Electronic Communication Detail.
legalAuthenticator/assignedEntity/assignedPerson/ <person name=""></person>	A non-unique textual identifier or moniker for the entity (assignedPerson).	0*		See common pattern: Person Name.

¹ http://www.hl7.org/oid/index.cfm?ref=footer

38

CDA Schema Data Element	Definition	Card	Vocab	Comments
legalAuthenticator/assignedEntity/representedOrganization	The entity scoping the role (assignedEntity).	01		
legalAuthenticator/assignedEntity/representedOrganization/ <entity identifier=""></entity>	A unique identifier for the scoping entity (represented organization) in this role (assignedEntity).	0*		See common pattern: Entity Identifier.
legalAuthenticator/assignedEntity/representedOrganization/name	A non-unique textual identifier or moniker for the entity (represente-dOrganization).	0*		

40

Example 5.2. LegalAuthenticator XML Fragment

```
<!-- This example is provided for illustrative purposes only. It has had no clinical validation.
While every effort has been taken to ensure that the examples are consistent with the message specification,
where there are conflicts with the written message specification or schema, the specification or schema shall be considered to take precedence -->
<ClinicalDocument xmlns="urn:hl7-org:v3"</pre>
xmlns:ext="http://ns.electronichealth.net.au/Ci/Cda/Extensions/3.0"
 <!-- Begin CDA Header -->
 <!-- Begin legalAuthenticator -->
 <legalAuthenticator>
 <time value="201001061149+1100"/>
  <signatureCode code="S"/>
  <assignedEntity>
  <id root="123F9366-78EC-11DF-861B-EE24DFD72085"/>
  <code code="253111" codeSystem="2.16.840.1.113883.13.62"</pre>
   codeSystemName="1220.0 - ANZSCO - Australian and New Zealand Standard Classification of Occupations, First Edition, Revision 1"
   displayName="General Medical Practitioner"/>
  <!-- Address -->
   <addr use="WP">
   <streetAddressLine>1 Clinician Street</streetAddressLine>
   <city>Nehtaville</city>
   <state>OLD</state>
   <postalCode>5555</postalCode>
   <additionalLocator>32568931</additionalLocator>
   </addr>
  <!-- Electronic Communication Detail -->
  <telecom use="WP" value="tel:0712341234"/>
   <assignedPerson>
   <!-- Person Name -->
     <prefix>Dr.</prefix>
     <given>General</given>
    <family>Doctor</family>
    </name>
   <!-- Entity Identifier -->
   <ext:asEntityIdentifier classCode="IDENT">
    <ext:id assigningAuthorityName="HPI-I" root="1.2.36.1.2001.1003.0.8003611566682112"/>
     <ext:assigningGeographicArea classCode="PLC">
     <ext:name>National Identifier</ext:name>
     </ext:assigningGeographicArea>
    </ext:asEntityIdentifier>
   </assignedPerson>
   <representedOrganization>
   <!-- Organisation Name -->
   <name>Good Health Clinic
   <!-- Entity Identifier -->
   <ext:asEntityIdentifier classCode="IDENT">
    <ext:id assigningAuthorityName="HPI-0" root="1.2.36.1.2001.1003.0.8003621566684455"/>
```

```
<ext:assigningGeographicArea classCode="PLC">
     <ext:name>National Identifier</ext:name>
    </ext:assigningGeographicArea>
   </ext:asEntityIdentifier>
   </representedOrganization>
 </assignedEntity>
 </legalAuthenticator>
<!-- End legalAuthenticator -->
<!-- End CDA Header -->
<!-- Begin CDA Body -->
 <component>
 <structuredBody>
 </structuredBody>
</component>
<!-- End CDA Body -->
</ClinicalDocument>
```

5.1.2 Custodian

Identification

Custodian Name

Definition The organization that is in charge of maintaining the document. The custodian is the steward that is entrusted with the care of the document. Every CDA document

has exactly one custodian.

Relationships

Parent

Name	Occurrences (child within parent)		
ClinicalDocument	11		

Figure 5.3 Custodian shows a subset of the CDA R-MIM containing those classes being referred to in the CDA Mapping. This data component maps to CDA Header elements.

The Custodian maps to the CDA Header element custodian. The custodian participation class represents the organisation that is in charge of maintaining the document. The role is AssignedCustodian and is represented by the CustodianOrganization entity.

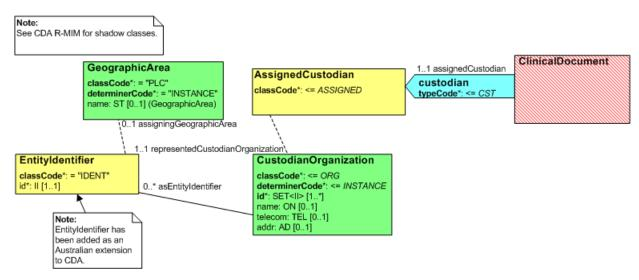


Figure 5.3. Custodian

CDA Schema Data Element	Definition	Card	Vocab	Comments		
Context: ClinicalDocument/						
custodian	Represents the organization that is in charge of maintaining the document. The custodian is the steward that is entrusted with the care of the document. Every CDA document has exactly one custodian.	11				
custodian/assignedCustodian	A custodian is a scoping organization in the role of an assigned custodian.	11				
custodian/assignedCustodian/representedCustodianOrganization	The steward organization (CustodianOrganization class) is an entity scoping the role of AssignedCustodian.	11				
custodian/assignedCustodian/representedCustodianOrganization/id	A unique identifier for the scoping entity (representedCustodianOrganization) in this role.	1*	This is a technical identifier that is used for system purposes such as matching. If a suitable internal key is not available, a UUID MAY be used.	See <id> for available attributes.</id>		
custodian/assignedCustodian/representedCustodianOrganization/ <entity identifier=""></entity>	The entity identifier of the custodian organization.	0*		See common pattern: Entity Identifier.		
custodian/assignedCustodian/representedCustodianOrganization/name	The name of the steward organization.	01				
custodian/assignedCustodian/representedCustodianOrganization/ <electronic communication="" detail=""></electronic>	The telecom of the steward organization.	01		See common pattern: Electronic Communication Detail.		
custodian/assignedCustodian/representedCustodianOrganization/ <address></address>	The address of the steward organization	01		See common pattern: Address.		

Example 5.3. Custodian Body XML Fragment

<!-- This example is provided for illustrative purposes only. It has had no clinical validation. While every effort has been taken to ensure that the examples are consistent with the message specification, where there are conflicts with the written message specification or schema, the specification or schema shall be considered to take precedence --> <ClinicalDocument xmlns="urn:hl7-org:v3" xmlns:ext="http://ns.electronichealth.net.au/Ci/Cda/Extensions/3.0" <!-- Begin CDA Header --> <!-- Begin Custodian --> <custodian> <assignedCustodian> <representedCustodianOrganization> <!-- ID is used for system purposes such as matching --> <id root="c9c04faf-d7a8-4802-8c69-980b0ce4d798"/> <name>Custodian</name> <!-- Electronic Communication Detail --> <telecom use="WP" value="tel:0712341234"/> <!-- Address --> <addr use="WP"> <streetAddressLine>99 Clinician Street</streetAddressLine> <city>Nehtaville</city> <state>OLD</state> <postalCode>5555</postalCode> <additionalLocator>32568931</additionalLocator> </addr> <!-- Entity Identifier --> <ext:asEntityIdentifier classCode="IDENT"> <ext:id assigningAuthorityName="PAI-O" root="1.2.36.1.2001.1007.1.8003640001000036"/> <ext:assigningGeographicArea classCode="PLC"> <ext:name>National Identifier</ext:name> </ext:assigningGeographicArea> </ext:asEntityIdentifier> </representedCustodianOrganization> </assignedCustodian> </custodian> <!-- End Custodian --> <!-- End CDA Header --> <!-- Begin CDA Body --> <component> <structuredBody> </structuredBody> </component> <!-- End CDA Body -->

</ClinicalDocument>

6 Context Data Specification - CDA Mapping

6.1 DIAGNOSTIC IMAGING REPORT

Identification

Name DIAGNOSTIC IMAGING REPORT

Metadata Type Structured Document

Identifier SD-16957

Relationships

Children

Data Type	Name	Occurrence
8	SUBJECT OF CARE	11
&	DOCUMENT AUTHOR	11
	ORDER DETAILS	11
&	REQUESTER	11

CDA R-MIM Representation

Figure 6.1 CDA Header Model for Diagnostic Imaging Report Context shows a subset of the CDA R-MIM containing those classes being referred to in the CDA Mapping. This data component maps to CDA Header elements.

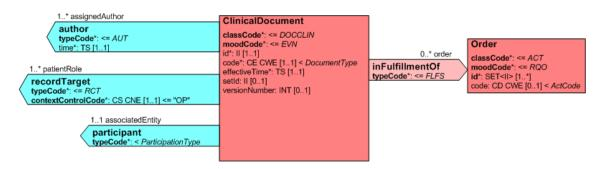


Figure 6.1. CDA Header Model for Diagnostic Imaging Report Context

NEHTA SCS Data Component	Data Component Definition	Card	CDA Schema Data Element	Vocab	Comments
CDA Header Data Elements					
Diagnostic Imaging Report	An account of one or more diagnostic imaging examinations with associated results or findings.	11	ClinicalDocument		
Diagnostic Imaging Report > SUBJECT OF CARE	Person who receives healthcare services.	11	See: SUBJECT OF CARE		
Diagnostic Imaging Report > DOCUMENT AUTHOR	Composer of the document.	11	See: DOCUMENT AUTHOR		
Diagnostic Imaging Report > Document Instance Identifier	A globally unique identifier for each instance of a Diagnostic Imaging Report document.	11	ClinicalDocument/id		See <id> for available attributes.</id>
Diagnostic Imaging Report > Document Type	Type of document.	11	ClinicalDocument/code		See <code> for available attributes.</code>
			ClinicalDocument/code/@code="100.16957"		
			ClinicalDocument/code/@codeSystem="1.2.36.1.2001.1001.101"		
			ClinicalDocument/code/@codeSystemName="NCTIS Data Components"		
			ClinicalDocument/code/@displayName="Diagnostic Imaging Report"		
Diagnostic Imaging Report > REPORTING RADIOLOGIST	Radiologist responsible for the report.	11	See: REPORTING RADIOLOGIST		This logical data component could not be mapped to CDA Header elements and is instead mapped as a child of DIAGNOST-IC IMAGING.
Diagnostic Imaging Report > ORDER DE- TAILS	Details of order that caused the creation of the document.	11	See: ORDER DETAILS		
Diagnostic Imaging Report > REQUESTER	Party that asks for or orders the provision of service.	11	See: REQUESTER		This logical data component could not be mapped as a child of ORDER DETAILS and is instead mapped as ClinicalDocument/participant.

For CDA Header mappings and model which are not explicitly included in the SCS, see ClinicalDocument.

Example 6.1. Diagnostic Imaging Report Context XML Fragment

```
<!-- This example is provided for illustrative purposes only. It has had no clinical validation.
While every effort has been taken to ensure that the examples are consistent with the message specification,
where there are conflicts with the written message specification or schema, the specification or schema shall be considered to take precedence -->
<ClinicalDocument xmlns:xsi="http://www.w3.org/2001/XMLSchema-instance"</pre>
xmlns="urn:hl7-org:v3"
 xmlns:xs="http://www.w3.org/2001/XMLSchema"
  xmlns:ext="http://ns.electronichealth.net.au/Ci/Cda/Extensions/3.0">
  <!-- Document Instance Identifier -->
 <id root="8f281000-498d-11e2-bcfd-0800200c9a66" />
 <!-- Document Type -->
 <code code="100.16957" codeSystem="1.2.36.1.2001.1001.101" codeSystemName="NCTIS Data Components" displayName="Diagnostic Imaging Report"/>
 <!-- Begin CDA Header -->
 <!-- Begin SUBJECT OF CARE -->
 <recordTarget>
 </recordTarget>
 <!-- End SUBJECT OF CARE -->
 <!-- Begin DOCUMENT AUTHOR -->
 <author>
 </author>
 <!-- End DOCUMENT AUTHOR -->
 <!-- Begin Order Details -->
 <inFulfillmentOf>
 </inFulfillmentOf>
 <!-- End Order Details -->
 <!-- Begin REQUESTER -->
 <participant typeCode="REF">
 </participant>
<!-- End REQUESTER -->
 <!-- End CDA Header -->
 <!-- Begin CDA Body -->
 <component>
        <!-- Begin DIAGNOSTIC IMAGING -->
        <component>
            <section>
                <!-- Begin REPORTING RADIOLOGIST -->
                <author>
                </author>
                <!-- End REPORTING RADIOLOGIST -->
            </section>
        </component>
        <!-- End DIAGNOSTIC IMAGING -->
```

...
</component>
<!-- End CDA Body -->
</ClinicalDocument>

6.1.1 SUBJECT OF CARE

Identification

Name SUBJECT OF CARE

Metadata Type Data Group Identifier DG-10296

Relationships

Parent

Data Type	Name	Occurrences (child within parent)
	DIAGNOSTIC IMAGING REPORT	11

Figure 6.2 SUBJECT OF CARE - Header Data Elements and Figure 6.3 SUBJECT OF CARE - Body Data Elements show a subset of the CDA R-MIM containing those classes being referred to in the CDA Mapping. This data component maps to both CDA Header and CDA Body elements.

The SUBJECT OF CARE data group maps mostly to CDA Header elements. The recordTarget participation class represents the medical record to which this document belongs. The recordTarget is associated with the Patient class by the PatientRole class. In order to represent the Date of Death of the Subject of Care, Patient.deceasedTime has been added as an Australian CDA extension.

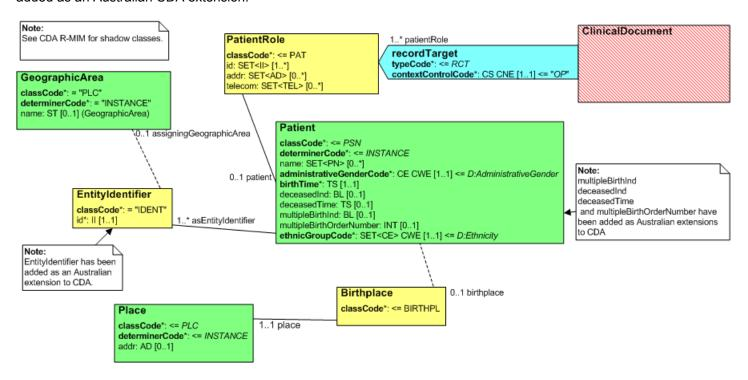


Figure 6.2. SUBJECT OF CARE - Header Data Elements



Note

Several data elements contained in the SUBJECT OF CARE data group could not be mapped to CDA Header elements. These data elements have been mapped to Observations in the Administrative Observations section (see 4 Administrative Observations).

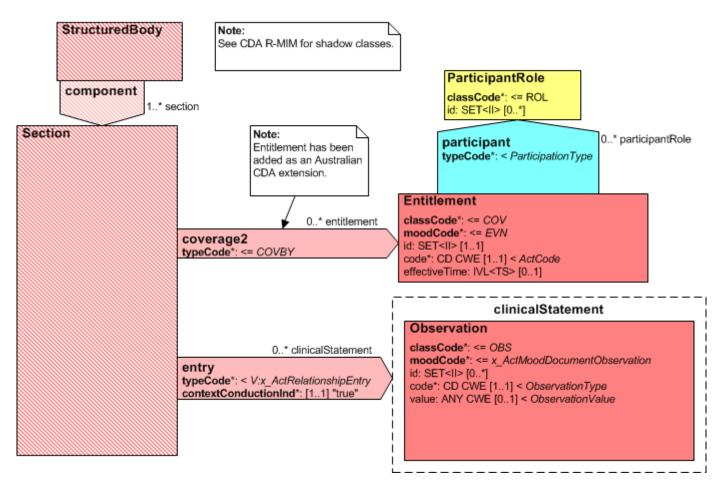


Figure 6.3. SUBJECT OF CARE - Body Data Elements

NEHTA SCS Data Component	Data Component Definition	Card	CDA Schema Data Element	Vocab	Comments
CDA Header Data Elements			Context: ClinicalDocument/		
SUBJECT OF CARE	Person who receives healthcare services.	11	recordTarget/patientRole		
n/a	n/a	11	recordTarget/patientRole/id	UUID This is a technical identifier that is used for system purposes such as matching. If a suitable internal key is not available, a UUID MAY be used.	Required CDA element.
SUBJECT OF CARE > Participation Type	The categorisation of the nature of the participant's involvement in the healthcare event described by this participation.	11	n/a	Participation Type SHALL have an im- plementation-specific value equivalent to "Subject of Care".	Not mapped directly, encompassed impli- citly in recordTarget/ typeCode = "RCT" (optional, fixed value).
SUBJECT OF CARE > Role	The involvement or role of the participant in the related action from a healthcare perspective rather than the specific participation perspective.	11	n/a	Role SHALL have an implementation-specific value equivalent to "Patient".	Not mapped directly, encompassed impli- citly in recordTarget/ patientRole/ classCode = "PAT".
SUBJECT OF CARE > Participant	Details pertinent to the identification of an individual or organisation or device that has participated in a healthcare event/encounter/clinical interaction.	11	recordTarget/patientRole/patient		
SUBJECT OF CARE > Participant > Entity Identifier	A number or code issued for the purpose of identifying a participant within a healthcare context.	1*	recordTarget/patientRole/patient/ <entity identifier=""></entity>	The value of one Entity Identifier SHALL be an Australian IHI.	See common pattern: Entity Identifier. The Subject of Care's Medicare card number is recorded in Entitlement, not Entity Identifier.
SUBJECT OF CARE > Participant > Address	The description of a location where an entity is located or can be otherwise reached or found and a description of the purpose for which that address is primarily used by that entity.	1*	recordTarget/patientRole/ <address></address>		See common pattern: Address.
SUBJECT OF CARE > Participant > Electronic Communication Detail	The electronic communication details of entities.	0*	recordTarget/patientRole/ <electronic communication="" detail=""></electronic>		See common pattern: Electronic Communication Detail.

NEHTA SCS Data Component	Data Component Definition	Card	CDA Schema Data Element	Vocab	Comments
SUBJECT OF CARE > Participant > Person or Organisation or Device	Represents a choice to be made at run-time between PERSON, ORGANISATION or DEVICE.	11	n/a	PERSON OR OR- GANISATION OR DEVICE SHALL be instantiated as a PERSON.	This logical NEHTA data component has no mapping to CDA.
					The cardinality of this component propagates to its children.
SUBJECT OF CARE > Participant > Person or Organisation or Device > Person	An individual who is in the role of healthcare provider, who uses or is a potential user of a healthcare service, or is in some way related to, or a representative of, a subject of care (patient).	11	n/a		Not mapped directly, encompassed implicitly in recordTarget/patientRole/ patient.
SUBJECT OF CARE > Participant > Person or Organisation or Device > Person > Person Name	The appellation by which an individual may be identified separately from any other within a social context.	1*	recordTarget/patientRole/patient/ <person name=""></person>		See common pat- tern: Person Name.
SUBJECT OF CARE > Participant > Person or Organisation or Device > Person > Demographic Data	Additional characteristics of a person that may be useful for identification or other clinical purposes.	11	n/a		This logical NEHTA data component has no mapping to CDA.
					The cardinality of this component propagates to its children.
SUBJECT OF CARE > Participant > Person or Organisation or Device > Person > Demographic Data > Sex	The biological distinction between male and female. Where there is inconsistency between anatomical and chromosomal characteristics, sex is based on anatomical characteristics.	11	recordTarget/patientRole/patient/administrativeGenderCode	AS 5017-2006 Health Care Client Identifier Sex	
SUBJECT OF CARE > Participant > Person or Organisation or Device > Person > Demographic Data > Date of	Details of the accuracy, origin and value of a person's date of birth.	11	n/a		This logical NEHTA data component has no mapping to CDA.
Birth Detail					The cardinality of this component propagates to its children.
SUBJECT OF CARE > Participant > Person or Organisation or Device > Person > Demographic Data > Date of Birth Detail > Date of Birth	The date of birth of the person.	11	recordTarget/patientRole/patient/birthTime		See <time> for available attributes.</time>

NEHTA SCS Data Component	Data Component Definition	Card	CDA Schema Data Element	Vocab	Comments
CDA Body Level 3 Data Elements			Context: ClinicalDocument/component/structuredBody/component[admin_obs]/section/ (See 4 Adminis	trative Observations)	
SUBJECT OF CARE > Participant >	Indicates whether or not a person's date of birth has	01	entry[calc_age]		
Person or Organisation or Device > Person > Demographic Data > Date of	been derived from the value in the Age data element.		entry[calc_age]/observation		
Birth Detail > Date of Birth is Calculated From Age			entry[calc_age]/observation/@classCode="OBS"		
lated From Age			entry[calc_age]/observation/@moodCode="EVN"		
			entry[calc_age]/observation/code		
			entry[calc_age]/observation/code/@code="103.16233"		
			entry[calc_age]/observation/code/@codeSystem="1.2.36.1.2001.1001.101"		
			entry[calc_age]/observation/code/@codeSystemName="NCTIS Data Components"		
			entry[calc_age]/observation/code/@displayName="Date of Birth is Calculated From Age"		
		entry[calc_age]/observation/id	UUID This is a technical identifier that is used for system purposes such as matching. If a suitable internal key is not available, a UUID MAY be used.	See <id>for available attributes.</id>	
		entry[calc_age]/observation/value:BL		If the date of birth has been calculated from age this is true, otherwise it is false.	

NEHTA SCS Data Component	Data Component Definition	Card	CDA Schema Data Element	Vocab	Comments
SUBJECT OF CARE > Participant > Person or Organisation or Device >	The level of certainty or estimation of a person's date of birth.	01	entry[dob_acc]		
Person > Demographic Data > Date of	of birth.		entry[dob_acc]/observation		
Birth Detail > Date of Birth Accuracy Indicator			entry[dob_acc]/observation/@classCode="OBS"		
maicator			entry[dob_acc]/observation/@moodCode="EVN"		
			entry[dob_acc]/observation/code		
			entry[dob_acc]/observation/code/@code="102.16234"		
			entry[dob_acc]/observation/code/@codeSystem="1.2.36.1.2001.1001.101"		
			entry[dob_acc]/observation/code/@codeSystemName="NCTIS Data Components"		
			entry[dob_acc]/observation/code/@displayName="Date of Birth Accuracy Indicator"		
			entry[dob_acc]/observation/id	UUID	See <id> for avail-</id>
				This is a technical identifier that is used for system purposes such as matching. If a suitable internal key is not available, a UUID MAY be used.	able attributes.
			entry[dob_acc]/observation/value:CS	AS 5017-2006 Health Care Client Identifier Date Accur- acy Indicator	
SUBJECT OF CARE > Participant > Person or Organisation or Device > Person > Demographic Data > Date of Birth Detail > Date of Birth Accuracy Indicator > Date of Birth Day Accuracy Indicator	The accuracy of the day component of a person's date of birth.	11	n/a		Encompassed in the mapping for Date of Birth Accuracy Indicator (above).
SUBJECT OF CARE > Participant > Person or Organisation or Device > Person > Demographic Data > Date of Birth Detail > Date of Birth Accuracy Indicator > Date of Birth Month Accuracy Indicator	The accuracy of the month component of a person's date of birth.	11	n/a		Encompassed in the mapping for Date of Birth Accuracy Indicator (above).
SUBJECT OF CARE > Participant > Person or Organisation or Device > Person > Demographic Data > Date of Birth Detail > Date of Birth Accuracy Indicator > Date of Birth Year Accuracy Indicator	The accuracy of the year component of a person's date of birth.	11	n/a		Encompassed in the mapping for Date of Birth Accuracy Indicator (above).

NEHTA SCS Data Component	Data Component Definition	Card	CDA Schema Data Element	Vocab	Comments
SUBJECT OF CARE > Participant > Person or Organisation or Device > Person > Demographic Data > Age Detail	Details of the accuracy and value of a person's age.	01	n/a		This logical NEHTA data component has no mapping to CDA.
Detail					The cardinality of this component propagates to its children.
SUBJECT OF CARE > Participant >	The age of a person/subject of care at the time.	11	entry[age]		
Person or Organisation or Device > Person > Demographic Data > Age			entry[age]/observation		
Detail > Age			entry[age]/observation/@classCode="OBS"		
			entry[age]/observation/@moodCode="EVN"		
			entry[age]/observation/code		
		entry[age]/observation/code/@code="103.20109"	entry[age]/observation/code/@code="103.20109"		
			entry[age]/observation/code/@codeSystem="1.2.36.1.2001.1001.101"		
			entry[age]/observation/code/@codeSystemName="NCTIS Data Components"		
			entry[age]/observation/code/@displayName="Age"		
			entry[age]/observation/id	UUID This is a technical identifier that is used for system purposes such as matching. If a suitable internal key is not available, a UUID MAY be used.	See <id> for available attributes.</id>
			entry[age]/observation/value:PQ		

NEHTA SCS Data Component	Data Component Definition	Card	CDA Schema Data Element	Vocab	Comments
SUBJECT OF CARE > Participant >	The accuracy of a person's age.	01	entry[age_acc]		
Person or Organisation or Device > Person > Demographic Data > Age			entry[age_acc]/observation		
Detail > Age Accuracy Indicator			entry[age_acc]/observation/@classCode="OBS"		
			entry[age_acc]/observation/@moodCode="EVN"		
			entry[age_acc]/observation/code		
			entry[age_acc]/observation/code/@code="103.16279"		
			entry[age_acc]/observation/code/@codeSystem="1.2.36.1.2001.1001.101"		
			entry[age_acc]/observation/code/@codeSystemName="NCTIS Data Components"		
			entry[age_acc]/observation/code/@displayName="Age Accuracy Indicator"		
			entry[age_acc]/observation/id	UUID This is a technical identifier that is used for system purposes such as matching. If a suitable internal key is not available, a UUID MAY be used.	See <id>for available attributes.</id>
			entry[age_acc]/observation/value:BL		If the age is considered to be accurate, this is true, otherwise it is false.

NEHTA SCS Data Component	Data Component Definition	Card	CDA Schema Data Element	Vocab	Comments
SUBJECT OF CARE > Participant >	An indicator of multiple birth, showing the total num-	01	entry[brth_plr]		
Person or Organisation or Device > Person > Demographic Data > Birth	ber of births resulting from a single pregnancy.		entry[brth_plr]/observation		
Plurality			entry[brth_plr]/observation/@classCode="OBS"		
			entry[brth_plr]/observation/@moodCode="EVN"		
			entry[brth_plr]/observation/code		
			entry[brth_plr]/observation/code/@code="103.16249"		
			entry[brth_plr]/observation/code/@codeSystem="1.2.36.1.2001.1001.101"		
			entry[brth_plr]/observation/code/@codeSystemName="NCTIS Data Components"		
			entry[brth_plr]/observation/code/@displayName="Birth Plurality"		
			entry[brth_plr]/observation/id	UUID This is a technical identifier that is used for system purposes such as matching. If a suitable internal key is not available, a UUID MAY be used.	See <id> for available attributes.</id>
			entry[brth_plr]/observation/value:INT		
CDA Header Data Elements			Context: ClinicalDocument/		
SUBJECT OF CARE > Participant > Person or Organisation or Device > Person > Demographic Data > Birth Order	The sequential order of each baby of a multiple birth regardless of live or still birth.	01	recordTarget/patientRole/patient/ext:multipleBirthInd recordTarget/patientRole/patient/ext:multipleBirthOrderNumber		See Australian CDA extension: Multiple Birth.
SUBJECT OF CARE > Participant > Person or Organisation or Device > Person > Demographic Data > Date of Death Detail	Details of the accuracy and value of a person's date of death.	01	n/a		This logical NEHTA data component has no mapping to CDA. The cardinality of this component propagates to its children.
SUBJECT OF CARE > Participant > Person or Organisation or Device > Person > Demographic Data > Date of Death Detail > Date of Death	11	recordTarget/patientRole/patient/ext:deceasedInd		See Australian CDA extension: Deceased Time.	
			recordTarget/patientRole/patient/ext:deceasedTime		See <time> for available attributes.</time>

NEHTA SCS Data Component	Data Component Definition	Card	CDA Schema Data Element	Vocab	Comments
CDA Body Level 3 Data Elements			Context: ClinicalDocument/component/structuredBody/component[admin_obs]/section/ (See 4 Adminis	trative Observations)	
SUBJECT OF CARE > Participant > Person or Organisation or Device > Person > Demographic Data > Date of Death Detail > Date of Death Accuracy Indicator	The level of certainty or estimation of a person's date of death.	01	entry[dod_acc]		This logical NEHTA data component has no mapping to CDA. The cardinality of this component propagates to its children.
			entry[dod_acc]/observation		
			entry[dod_acc]/observation/@classCode="OBS"		
			entry[dod_acc]/observation/@moodCode="EVN"		
			entry[dod_acc]/observation/code		
			entry[dod_acc]/observation/code/@code="102.16252"		
			entry[dod_acc]/observation/code/@codeSystem="1.2.36.1.2001.1001.101"		
			entry[brth_plr]/observation/code/@codeSystemName="NCTIS Data Components"		
			entry[dod_acc]/observation/code/@displayName="Date of Death Accuracy Indicator"		
			entry[dod_acc]/observation/id	UUID This is a technical identifier that is used for system purposes such as matching. If a suitable internal key is not available, a UUID MAY be used.	See <id> for available attributes.</id>
			entry[doc_acc]/observation/value:CS	AS 5017-2006 Health Care Client Identifier Date Accuracy Indicator	
SUBJECT OF CARE > Participant > Person or Organisation or Device > Person > Demographic Data > Date of Death Detail > Date of Death Accuracy Indicator > Date of Death Day Accuracy Indicator	The accuracy of the day component of a person's date of death.	11	n/a		Encompassed in the mapping for Date of Death Accuracy Indicator (above).
SUBJECT OF CARE > Participant > Person or Organisation or Device > Person > Demographic Data > Date of Death Detail > Date of Death Accuracy Indicator > Date of Death Month Accuracy Indicator	The accuracy of the month component of a person's date of death.	11	n/a		Encompassed in the mapping for Date of Death Accuracy Indicator (above).

NEHTA SCS Data Component	Data Component Definition	Card	CDA Schema Data Element	Vocab	Comments
SUBJECT OF CARE > Participant > Person or Organisation or Device > Person > Demographic Data > Date of Death Detail > Date of Death Accuracy Indicator > Date of Death Year Accuracy Indicator	The accuracy of the year component of a person's date of death.	11	n/a		Encompassed in the mapping for Date of Death Accuracy Indicator (above).
SUBJECT OF CARE > Participant >	The person, location, organisation or other originator	01	entry[src_notif]		
Person or Organisation or Device > Person > Demographic Data > Source	of information relating to the date of death.		entry[src_notif]/observation		
of Death Notification			entry[src_notif]/observation/@classCode="OBS"		
			entry[src_notif]/observation/@moodCode="EVN"		
			entry[src_notif]/observation/code		
			entry[src_notif]/observation/code/@code="103.10243"		
			entry[src_notif]/observation/code/@codeSystem="1.2.36.1.2001.1001.101"		
			entry[src_notif]/observation/code/@codeSystemName="NCTIS Data Components"		
			entry[src_notif]/observation/code/@displayName="Source of Death Notification"		
			entry[src_notif]/observation/id	UUID This is a technical identifier that is used for system purposes such as matching. If a suitable internal key is not available, a UUID MAY be used.	See <id> for available attributes.</id>
			entry[src_notif]/observation/value:CD	AS 5017-2006: Health Care Client Source of Death No- tification	See <code> for available attributes.</code>

NEHTA SCS Data Component	Data Component Definition	Card	CDA Schema Data Element	Vocab	Comments
SUBJECT OF CARE > Participant >	The original family name of the person's mother.	01	entry[mothers_name]		
Person or Organisation or Device > Person > Demographic Data > Moth-			entry[mothers_name]/observation		
er's Original Family Name			entry[mothers_name]/observation/@classCode="OBS"		
			entry[mothers_name]/observation/@moodCode="EVN"		
			entry[mothers_name]/observation/code		
			entry[mothers_name]/observation/code/@code="103.10245"		
			entry[mothers_name]/observation/code/@codeSystem="1.2.36.1.2001.1001.101"		
			entry[mothers_name]/observation/code/@codeSystemName="NCTIS Data Components"		
			entry[mothers_name]/observation/code/@displayName="Mother's Original Family Name"		
			entry[mothers_name]/observation/id	This is a technical identifier that is used for system purposes such as matching. If a suitable internal key is not available, a UUID MAY be used.	See <id> for available attributes.</id>
			entry[mothers_name]/observation/value:PN		
CDA Header Data Elements			Context: ClinicalDocument/		
SUBJECT OF CARE > Participant > Person or Organisation or Device > Person > Demographic Data > Country of Birth	The country in which the person was born.	01	recordTarget/patientRole/patient/birthplace/place/addr/country	Standard Australian Classification of Countries (SACC) Cat. No. 1269 [ABS2008]	Use the name, not the numbered code.
SUBJECT OF CARE > Participant > Person or Organisation or Device > Person > Demographic Data > State/Territory of Birth	The identifier of the Australian state or territory where a person is born.	01	recordTarget/patientRole/patient/birthplace/place/addr/state	AS 5017-2006 Australian State/Territory Identifier - Postal	
SUBJECT OF CARE > Participant > Person or Organisation or Device > Person > Demographic Data > Indigenous Status	Indigenous Status is a measure of whether a person identifies as being of Aboriginal or Torres Strait Islander origin.	11	recordTarget/patientRole/patient/ethnicGroupCode	METeOR 291036: Indigenous Status	

NEHTA SCS Data Component	Data Component Definition	Card	CDA Schema Data Element	Vocab	Comments
CDA Body Level 3 Data Elements			Context: ClinicalDocument/component/structuredBody/component[admin_obs]/section/		
SUBJECT OF CARE > Participant > Entitlement	The entitlement or right of a participant to act in a given capacity (as defined by Entitlement Type) within a healthcare context.	0*	ext:coverage2/@typeCode="COVBY"		See Australian CDA extension: Entitlement.
			ext:coverage2/ext:entitlement		
			ext:coverage2/ext:entitlement/@classCode="COV"		
			ext:coverage2/ext:entitlement/@moodCode="EVN"		
			ext:coverage2/ext:entitlement/ext:participant/@typeCode="BEN"		
			ext:coverage2/ext:entitlement/ext:participant/ext:participantRole/@classCode="PAT"		
			ext:coverage2/ext:entitlement/ext:participant/ext:participantRole/ext:id	UUID This is a technical identifier that is used for system purposes such as matching. If a suitable internal key is not available, a UUID MAY be used.	SHALL hold the same value as Clinic- alDocument/ re- cordTarget/ patien- tRole/ id.
SUBJECT OF CARE > Participant > Entitlement > Entitlement Number	A number or code issued for the purpose of identifying the entitlement or right of a participant to act in a given capacity (as defined by Entitlement Type) within a healthcare context.	11	ext:coverage2/ext:entitlement/ext:id		
SUBJECT OF CARE > Participant > Entitlement > Entitlement Type	The description of the scope of an entitlement.	11	ext:coverage2/ext:entitlement/ext:code		See <code> for available attributes.</code>
SUBJECT OF CARE > Participant > Entitlement > Entitlement Validity Duration	The time interval for which an entitlement is valid.	01	ext:coverage2/ext:entitlement/ext:effectiveTime		See <time> for available attributes.</time>

66

Example 6.2. SUBJECT OF CARE XML Fragment

```
<!-- This example is provided for illustrative purposes only. It has had no clinical validation.
While every effort has been taken to ensure that the examples are consistent with the message specification,
where there are conflicts with the written message specification or schema, the specification or schema shall be considered to take precedence -->
<ClinicalDocument
xmlns="urn:hl7-org:v3"
 xmlns:ext="http://ns.electronichealth.net.au/Ci/Cda/Extensions/3.0"
  <!-- Begin SUBJECT OF CARE - Header Part -->
 <recordTarget typeCode="RCT">
  <patientRole classCode="PAT">
  <!-- This system generated id is used for matching patient Entitlement -->
  <id root="7AA0BAAC-0CD0-11E0-9516-4350DFD72085"/>
  <!-- Address -->
  <addr use="H">
   <streetAddressLine>1 Patient Street</streetAddressLine>
   <city>Nehtaville</city>
   <state>QLD</state>
   <postalCode>5555</postalCode>
   <additionalLocator>32568931</additionalLocator>
   <country>Australia</country>
  <!-- Electronic Communication Detail -->
  <telecom use="H" value="tel:0499999999"/>
  <!-- Participant -->
   <patient>
   <!-- Person Name -->
   <name use="L">
    <prefix>Ms</prefix>
     <given>Sally</given>
     <family>Grant</family>
    </name>
    <!-- Sex -->
    <administrativeGenderCode code="F"
    codeSystem="2.16.840.1.113883.13.68"
    codeSystemName="AS 5017-2006 Health Care Client Sex"
                   displayName="Female" />
    <!-- Date of Birth -->
   <birthTime value="20110712"/>
   <!-- Indigenous Status -->
   <ethnicGroupCode code="4" codeSystem="2.16.840.1.113883.3.879.291036" codeSystemName="METEOR Indigenous Status"</pre>
    displayName="Neither Aboriginal nor Torres Strait Islander origin" />
   <!-- Multiple Birth Indicator -->
   <ext:multipleBirthInd value="true"/>
   <ext:multipleBirthOrderNumber value="2"/>
   <!-- Date of Death -->
   <ext:deceasedInd value="true"/>
```

```
<ext:deceasedTime value="20121112"/>
  <!-- Country of Birth/State of Birth -->
  <br/>
<br/>
dirthplace>
   <place>
    <addr>
     <country>Australia</country>
     <state>QLD</state>
    </addr>
   </place>
  </br/>birthplace>
  <!-- Entity Identifier -->
  <ext:asEntityIdentifier classCode="IDENT">
   <ext:id assigningAuthorityName="IHI" root="1.2.36.1.2001.1003.0.8003608833357361"/>
   <ext:assigningGeographicArea classCode="PLC">
    <ext:name>National Identifier</ext:name>
   </ext:assigningGeographicArea>
  </ext:asEntityIdentifier>
 </patient>
</patientRole>
</recordTarget>
<!-- End SUBJECT OF CARE - Header Part -->
 <!-- Begin CDA Body -->
    <structuredBody>
      <!-- Begin Section Administrative Observations -->
 <component><!-- [admin obs] -->
  <section>
   <code code="102.16080"</pre>
     codeSystem="1.2.36.1.2001.1001.101"
     codeSystemName="NCTIS Data Components"
     displayName="Administrative Observations"/>
   <title>Administrative Observations</title>
   <!-- Narrative text -->
   <text>
    Date of Birth is Calculated From Age
      True
      Date of Birth Accuracy Indicator
      AAA
      Age
      1
      Age Accuracy Indicator
      True
      Birth Plurality
      3
```

```
ctrs
   Source of Death Notification
   Relative
  Mother's Maiden Name
   Smith
  Australian Medicare Card Number
   2296818481
  </text>
<!-- Begin SUBJECT OF CARE - Body -->
<!-- Begin Date of Birth is Calculated From Age -->
<entry><!-- [calc_age] -->
<observation classCode="OBS" moodCode="EVN">
 <id root="DA10C13E-EFD0-11DF-91AF-B5CCDFD72085"/>
 <code code="103.16233"</pre>
  codeSystem="1.2.36.1.2001.1001.101"
  codeSystemName="NCTIS Data Components"
  displayName="Date of Birth is Calculated From Age"/>
 <value value="true" xsi:type="BL"/>
</observation>
</entry><!-- [calc_age] -->
<!-- End Date of Birth is Calculated From Age -->
<!-- Begin Date of Birth Accuracy Indicator-->
<entry><!-- [dob_acc] -->
<observation classCode="OBS" moodCode="EVN">
 <id root="D253216C-EFD0-11DF-A686-ADCCDFD72085"/>
 <code code="102.16234"</pre>
  codeSystem="1.2.36.1.2001.1001.101"
  codeSystemName="NCTIS Data Components"
  displayName="Date of Birth Accuracy Indicator"/>
 <value code="AAA" xsi:type="CS"/>
</observation>
</entry><!-- [dob_acc] -->
<!-- End Date of Birth Accuracy Indicator-->
<!-- Begin Age -->
<entry><!-- [age] -->
<observation classCode="OBS" moodCode="EVN">
 <id root="CCF0D55C-EFD0-11DF-BEA2-A6CCDFD72085"/>
 <code code="103.20109"
  codeSystem="1.2.36.1.2001.1001.101"
  codeSystemName="NCTIS Data Components"
  displayName="Age"/>
 <value xsi:type="PQ" value="1" unit="a"/>
</observation>
</entry><!-- [age] -->
<!-- End Age -->
<!-- Age Accuracy Indicator -->
<entry><!-- [age_acc] -->
<observation classCode="OBS" moodCode="EVN">
```

```
<id root="C629C9F4-EFD0-11DF-AA9E-96CCDFD72085"/>
  <code code="103.16279"</pre>
  codeSystem="1.2.36.1.2001.1001.101"
  codeSystemName="NCTIS Data Components"
  displayName="Age Accuracy Indicator"/>
  <value value="true" xsi:type="BL"/>
 </observation>
</entry><!-- [age_acc] -->
<!-- Birth Plurality -->
<entry><!-- [birth_plr] -->
 <observation classCode="OBS" moodCode="EVN">
  <id root="C1EE2646-EFD0-11DF-8D9C-95CCDFD72085"/>
  <code code="103.16249"
  codeSystem="1.2.36.1.2001.1001.101"
  codeSystemName="NCTIS Data Components"
  displayName="Birth Plurality"/>
  <value value="3" xsi:type="INT"/>
 </observation>
</entry><!-- [birth_plr] -->
<!-- Begin Source of Death Notification-->
 <!-- [src_notif] -->
 <observation classCode="OBS" moodCode="EVN">
  <!-- ID is used for system purposes such as matching -->
  <id root="C749A146-2789-11E1-90AC-74064824019B" />
  <code code="103.10243" codeSystem="1.2.36.1.2001.1001.101" codeSystemName="NCTIS Data Components"</pre>
  displayName="Source of Death Notification" />
  <value code="R" codeSystem="2.16.840.1.113883.13.64"</pre>
  codeSystemName="AS 5017-2006 Health Care Client Source of Death Notification" displayName="Relative"
  xsi:type="CD" />
 </observation>
</entry>
<!-- [src_notif] -->
<!-- End Source of Death Notification-->
<!-- Begin Mother's Original Family Name -->
<entry>
 <!-- [mothers_name] -->
 <observation classCode="OBS" moodCode="EVN">
  <!-- ID is used for system purposes such as matching -->
  <id root="E432CD48-278C-11E1-BDA1-0F0A4824019B" />
  <code code="103.10245" codeSystem="1.2.36.1.2001.1001.101" codeSystemName="NCTIS Data Components"</pre>
  displayName="Mother's Original Family Name" />
  <value xsi:type="PN">
  <family>Smith</family>
  </value>
 </observation>
</entry>
<!-- [mothers_name] -->
<!-- End Mother's Original Family Name -->
<!-- Begin Date of Death Accuracy Indicator-->
<entry>
 <!-- [dod acc] -->
 <observation classCode="OBS" moodCode="EVN">
  <!-- ID is used for system purposes such as matching -->
  <id root="D253216C-EFD0-11DF-A686-ADCCDFD72085" />
  <code code="102.16252" codeSystem="1.2.36.1.2001.1001.101" codeSystemName="NCTIS Data Components"</pre>
```

```
displayName="Date of Death Accuracy Indicator" />
      <value code="AAA" xsi:type="CS" />
     </observation>
    </entry>
    <!-- [dod_acc] -->
    <!-- End Date of Death Accuracy Indicator-->
    <!-- Begin Entitlement -->
    <ext:coverage2 typeCode="COVBY">
     <ext:entitlement classCode="COV" moodCode="EVN">
                          <ext:id assigningAuthorityName="Medicare Card Number" root="1.2.36.1.5001.1.0.7.1" extension="2296818481" />
      <ext:code code="1" codeSystem="1.2.36.1.2001.1001.101.104.16047" codeSystemName="NCTIS Entitlement Type Values" displayName="Medicare Benefits"/>
      <ext:effectiveTime>
       <high value="20110101"/>
      </ext:effectiveTime>
      <ext:participant typeCode="BEN">
       <ext:participantRole classCode="PAT">
        <ext:id root="7AA0BAAC-0CD0-11E0-9516-4350DFD72085" />
       </ext:participantRole>
      </ext:participant>
     </ext:entitlement>
    </ext:coverage2>
    <!-- End Entitlement -->
    <!-- End SUBJECT OF CARE - Body -->
   </section>
  </component>
  <!-- End Section Administrative Observations -->
     </structuredBody>
  </component>
  <!-- End CDA Body -->
</ClinicalDocument>
```

6.1.2 DOCUMENT AUTHOR

Identification

Name DOCUMENT AUTHOR

Metadata Type Data Group Identifier DG-10296

Relationships

Parent

Data Type	Name	Occurrences (child within parent)
	DIAGNOSTIC IMAGING REPORT	11

CDA R-MIM Representation

Figure 6.4 DOCUMENT AUTHOR shows a subset of the CDA R-MIM containing those classes being referred to in the CDA Mapping. This data component maps to CDA Header elements.

The DOCUMENT AUTHOR data group instantiated as PERSON (Healthcare Provider) is related to its context of ClinicalDocument by the author participation class. An author is a person in the role of assignedAuthor (AssignedAuthor class). The entity playing the role is assignedAuthorChoice (Person class). The entity identifier of the participant is mapped to the EntityIdentifier class (Australian CDA extension) and is associated to the assignedAuthorChoice.

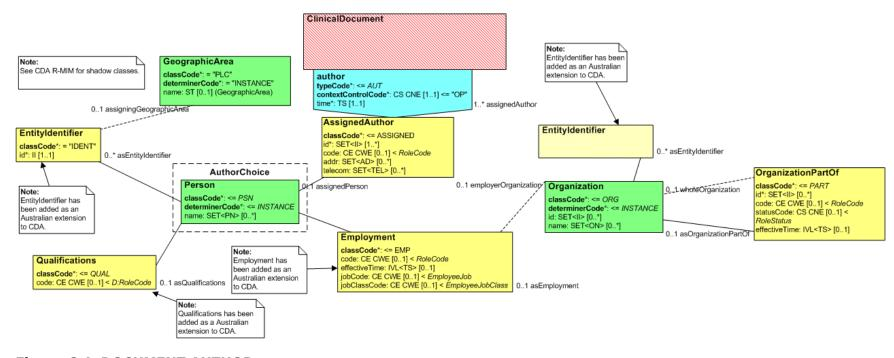


Figure 6.4. DOCUMENT AUTHOR

Figure 6.5 DOCUMENT AUTHOR - Entitlement shows a subset of the CDA R-MIM containing those classes being referred to in the CDA Mapping. This data component maps to CDA Body elements.

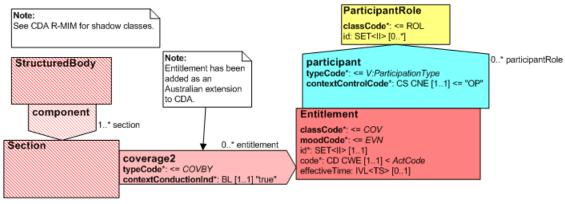


Figure 6.5. DOCUMENT AUTHOR - Entitlement

CDA Mapping

NEHTA SCS Data Component	Data Component Definition	Card	CDA Schema Data Element	Vocab	Comments
CDA Header Data Elements			Context: ClinicalDocument/		
DOCUMENT AUTHOR	Composer of the document.	11	author		Document Author SHALL be filled with the Healthcare Provider who authored the docu- ment.
DOCUMENT AUTHOR > Participation Period	The time interval during which the participation in the health care event occurred.	11	author/time	Although the definition of this element states that it is a time interval, the following applies: "The end of the participation period of a Document Author participation is the time associated with the completion of editing the content of a document." Thus only the end time need be recorded.	Required CDA element.
DOCUMENT AUTHOR > Participation Type	The categorisation of the nature of the participant's involvement in the healthcare event described by this participation.	11	n/a	Participation Type SHALL have an imple- mentation-specific value equivalent to "Document Author".	Not mapped directly; encompassed implicitly in au- thor/typeCode="AUT" (optional, fixed value).
DOCUMENT AUTHOR > Role	The involvement or role of the participant in the related action from a healthcare perspective rather than the specific participation perspective.	11	author/assignedAuthor/code	Role SHOULD have a value chosen from 1220.0 - ANZSCO - Australian and New Zealand Standard Classification of Occupations, First Edition, Revision 1 [ABS2009]. However, if a suitable value in this set cannot be found, then any code set that is both registered with HL7 and publicly available MAY be used.	See <code> for available attributes.</code>

NEHTA SCS Data Component	Data Component Definition	Card	CDA Schema Data Element	Vocab	Comments
n/a	n/a	11	author/assignedAuthor/id	UUID This is a technical identifier that is used for system purposes such as matching. If a suitable internal key is not available, a UUID MAY be used.	Required CDA element.
DOCUMENT AUTHOR > Participant	Details pertinent to the identification of an individual or organisation or device that has participated in a healthcare event/encounter/clinical interaction.	11	author/assignedAuthor/assignedPerson		
DOCUMENT AUTHOR > Participant > Entity Identifier	A number or code issued for the purpose of identifying a participant within a healthcare context.	1*	author/assignedAuthor/assignedPerson/ <entity identifier=""></entity>	The value of one Entity Identifier SHALL be an Australian HPI-I.	See common pattern: Entity Identifier.
DOCUMENT AUTHOR > Participant > Address	The description of a location where an entity is located or can be otherwise reached or found and a description of the purpose for which that address is primarily used by that entity.	0*	author/assignedAuthor/ <address></address>	AUSTRALIAN OR INTERNATIONAL ADDRESS SHALL be instantiated as an AUSTRALIAN ADDRESS. Address Purpose (addr/@use) SHALL be set to Business (see AS 5017-2006: Health Care Client Identifier Address Purpose).	See common pattern: Address.
DOCUMENT AUTHOR > Participant > Electronic Communication Detail	The electronic communication details of entities.	0*	author/assignedAuthor/ <electronic communication="" detail=""></electronic>	Electronic Communication Usage Code (telecom/@use) SHALL be set to Workplace (see HL7: TelecommunicationAddressUse).	See common pattern: Electronic Communica- tion Detail.
DOCUMENT AUTHOR > Participant > Person or Organisation or Device	Represents a choice to be made at run-time between PERSON, ORGANISATION or DEVICE.	11	n/a	PERSON OR ORGAN- ISATION OR DEVICE SHALL be instantiated as a PERSON.	This logical NEHTA data component has no mapping to CDA. The cardinality of this component propagates to its children.
DOCUMENT AUTHOR > Participant > Person or Organisation or Device > Person	An individual who is in the role of healthcare provider, who uses or is a potential user of a healthcare service, or is in some way related to, or a representative of, a subject of care (patient).	11	n/a		Not mapped directly; encompassed implicitly in author/assignedAu- thor/assignedPerson.

NEHTA SCS Data Component	Data Component Definition	Card	CDA Schema Data Element	Vocab	Comments
DOCUMENT AUTHOR > Participant > Person or Organisation or Device > Person > Person Name	The appellation by which an individual may be identified separately from any other within a social context.	1*	author/assignedAuthor/assignedPerson/ <person name=""></person>		See common pattern: Person Name.
DOCUMENT AUTHOR > Participant > Person or Organisation or Device > Person > Employment Detail	A person's occupation and employer.	11	author/assignedAuthor/assignedPerson/ <employment></employment>		See common pattern: Employment.
CDA Body Level 3 Data Elements			Context: ClinicalDocument/component/structuredBody/component[admin_obs]/section/		
DOCUMENT AUTHOR > Participant >	The entitlement or right of a participant to act in a	0*	ext:coverage2/@typeCode="COVBY"		
Entitlement	given capacity (as defined by Entitlement Type) within a healthcare context.		ext:coverage2/ext:entitlement		
			ext:coverage2/ext:entitlement/@classCode="COV"		
			ext:coverage2/ext:entitlement/@moodCode="EVN"		
			ext:coverage2/ext:entitlement/ext:participant/@typeCode="HLD"		
			ext:coverage2/ext:entitlement/ext:participant/ext:participantRole/@classCode="ASSIGNED"		
			ext:coverage2/ext:entitlement/ext:participant/ext:participantRole/ ext:id	UUID This is a technical identifier that is used for system purposes such as matching. If a suitable internal key is not available, a UUID MAY be used.	This SHALL hold the same value as author/assignedAuthor/id.
DOCUMENT AUTHOR > Participant > Entitlement Number	A number or code issued for the purpose of identifying the entitlement or right of a participant to act in a given capacity (as defined by Entitlement Type) within a healthcare context.	11	ext:coverage2/ext:entitlement/ext:id		See <id> for available attributes.</id>
DOCUMENT AUTHOR > Participant > Entitlement > Entitlement Type	The description of the scope of an entitlement.	11	ext:coverage2/ext:entitlement/ext:code	NCTIS: Admin Codes - Entitlement Type	
DOCUMENT AUTHOR > Participant > Entitlement > Entitlement Validity Duration	The time interval for which an entitlement is valid.	01	ext:coverage2/ext:entitlement/ext:effectiveTime		See <time> for available attributes.</time>
CDA Header Data Elements			Context: ClinicalDocument/		
DOCUMENT AUTHOR > Participant >	A list of professional certifications, and certificates	01	author/assignedAuthor/assignedPerson/ext:asQualifications		See Australian CDA
Qualifications	recognising having passed a course.		author/assignedAuthor/assignedPerson/ext:asQualifications/@classCode="QUAL"		extension: Qualifications.
			author/assignedAuthor/assignedPerson/ext:asQualifications/ext:code/originalText	Qualifications is a text field, so the text list is entered in the original- Text field of the code element.	

Example 6.3. DOCUMENT AUTHOR XML Fragment (PERSON Healthcare Provider)

```
<!-- This example is provided for illustrative purposes only. It has had no clinical validation.
While every effort has been taken to ensure that the examples are consistent with the message specification,
where there are conflicts with the written message specification or schema, the specification or schema shall be considered to take precedence -->
<ClinicalDocument xmlns="urn:hl7-org:v3"
xmlns:ext="http://ns.electronichealth.net.au/Ci/Cda/Extensions/3.0"
 <!-- Begin CDA Header -->
<!-- Begin Document Author instantiated as a Healthcare Person -->
 <!-- Participation Period -->
 <time value="201309071639+1000" />
  <assignedAuthor>
  <!-- ID is used for system purposes such as matching -->
  <id root="7FCB0EC4-0CD0-11E0-9DFC-8F50DFD72085" />
  <code code="253917" codeSystem="2.16.840.1.113883.13.62"</pre>
   codeSystemName="1220.0 - ANZSCO - Australian and New Zealand Standard Classification of Occupations, First Edition, Revision 1"
   displayName="Diagnostic and Interventional Radiologist" />
   <addr use="WP">
   <streetAddressLine>1 Radiology Street</streetAddressLine>
   <city>Nehtaville</city>
   <state>OLD</state>
   <postalCode>5555</postalCode>
   <additionalLocator>32568931</additionalLocator>
   </addr>
  <!-- Electronic Communication Detail -->
  <telecom use="WP" value="tel:0712341234" />
 ` <!-- Participant -->
   <assignedPerson>
   <!-- Person Name -->
    <name>
    <prefix>Dr</prefix>
    <given>Robert</given>
    <family>Grant</family>
   </name>
   <!-- Entity Identifier -->
   <ext:asEntityIdentifier classCode="IDENT">
    <ext:id assigningAuthorityName="HPI-I" root="1.2.36.1.2001.1003.0.8003619900015717" />
    <ext:assigningGeographicArea classCode="PLC">
     <ext:name>National Identifier</ext:name>
    </ext:assigningGeographicArea>
   </ext:asEntityIdentifier>
   <!-- Employment Details -->
   <ext:asEmployment classCode="EMP">
```

```
<!-- Position In Organisation -->
   <ext:code>
    <originalText>Radiologist</originalText>
   </ext:code>
   <!-- Occupation -->
    <ext:jobCode code="253917" codeSystem="2.16.840.1.113883.13.62"</pre>
    codeSystemName="1220.0 - ANZSCO - Australian and New Zealand Standard Classification of Occupations, First Edition, Revision 1"
    displayName="Diagnostic and Interventional Radiologist" />
   <!-- Employment Type -->
   <ext:jobClassCode code="FT" codeSystem="2.16.840.1.113883.5.1059" codeSystemName="HL7:EmployeeJobClass" displayName="full-time" />
   <!-- Employer Organisation -->
    <ext:employerOrganization>
    <!-- Department/Unit -->
    <name>Acme Hospital One</name>
     <asOrganizationPartOf>
     <wholeOrganization>
      <!-- Organisation Name -->
      <name use="ORGB">Acme Hospital Group</name>
      <!-- Entity Identifier -->
      <ext:asEntityIdentifier classCode="IDENT">
       <ext:id assigningAuthorityName="HPI-O" root="1.2.36.1.2001.1003.0.8003621566684455" />
        <ext:assigningGeographicArea classCode="PLC">
        <ext:name>National Identifier</ext:name>
       </ext:assigningGeographicArea>
      </ext:asEntityIdentifier>
     </wholeOrganization>
    </asOrganizationPartOf>
   </ext:employerOrganization>
   </ext:asEmployment>
   <ext:asQualifications classCode="QUAL">
   <ext:code>
    <originalText>M.B.B.S</originalText>
   </ext:code>
   </ext:asQualifications>
 </assignedPerson>
 </assignedAuthor>
</author>
<!-- End Document Author instantiated as a Healthcare Person -->
<!-- End CDA Header -->
<!-- Begin CDA Body -->
<component>
 <structuredBody>
 <!-- Begin Section Administrative Observations -->
  <component>
  <section>
   <id root="88CDBCA4-EFD1-11DF-8DE4-E4CDDFD72085"/>
   <code code="102.16080" codeSystem="1.2.36.1.2001.1001.101" codeSystemName="NCTIS Data Components" displayName="Administrative Observations"/>
   <title>Administrative Observations</title>
   <!-- Begin Narrative text -->
   <text>
    Australian Medicare Prescriber Number
       049960CT
```

```
</text>
    <!-- End Narrative text -->
    <!-- Begin Document Author Healthcare Provider Entitlement -->
    <ext:coverage2 typeCode="COVBY">
     <ext:entitlement classCode="COV" moodCode="EVN">
      <ext:id assigningAuthorityName="Medicare Prescriber number" root="1.2.36.174030967.0.3" extension="049960CT" />
      <ext:code code="10" codeSystem="1.2.36.1.2001.1001.101.104.16047" codeSystemName="NCTIS Entitlement Type Values"</pre>
       displayName="Medicare Prescriber Number" />
      <ext:effectiveTime>
       <low value="200501010101+1100" />
       <high value="202501010101+1100" />
      </ext:effectiveTime>
      <ext:participant typeCode="HLD">
       <ext:participantRole classCode="ASSIGNED">
       <!-- Same as the author (assignedAuthor) id -->
        <ext:id root="7FCB0EC4-0CD0-11E0-9DFC-8F50DFD72085" />
       </ext:participantRole>
      </ext:participant>
     </ext:entitlement>
    </ext:coverage2>
    <!-- End Document Author Healthcare Provider Entitlement -->
   </section>
  </component>
  <!-- End Section Administrative Observations -->
 </structuredBody>
</component>
<!-- End CDA Body -->
</ClinicalDocument>
```

6.1.3 ORDER DETAILS

Identification

Name ORDER DETAILS

Metadata Type Data Group
Identifier DG-16997

Relationships

Parent

Data Type	Name	Occurrences (child within parent)
	DIAGNOSTIC IMAGING REPORT	11

CDA R-MIM Representation

Figure 6.6 ORDER DETAILS shows a subset of the CDA R-MIM containing those classes being referred to in the CDA Mapping. This data component maps to CDA Header elements.

The ORDER DETAILS data group is represented by an Order related to its containing Clinical Document by an inFulfillmentOf relationship. Requester Order Identifier is represented by the id of the Order class. Accession Number is represented by the id of the Order class.

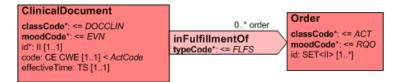


Figure 6.6. ORDER DETAILS

CDA Mapping

NEHTA SCS Data Component	Data Component Definition	Card	CDA Schema Data Element	Vocab	Comments		
CDA Header Data Elements			Context: ClinicalDocument/				
ORDER DETAILS	Details of order that caused the creation of the docu-	11	inFulfillmentOf				
	ment.		inFulfillmentOf/@typeCode="FLFS"				
			inFulfillmentOf/ order				
			inFulfillmentOf/order/@classCode="ACT"				
			inFulfillmentOf/order/@moodCode="RQO"				
ORDER DETAILS > REQUESTER	Party that asks for or orders the provision of service.	11	<requester></requester>		The mapping for the Requester of the report does not follow the data hierarchy specified in the SCS. CDA does not allow (without extensions) participations on the Order class in the header. Receiving systems/applications are required to process "inFulfillmentOf-> Order" and "Requester" details as integral/connected information components.		
ORDER DETAILS > Requester Order Identifier (Order Identifier)	The local identifier assigned to the order by the order requester.	01	inFulfillmentOf/order/id	UUID This is a technical identifier that is used for system purposes such as matching. If a suitable internal key is not available, a UUID MAY be used.	Required CDA element. See common pattern: id. The HPI-O based Local Order Identifier ² is provided as a default option; if the organisation has some other OID to use to identify the Local System Identifier, then that OID should be used instead. The HPI-O based Local Order Identifier can be used as the root of an arc that organisations can use for their own local order IDs. This OID is never used directly; the 16 digit HPI-O is appended to the OID (i.e. 1.2.36.1.2001.1005.52.[HPI-O]) as the value of id/@root to identifier which is the value of id/@extension.		

² http://www.hl7.org/oid/index.cfm?Comp_OID=1.2.36.1.2001.1005.52

NEHTA SCS Data Component	Data Component Definition	Card	CDA Schema Data Element	Vocab	Comments
ORDER DETAILS > Accession Number (Order Identifier)	An accession number assigned by the order receiver.	11	inFulfillmentOf/order/id		The HPI-O based Accession Number ³ SHALL be used as the root of an arc that organisations will use for their own accession numbers. The HPI-O based Accession Number is never used directly; the 16 digit HPI-O is appended to the OID (i.e. 1.2.36.1.2001.1005.53.[HPI-O]) as the value of id/@root to identify that organisation's local order identifier which is the value of id/@extension.
			inFulfillmentOf/order/id/@root	The value of @root SHALL be in the format "[HPI-O based Accession Number OID][HPI-O]" for example "1.2.36.1.2001.1005.53. 8003621566684455".	
			inFulfillmentOf/order/id/@extension		The accession number value is used in @extension.

³ http://www.hl7.org/oid/index.cfm?Comp_OID=1.2.36.1.2001.1005.53

84

Example 6.4. ORDER DETAILS XML Fragment

```
<!-- This example is provided for illustrative purposes only. It has had no clinical validation.
While every effort has been taken to ensure that the examples are consistent with the message specification,
where there are conflicts with the written message specification or schema, the specification or schema shall be considered to take precedence -->
<ClinicalDocument
   xmlns="urn:hl7-org:v3"
    xmlns:ext="http://ns.electronichealth.net.au/Ci/Cda/Extensions/3.0"
    <!-- Begin CDA Header -->
    <!-- Begin ORDER DETAILS -->
   <inFulfillmentOf typeCode="FLFS">
        <order classCode="ACT" moodCode="RQO">
            <!-- Requester Order Identifier (Order Identifier) -->
            <id extension="123451" root="1.2.36.1.2001.1005.52.8003621231166549" />
            <!-- example showing root="[HPI-0 based Local Order Identifier OID][HPI-0]". Requester number value used in extension -->
            <!-- Accession Number (Order Identifier) -->
            <id extension="10523475" root="1.2.36.1.2001.1005.53.8003621566684455" />
            <!-- example showing root="[HPI-O based Accession Number OID][HPI-O]". Accession number value used in extension -->
        </order>
    </inFulfillmentOf>
    <!-- Begin REQUESTER -->
    <participant typeCode="REF">
   </participant>
    <!-- End REQUESTER -->
    <!-- End ORDER DETAILS -->
   <!-- End CDA Header -->
   <!-- Begin CDA Body -->
    <component>
        <structuredBody>
       </structuredBody>
    </component>
    <!-- End CDA Body -->
</ClinicalDocument>
```

6.1.4 REQUESTER

Identification

Name REQUESTER

Metadata Type Data Group

Identifier DG-10296

Relationships

Parent

Data Type	Name	Occurrences (child within parent)
	DIAGNOSTIC IMAGING REPORT	11

CDA R-MIM Representation

Figure 6.7 REQUESTER shows a subset of the CDA R-MIM containing those classes being referred to in the CDA Mapping. This data component maps to CDA Header elements.

The REQUESTER data group instantiated as PERSON (Healthcare Provider) is related to its context of ClinicalDocument by the participant participation class. A participant is a person in the role of associatedEntity (AssociatedEntity class). The entity playing the role is associatedPerson (Person class). The entity identifier of the participant is mapped to the EntityIdentifier class (Australian CDA extension) and is associated to the associatedPerson.

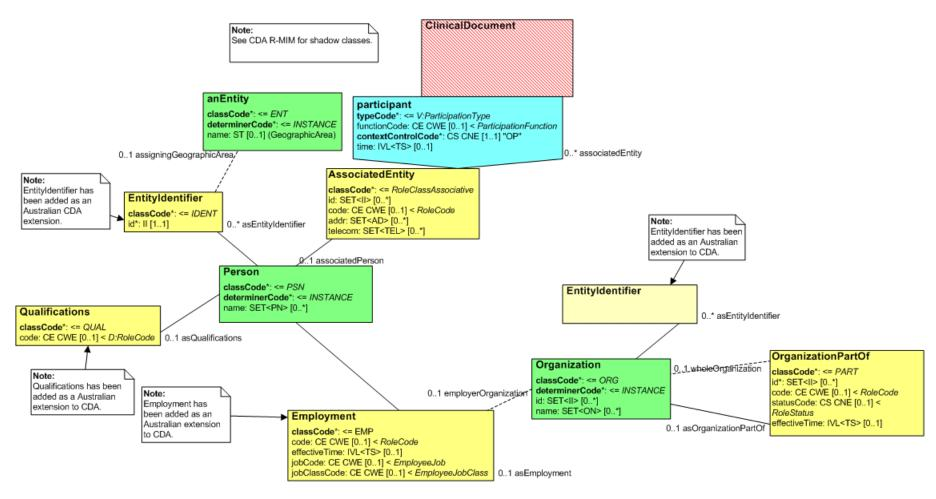


Figure 6.7. REQUESTER

Figure 6.8 REQUESTER - Entitlement shows a subset of the CDA R-MIM containing those classes being referred to in the CDA Mapping. This data component maps to CDA Body elements.

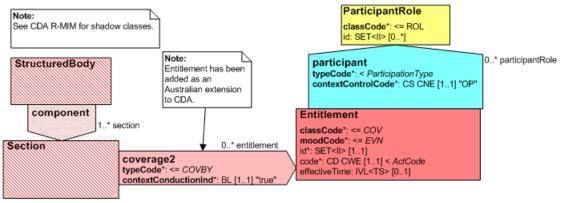


Figure 6.8. REQUESTER - Entitlement

CDA Mapping



Note

CDA mapping for REQUESTER when REQUESTER > Participant > Person or Organisation or Device is instantiated as PERSON (Healthcare Provider).



Note

NS = In the absence of national standard code sets, the code sets used **SHALL** be registered code sets, i.e. registered through the <u>HL7 code set registration</u> procedure with an appropriate object identifier (OID), and **SHALL** be publicly available.

When national standard code sets become available, they SHALL be used and the non-standard code sets SHALL be deprecated.

NEHTA SCS Data Component	Data Component Definition	Card	CDA Schema Data Element	Vocab	Comments
CDA Header Data Elements			Context: ClinicalDocument/		
REQUESTER	Party that asks for or orders the provision of service.	11	participant		Receiving systems/applications are required to process "inFulfillmentOf-> Order" and "Requester" details as integral/connected information components.
REQUESTER > Participation Period	The time interval during which the participation in the health care event occurred.	11	participant/ time	Although the definition of this element states that it is a time interval, the following applies: "The end of the participation period of a [Participant] participation is the time associated with the completion of editing the content" Thus only the end time need be recorded.	The date, and optionally time, the request is made is contained in the Participation Period of the Requester.

⁴ http://www.hl7.org/oid/index.cfm?ref=footer

NEHTA SCS Data Component	Data Component Definition	Card	CDA Schema Data Element	Vocab	Comments
REQUESTER > Participation Type	The categorisation of the nature of the participant's involvement in the healthcare event described by this participation.	11	n/a	Participation Type SHALL have an im- plementation-specific fixed value equival- ent to "Service Re- quester".	Not mapped directly, encompassed implicitly in participant (@ypeCode="REF" (optional, fixed value).
n/a	n/a	11	participant/associatedEntity/id	UUID This is a technical identifier that is used for system purposes such as matching. If a suitable internal key is not available, a UUID MAY be used.	Required CDA element.
REQUESTER > Role	The involvement or role of the participant in the related action from a healthcare perspective rather than the specific participation perspective.	11	participant/associatedEntity/code	Role SHOULD have a value chosen from 1220.0 - ANZSCO - Australian and New Zealand Standard Classification of Occupations, First Edition, Revision 1 [ABS2009]. However, if a suitable value in this set cannot be found, then any code set that is both registered with HL7 and publicly available MAY be used.	
REQUESTER > Participant	Details pertinent to the identification of an individual or organisation or device that has participated in a healthcare event/encounter/clinical interaction.	11	participant/associatedEntity/associatedPerson		
REQUESTER > Participant > Entity Identifier	A number or code issued for the purpose of identifying a participant within a healthcare context.	0*	participant/associatedEntity/associatedPerson/ <entity identifier=""></entity>	The value of one Entity Identifier SHOULD be an Australian HPI-I.	See common pattern: Entity Identifier.

NEHTA SCS Data Component	Data Component Definition	Card	CDA Schema Data Element	Vocab	Comments
REQUESTER > Participant > Address	The description of a location where an entity is located or can be otherwise reached or found and a description of the purpose for which that address is primarily used by that entity.	0*	participant/associatedEntity/ <address></address>	AUSTRALIAN OR INTERNATIONAL ADDRESS SHALL be instantiated as an AUSTRALIAN AD- DRESS.	See common pattern: Address.
				Address Purpose (addr/@use) SHALL be set to Business (see AS 5017-2006: Health Care Client Identifier Address Purpose).	
REQUESTER > Participant > Electronic Communication Detail	The electronic communication details of entities.	0*	participant/associatedEntity/ <electronic communication="" detail=""></electronic>	Electronic Communication Usage Code (telecom/@use) SHALL be set to Workplace (see HL7: Telecommunication- AddressUse).	See common pat- tern: Electronic Communication De- tail.
REQUESTER > Participant > Person or Organisation or Device	Represents a choice to be made at run-time between PERSON, ORGANISATION or DEVICE.	11	n/a	PERSON OR OR- GANISATION OR DEVICE SHALL be instantiated as a PERSON.	This logical NEHTA data component has no mapping to CDA. The cardinality of this component propagates to its children.
REQUESTER > Participant > Person or Organisation or Device > Person	An individual who is in the role of healthcare provider, who uses or is a potential user of a healthcare service, or is in some way related to, or a representative of, a subject of care (patient).	11	n/a		Not mapped directly, encompassed impli- citly in participant/as- sociatedEntity/associ- atedPerson.
REQUESTER > Participant > Person or Organisation or Device > Person > Person Name	The appellation by which an individual may be identified separately from any other within a social context.	1*	participant/associatedEntity/associatedPerson/ <person name=""></person>		See common pat- tern: Person Name.
REQUESTER > Participant > Person or Organisation or Device > Person > Employment Detail	A person's occupation and employer.	11	participant/associatedEntity/associatedPerson/ext:asEmployment		

92

NEUTA COC Bata Co	Data Camanana Basinii	0	CDA Cabama Data Flamont	Ma a a b	0
NEHTA SCS Data Component	Data Component Definition	Card	CDA Schema Data Element	Vocab	Comments
REQUESTER > Participant > Person or Organisation or Device > Person > Employment Detail > Employer Organisation	The organisation that the individual is working for in respect to the role they are playing in the nominated participation.	1*	participant/associatedEntity/associatedPerson/ext:asEmployment/ext:employerOrganization		There is a known issue in the NEHTA Participation Data Specification [NE-HT2011v] for this logical data component's cardinality. Furthermore the corresponding CDA elements ext:asEmployment and ext:employer/Organization do not allow the cardinality to be '0*'/multiple. The cardinality SHALL be interpreted as '01' instead of '0*'.
			participant/associatedEntity/associatedPerson/ext:asEmployment/@classCode="EMP"		
REQUESTER > Participant > Person or Organisation or Device > Person > Employment Detail > Employer Organisation > Entity Identifier	A number or code issued for the purpose of identifying a participant within a healthcare context.	0*	participant/associatedEntity/associatedPerson/ext:asEmployment/ ext:employerOrganization/asOrganizationPartOf/wholeOrganization/ <entity identifier=""></entity>	The value of one Entity Identifier SHOULD be an Australian HPI-O.	See common pattern: Entity Identifier.
REQUESTER > Participant > Person or Organisation or Device > Person > Employment Detail > Employer Organisation > Organisation	Any organisation of interest to, or involved in, the business of healthcare service provision.	11	n/a		Not mapped directly, encompassed impli- citly in assignedAu- thor/ext:asEmploy- ment/employerOrgan- ization.
REQUESTER > Participant > Person or Organisation or Device > Person > Employment Detail > Employer Organisation > Organisation > Organisation Name	The name by which an organisation is known or called.	11	participant/associatedEntity/associatedPerson/ext:asEmployment/ext:employerOrganization/asOrganizationPartOf/wholeOrganization/name		
REQUESTER > Participant > Person or Organisation or Device > Person > Employment Detail > Employer Organisation > Organisation > Department/Unit	The name by which a department or unit within a larger organisation is known or called.	01	participant/associatedEntity/associatedPerson/ext:asEmployment/ext:employerOrganization/name		
REQUESTER > Participant > Person or Organisation or Device > Person > Employment Detail > Employer Organisation > Organisation > Organisation Name Usage	The classification that enables differentiation between recorded names for an organisation or service location.	01	participant/associatedEntity/associatedPerson/ext:asEmployment/ext:employerOrganization/asOrganizationPartOf/wholeOrganization/name/@use	AS 4846-2006: Health Care Provider Organisation Name Usage	

NEHTA SCS Data Component	Data Component Definition	Card	CDA Schema Data Element	Vocab	Comments
REQUESTER > Participant > Person or Organisation or Device > Person > Employment Detail > Employment Type	The basis on which the person is employed by the employer organisation.	01	participant/associatedEntity/associatedPerson/ext:asEmployment/ext:jobClassCode	NS	
REQUESTER > Participant > Person or Organisation or Device > Person > Employment Detail > Occupation	A descriptor of the class of job based on similarities in the tasks undertaken.	0*	participant/associatedEntity/associatedPerson/ext:asEmployment/ext:jobCode	1220.0 - ANZSCO - Australian and New Zealand Standard Classification of Oc- cupations, First Edi- tion, Revision 1 [ABS2009]	The corresponding CDA element ext:jobCode does not allow the cardinality to be '0*'/multiple. The cardinality SHALL be interpreted as '01' instead of '0*'.
REQUESTER > Participant > Person or Organisation or Device > Person > Employment Detail > Position In Organisation	A descriptor of the job or the job role based on the management hierarchy of the organisation.	01	participant/associatedEntity/associatedPerson/ext:asEmployment/ext:code	NS	
CDA Body Level 3 Data Elements			Context: ClinicalDocument/component/structuredBody/component[admin_obs]/section/		
REQUESTER > Participant > Entitle-	The entitlement or right of a participant to act in a given capacity (as defined by Entitlement Type) within a healthcare context.	0*	ext:coverage2/@typeCode="COVBY"		
ment			ext:coverage2/ext:entitlement		
			ext:coverage2/ext:entitlement/@classCode="COV"		
			ext:coverage2/ext:entitlement/@moodCode="EVN"		
			ext:coverage2/ext:entitlement/ext:participant/@typeCode="HLD"		
			ext:coverage2/ext:entitlement/ext:participant/ext:participantRole/@classCode="ASSIGNED"		
			ext:coverage2/ext:entitlement/ext:participant/ext:participantRole/ext:id	UUID This is a technical identifier that is used for system purposes such as matching. If a suitable internal key is not available, a UUID MAY be used.	This SHALL hold the same value as participant/associatedEntity/id.
REQUESTER > Participant > Entitlement > Entitlement Number	A number or code issued for the purpose of identifying the entitlement or right of a participant to act in a given capacity (as defined by Entitlement Type) within a healthcare context.	11	ext:coverage2/ext:entitlement/ext:id		See <id> for available attributes.</id>
REQUESTER > Participant > Entitlement > Entitlement Type	The description of the scope of an entitlement.	11	ext:coverage2/ext:entitlement/ext:code	NCTIS: Admin Codes - Entitlement Type	

NEHTA SCS Data Component	Data Component Definition	Card	CDA Schema Data Element	Vocab	Comments		
REQUESTER > Participant > Entitlement > Entitlement Validity Duration	The time interval for which an entitlement is valid.	01	ext:coverage2/ext:entitlement/ext:effectiveTime		See <time> for available attributes.</time>		
CDA Header Data Elements	CDA Header Data Elements Context: ClinicalDocument/						
REQUESTER > Participant > Qualifications	A list of professional certifications, and certificates recognising having passed a course.	01	participant/associatedEntity/associatedPerson/ext:asQualifications		See Australian CDA extension: Qualifications.		
			participant/associatedEntity/associatedPerson/ext:asQualifications/@classCode="QUAL"				
			participant/associatedEntity/associatedPerson/ext:asQualifications/ext:code/originalText	Qualifications is a text field, so the text list is entered in the originalText field of the code element.			

31 December 2014 NEHTA-1528:2014

Example 6.5. REQUESTER XML Fragment

<!-- This example is provided for illustrative purposes only. It has had no clinical validation. While every effort has been taken to ensure that the examples are consistent with the message specification, where there are conflicts with the written message specification or schema, the specification or schema shall be considered to take precedence --> <ClinicalDocument xmlns="urn:hl7-org:v3" xmlns:ext="http://ns.electronichealth.net.au/Ci/Cda/Extensions/3.0" <!-- Begin CDA Header --> <!-- Begin REQUESTER --> <participant typeCode="REF"> <time value="201308071639+1000"/> <associatedEntity classCode="ASSIGNED"> <id root="3ee928c0-4100-11e3-aa6e-0800200c9a66" /> <code code="253111" codeSystem="2.16.840.1.113883.13.62"</pre> codeSystemName="1220.0 - ANZSCO - Australian and New Zealand Standard Classification of Occupations, First Edition, Revision 1" displayName="General Medical Practitioner" /> <addr use="WP"> <streetAddressLine>19 Park Tce</streetAddressLine> <city>Canberra</city> <state>ACT</state> <postalCode>2600</postalCode> <telecom use="WP" value="tel:0422222222" /> <telecom use="WP" value="mailto:annasmith@internetprovider.com.au" /> <associatedPerson> <!-- Person Name --> <name> <prefix>Dr.</prefix> <given>Anna</given> <family>SMITH</family> <!-- Entity Identifier --> <ext:asEntityIdentifier classCode="IDENT"> <ext:id assigningAuthorityName="HPI-I" root="1.2.36.1.2001.1003.0.8003610200002355" /> <ext:assigningGeographicArea classCode="PLC"> <ext:name>National Identifier</ext:name> </ext:assigningGeographicArea> </ext:asEntityIdentifier> <!-- Employment Details --> <ext:asEmployment classCode="EMP"> <!-- Position In Organisation --> <originalText>General Practitioner</originalText> </ext:code> <!-- Occupation --> <ext:jobCode code="253111" codeSystem="2.16.840.1.113883.13.62"</pre> codeSystemName="1220.0 - ANZSCO - Australian and New Zealand Standard Classification of Occupations, First Edition, Revision 1" displayName="General Medical Practitioner" /> <!-- Employment Type -->

```
<ext:jobClassCode code="FT" codeSystem="2.16.840.1.113883.5.1059"</pre>
                   codeSystemName="HL7:EmployeeJobClass" displayName="full-time" />
               <!-- Employer Organisation -->
               <ext:employerOrganization>
                   <!-- Department/Unit -->
                   <name>GP Clinic</name>
                   <asOrganizationPartOf>
                       <wholeOrganization>
                          <!-- Organisation Name -->
                          <name use="ORGB">GP Group</name>
                          <!-- Entity Identifier -->
                          <ext:asEntityIdentifier classCode="IDENT">
                              <ext:id assigningAuthorityName="HPI-0"</pre>
                                  root="1.2.36.1.2001.1003.0.8003621231166549" />
                               <ext:assigningGeographicArea classCode="PLC">
                                  <ext:name>National Identifier</ext:name>
                               </ext:assigningGeographicArea>
                           </ext:asEntityIdentifier>
                       </wholeOrganization>
                   </asOrganizationPartOf>
               </ext:employerOrganization>
           </ext:asEmployment>
           <ext:asQualifications classCode="QUAL">
               <ext:code>
                   <originalText>M.B.B.S</originalText>
               </ext:code>
           </ext:asQualifications>
       </associatedPerson>
    </associatedEntity>
</participant>
<!-- End REQUESTER -->
<!-- End CDA Header -->
<!-- Begin CDA Body -->
<component>
    <structuredBody>
       <!-- Begin Section Administrative Observations -->
       <component>
        <section>
           <templateId root="1.2.36.1.2001.1001.101.102.16080"/>
           <id root="88CDBCA4-EFD1-11DF-8DE4-E4CDDFD72085"/>
           <code code="102.16080" codeSystem="1.2.36.1.2001.1001.101" codeSystemName="NCTIS Data Components" displayName="Administrative Observations"/>
           <title>Administrative Observations</title>
           <!-- Begin Narrative text -->
           <text>
            Australian Medicare Prescriber Number
                       049960CT
                  </text>
           <!-- End Narrative text -->
           <!-- Begin REQUESTER Entitlement -->
```

```
<ext:coverage2 typeCode="COVBY">
                   <ext:entitlement classCode="COV" moodCode="EVN">
                       <ext:id assigningAuthorityName="Medicare Prescriber number" root="1.2.36.174030967.0.3" extension="049960CT"/>
                       <ext:code code="10" codeSystem="1.2.36.1.2001.1001.101.104.16047"</pre>
                           codeSystemName="NCTIS Entitlement Type Values"
                           displayName="Medicare Prescriber Number"/>
                       <ext:effectiveTime>
                        <le><low value="20050101"/>
                        <high value="20250101"/>
                       </ext:effectiveTime>
                       <ext:participant typeCode="HLD">
                           <ext:participantRole classCode="ASSIGNED">
                               <ext:id root="3ee928c0-4100-11e3-aa6e-0800200c9a66"/>
                           </ext:participantRole>
                       </ext:participant>
                   </ext:entitlement>
               </ext:coverage2>
               <!-- End REQUESTER Entitlement -->
            </section>
           </component>
           <!-- End Section Administrative Observations -->
       </structuredBody>
   </component>
   <!-- End CDA Body -->
</ClinicalDocument>
```

7 Content Data Specification - CDA Mapping

7.1 DIAGNOSTIC IMAGING REPORT

Identification

Name DIAGNOSTIC IMAGING REPORT

Metadata Type Structured Document

Identifier SD-16957

Relationships

Children

Data Type	Name	Occurrence
	DIAGNOSTIC IMAGING	11

Figure 7.1 Diagnostic Imaging Report shows a subset of the CDA R-MIM containing those classes being referred to in the CDA Mapping. This data component maps to CDA Body elements.

The Diagnostic Imaging Report is composed of a ClinicalDocument, which is the entry point into the CDA R-MIM. The ClinicalDocument is associated with the bodyChoice through the component relationship. The StructuredBody class represents a CDA document body that is comprised of one or more document sections.

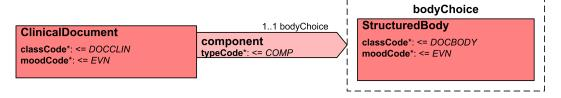


Figure 7.1. Diagnostic Imaging Report

CDA Mapping

NEHTA SCS Data Component	Data Component Definition	Card	CDA Schema Data Element	Vocab	Comments	
CDA Header Data Elements						
Diagnostic Imaging Report	An account of one or more diagnostic imaging examinations with associated results or findings.	11	ClinicalDocument			
CDA Body Level 2 Data Elements						
Diagnostic Imaging Report (Body)	See above.	11	ClinicalDocument/component/structuredBody			

Example 7.1. Diagnostic Imaging Report Body XML Fragment

```
<!-- This example is provided for illustrative purposes only. It has had no clinical validation.
While every effort has been taken to ensure that the examples are consistent with the message specification,
where there are conflicts with the written message specification or schema, the specification or schema shall be considered to take precedence -->
<ClinicalDocument xmlns="urn:hl7-org:v3"</pre>
  xmlns:ext="http://ns.electronichealth.net.au/Ci/Cda/Extensions/3.0"
  <!-- Begin CDA Header -->
  <!-- End CDA Header -->
   <!-- Begin CDA Body -->
   <component>
      <structuredBody>
         <!-- Begin DIAGNOSTIC IMAGING -->
        <!-- End DIAGNOSTIC IMAGING -->
     </structuredBody>
   </component>
  <!-- End CDA Body -->
</ClinicalDocument>
```

7.1.1 DIAGNOSTIC IMAGING

Identification

Name DIAGNOSTIC IMAGING

Metadata Type Section
Identifier S-16945

Relationships

Parent

Data Type	Name	Occurrences (child within parent)
	DIAGNOSTIC IMAGING REPORT	11

Children

Data Type	Name	Occurrence
	IMAGING EXAMINATION RESULT	1*
8	REPORTING RADIOLOGIST	11
	RELATED DOCUMENT	11

Figure 7.2 DIAGNOSTIC IMAGING shows a subset of the CDA R-MIM containing those classes being referred to in the CDA Mapping. This data component maps to CDA Body elements.

The DIAGNOSTIC IMAGING section is composed of a Section class related to its context ClinicalDocument.structuredBody through a component relationship.

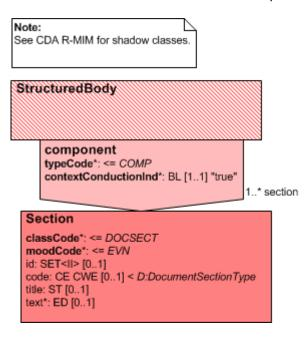


Figure 7.2. DIAGNOSTIC IMAGING

CDA Mapping

NEHTA SCS Data Component	Data Component Definition	Card	CDA Schema Data Element	Vocab	Comments			
CDA Body Level 2 Data Elements			Context: ClinicalDocument/component/structuredBody/					
DIAGNOSTIC IMAGING	Group of diagnostic imaging examination results	11	component[diag_inv]/section					
	concerning a subject of care and supporting information.		component[diag_inv]/section/title="Diagnostic Imaging"		Required CDA element. See Appendix A, CDA Narratives. See <id>for available attributes. This logical data component could not be mapped as CDA Header elements and is mapped as Clinical-Document/component/structured-</id>			
			component[diag_inv]/section/text					
DIAGNOSTIC IMAGING > Diagnostic Imaging Section Instance Identifier (Diagnostic Imaging Instance Identifier)	A globally unique identifier for each instance of a Diagnostic Imaging section.	11	component[diag_inv]/section/id	UUID This is a technical identifier that is used for system purposes such as matching. If a suitable internal key is not available, a UUID MAY be used.				
DIAGNOSTIC IMAGING > Section	NEHTA OID for type of Section.	11	component[diag_inv]/code					
Туре			component[diag_inv]/section/code/@code="101.16945"					
			component[diag_inv]/section/code/@codeSystem="1.2.36.1.2001.1001.101"					
			component[diag_inv]/section/code/@codeSystemName="NCTIS Data Components"					
			component[diag_inv]/section/code/@displayName="DIAGNOSTIC IMAGING"					
DIAGNOSTIC IMAGING > IMAGING EXAMINATION RESULT	Findings and interpretation of an imaging examination, or series of examinations.	1*	component[diag_inv]/section/IMAGING EXAMINATION RESULT					
DIAGNOSTIC IMAGING > REPORTING RADIOLOGIST	Radiologist responsible for the report.	11	component[diag_inv]/section/REPORTING RADIOLOGIST		component could not be mapped as CDA Header ele- ments and is mapped as Clinical- Document/compon-			
DIAGNOSTIC IMAGING > RELATED DOCUMENT	Information about a document of interest.	11	component[diag_inv]/section/RELATED DOCUMENT					

Example 7.2. DIAGNOSTIC IMAGING XML Fragment

```
<!-- This example is provided for illustrative purposes only. It has had no clinical validation.
While every effort has been taken to ensure that the examples are consistent with the message specification,
where there are conflicts with the written message specification or schema, the specification or schema shall be considered to take precedence -->
<ClinicalDocument xmlns="urn:hl7-org:v3"</pre>
xmlns:ext="http://ns.electronichealth.net.au/Ci/Cda/Extensions/3.0"
 <!-- Begin CDA Header -->
 <!-- End CDA Header -->
 <!-- Begin CDA Body -->
 <component>
  <structuredBody>
  <!-- Begin DIAGNOSTIC IMAGING -->
  <component typeCode="COMP">
   <section classCode="DOCSECT" moodCode="EVN">
   <!-- Diagnostic Imaging Instance Identifier -->
   <id root="50846572-EFC7-11E0-8337-65094924019B" />
   <!-- Section Type -->
   <code code="101.16945" codeSystem="1.2.36.1.2001.1001.101" codeSystemName="NCTIS Data Components" displayName="DIAGNOSTIC IMAGING" />
   <title>Diagnostic Imaging</title>
    <!-- Begin Narrative text -->
   <text>Narrative Text</text>
   <!-- End Narrative text -->
   <!-- Begin IMAGING EXAMINATION RESULT -->
   <!-- End IMAGING EXAMINATION RESULT -->
   <!-- Begin REPORTING RADIOLOGIST -->
   <!-- End REPORTING RADIOLOGIST -->
   <!-- Begin RELATED DOCUMENT -->
   <!-- End RELATED DOCUMENT -->
   </section>
  </component>
  <!-- End DIAGNOSTIC IMAGING -->
  </structuredBody>
 </component>
 <!-- End CDA Body -->
</ClinicalDocument>
```

7.1.1.1 IMAGING EXAMINATION RESULT

Identification

Name IMAGING EXAMINATION RESULT

Metadata Type Data Group Identifier DG-16145

Relationships

Parent

Data Type	Name	Occurrences (child within parent)
	DIAGNOSTIC IMAGING	1*

Children

Data Type	Name	Occurrence
	Examination Details (EXAMINATION REQUEST DETAILS)	11
	Related Images (RELATED INFORMATION)	01

Figure 7.3 IMAGING EXAMINATION RESULT shows a subset of the CDA R-MIM containing those classes being referred to in the CDA Mapping. This data component maps to CDA Body elements.

The IMAGING EXAMINATION RESULT data group is a component Section containing an Observation class. The Observation code represents Imaging Examination Result Name, methodCode represents the Imaging Modality, and targetSiteCode represents the ANATOMICAL LOCATION data elements.

Anatomical Region is represented by an Observation class related to the containing Observation (Imaging Examination Result Name) by an entryRelationship relationship. Imaging Examination Result Status is represented by an Observation class relating to the containing Observation (Imaging Examination Result Name) by an entryRelationship relationship. Examination Procedure is represented by the Act class relating to the containing Observation (Imaging Examination Result Name) by an entryRelationship relationship. Observation DateTime is represented by an Observation relating to the containing Observation (Imaging Examination Result Name) by an entryRelationship relationship.

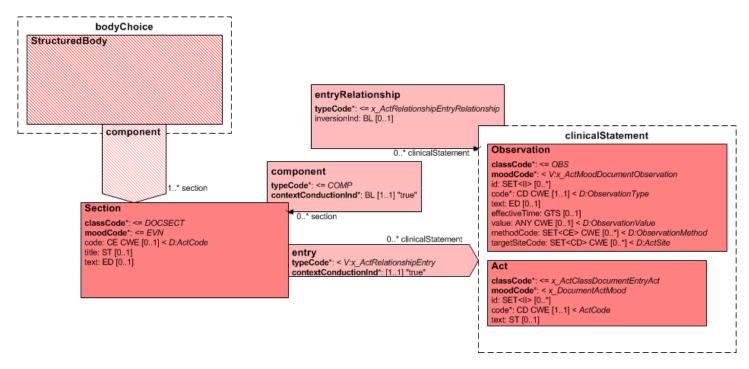


Figure 7.3. IMAGING EXAMINATION RESULT

CDA Mapping



Note

NS = In the absence of national standard code sets, the code sets used **SHALL** be registered code sets, i.e. registered through the <u>HL7 code set registration</u> procedure with an appropriate object identifier (OID), and **SHALL** be publicly available.

When national standard code sets become available, they **SHALL** be used and the non-standard code sets **SHALL** be deprecated.

NEHTA SCS Data Component	Data Component Definition	Card	CDA Schema Data Element	Vocab	Comments
CDA Body Level 2 Data Elements			Context: ClinicalDocument/component/structuredBody/component[diag_inv]/section/		
IMAGING EXAMINATION RESULT	Findings and interpretation of an imaging examination,	1*	component[img_exam]/section		
	or series of examinations.		component[img_exam]/section/title="Imaging Examination Result"		
		component[img_exam]/section/text		Required CDA element.	
					See Appendix A, CDA Narratives.
IMAGING EXAMINATION RESULT > Imaging Examination Result Instance Identifier	A globally unique identifier for each instance of an Imaging Examination Result observation.	11	component[img_exam]/section/id	UUID This is a technical identifier that is used for system purposes such as matching. If a suitable internal key is not available, a UUID MAY be used.	See <id>for available attributes.</id>
IMAGING EXAMINATION RESULT >	The NEHTA OID for the Imaging Examination Result	11	component[img_exam]/section/code		
Detailed Clinical Model Identifier concept	concept represented by this Detailed Clinical Model.		component[img_exam]/section/@code="102.16145"		Required CDA element. See Appendix A, CDA Narratives. See <id> for avail-</id>
			component[img_exam]/section/@codeSystem="1.2.36.1.2001.1001.101"		
		component[img_exam]/section/@codeSystemName="NCTIS Data Components"			
			component[img_exam]/section/@displayName="Imaging Examination Result"		

¹ http://www.hl7.org/oid/index.cfm?ref=footer

NEHTA SCS Data Compon-	Pota Component Polinition	Card	CDA Schema Data Element	Vocab	Commonto			
ent	Data Component Definition	Caru	CDA Schema Data Element	Vocab	Comments			
CDA Body Level 3 Data Elements			Context: ClinicalDocument/component/structuredBody/component[diag_inv]/section/component[img_exam]/section/					
IMAGING EXAMINATION RESULT >	Identification of the imaging examination or procedure	11	entry[img_exam_res]/observation					
Examination Result Name (Imaging Examination Result Name)	performed, typically including modality and anatomical location (including laterality).		entry[img_exam_res]/observation/@classCode="OBS"		See <code> for available attributes exam_res]/observatior See <code> for available attributes This logical NEHTA* data component had no mapping to CDA* The cardinality of this component propagates to its children. If the anatomical region is known but the exact anatomical locations are not, the region SHALL be recorded in both Anatomical Region and Name of Location (Anatomical Location Name). This logical NEHTA*</code></code>			
·	-		entry[img_exam_res]/observation/@moodCode="EVN"					
		that is used for poses such a a suitable into available, a L	UUID This is a technical identifier that is used for system purposes such as matching. If a suitable internal key is not available, a UUID MAY be used.	ment. See <id> for avail-</id>				
			entry[img_exam_res]/observation/code	NS	See <code> for available attributes.</code>			
CDA Body Level 3 Data Elements			Context: ClinicalDocument/component/structuredBody/component[diag_inv]/section/component[img_exam]/section/entry[img_exam_res]/observation					
IMAGING EXAMINATION RESULT > Modality (Imaging Modality)	The imaging method used to perform the examination.	11	methodCode	NS	See <code> for available attributes.</code>			
IMAGING EXAMINATION RESULT > Anatomical Site (ANATOMICAL LOCATION)	Details about the anatomical locations to which this examination result refers.	1*	n/a	Each instance of Anatomical Site (ANATOMICAL LOCATION) SHALL contain exactly one instance of SPECIFIC LOCATION or exactly one instance of Description (Anatomical Location Description). Anatomical Region and Name of Location (Anatomical Location Name) use different code systems so an implementation SHOULD use an equivalent code to the region value in Name of Location (Anatomical Location Name).	this component propagates to its children. If the anatomical region is known but the exact anatomical locations are not, the region SHALL be recorded in both Anatomical Region and Name of Location (Anatomical Location			
IMAGING EXAMINATION RESULT > Anatomical Site (ANATOMICAL LOCA- TION) > SPECIFIC LOCATION	Specific and identified anatomical location.	01	n/a		This logical NEHTA data component has no mapping to CDA. The cardinality of this component propagates to its children.			

NEHTA SCS Data Component	Data Component Definition	Card	CDA Schema Data Element	Vocab	Comments
IMAGING EXAMINATION RESULT > Anatomical Site (ANATOMICAL LOCA-TION) > SPECIFIC LOCATION > Name of Location (Anatomical Location Name)	The name of the anatomical location.	11	targetSiteCode	SNOMED CT-AU: • 32570061000036105 Body structure foundation reference set	See <code> for available attributes.</code>
IMAGING EXAMINATION RESULT >	The laterality of the anatomical location.	01	targetSiteCode/qualifier		
Anatomical Site (ANATOMICAL LOCA- TION) > SPECIFIC LOCATION > Side			targetSiteCode/qualifier/name	SNOMED CT-AU: See <code> for available attributes. Body structure founda-</code>	
			targetSiteCode/qualifier/name/@code="78615007" targetSiteCode/qualifier/name/@codeSystem="2.16.840.1.113883.6.96" targetSiteCode/qualifier/name/@codeSystemName="SNOMED CT-AU" targetSiteCode/qualifier/name/@displayName="with laterality"		
		targetSiteCode/qualifier/value:CD	32570611000036103 Laterality reference set There SHALL be at most one value of Side for each instance of IMAGING EXAM-		
IMAGING EXAMINATION RESULT > Anatomical Site (ANATOMICAL LOCA-TION) > Description (Anatomical Location Description)	Description of the anatomical location.	01	targetSiteCode/ originalText		

NEHTA SCS Data Component	Data Component Definition	Card	CDA Schema Data Element	Vocab	Comments
IMAGING EXAMINATION RESULT >	Region of body (e.g. head, lower limb) that includes	01	entryRelationship[region]/@typeCode="SUBJ"		
Anatomical Region	the anatomical locations of interest (e.g. jaw, foot).		entryRelationship[region]/observation		
		entryRelationship[region]/observation/@classCode="OBS"			
			entryRelationship[region]/observation/@moodCode="EVN"		
			entryRelationship[region]/observation/id	UUID	Optional CDA ele-
				This is a technical identifier that is used for system purposes such as matching. If a suitable internal key is not available, a UUID MAY be used.	ment. See <id> for available attributes.</id>
			entryRelationship[region]/observation/code		
			entryRelationship[region]/observation/code/@code="103.17009"		
			entryRelationship[region]/observation/code/@codeSystem="1.2.36.1.2001.1001.101"		
			entryRelationship[region]/observation/code/@codeSystemName="NCTIS Data Components"		
			entryRelationship[region]/observation/code/@displayName="Anatomical Region"		
			entryRelationship[region]/observation/value:CD	NCTIS: Admin Codes - Anatomical Region	See <code> for available attributes.</code>
				The value of this element SHALL subsume all of the anatomical locations identified in Anatomical Site (ANATOMICAL LOCATION) (targetSiteCode and target-SiteCode/originalText).	This is not clinical information. It is to aggregate for indexing or reporting purposes the information contained in Anatomical Site (ANATOMICAL LOCATION).

NEHTA SCS Data Component	Data Component Definition	Card	CDA Schema Data Element	Vocab	Comments
IMAGING EXAMINATION RESULT >	The status of the examination result as a whole.	11	entryRelationship[res_stat]/@typeCode="COMP"		
Overall Result Status (Imaging Examination Result Status)			entryRelationship[res_stat]/observation		
,			entryRelationship[res_stat]/observation/@classCode="OBS"		
			entryRelationship[res_stat]/observation/@moodCode="EVN"		
			entryRelationship[res_stat]/observation/id	UUID This is a technical identifier that is used for system purposes such as matching. If a suitable internal key is not available, a UUID MAY be used.	Optional CDA element. See <id> for available attributes.</id>
			entryRelationship[res_stat]/observation/code		
			entryRelationship[res_stat]/observation/code/@code="308552006"		
			entryRelationship[res_stat]/observation/code/@codeSystem="2.16.840.1.113883.6.96"		
			entryRelationship[res_stat]/observation/code/@codeSystemName="SNOMED CT-AU"		
			entryRelationship[res_stat]/observation/code/@displayName="report status"		
			entryRelationship[res_stat]/observation/value:CD	HL7: Result Status	See <code> for available attributes.</code>
IMAGING EXAMINATION RESULT > Examination Details (EXAMINATION REQUEST DETAILS)	Details concerning a single requested examination.	11	See: Examination Details (EXAMINATION REQUEST DETAILS)		

NEHTA SCS Data Component	Data Component Definition	Card	CDA Schema Data Element	Vocab	Comments
IMAGING EXAMINATION RESULT >	Additional details of imaging examination methodology followed.	11	entryRelationship[exam_proc]/@typeCode="REFR"		
Examination Procedure			entryRelationship[exam_proc]/act		
			entryRelationship[exam_proc]/act/@classCode="ACT"		
			entryRelationship[exam_proc]/act/@moodCode="EVN"		
			entryRelationship[exam_proc]/act/id	UUID This is a technical identifier that is used for system purposes such as matching. If a suitable internal key is not available, a UUID MAY be	Optional CDA element. See <id> for available attributes.</id>
				used.	
			entryRelationship[exam_proc]/act/code		
			entryRelationship[exam_proc]/act/code/@code="105.16633"		
			entryRelationship[exam_proc]/act/code/@codeSystem="1.2.36.1.2001.1001.101"		
			entryRelationship[exam_proc]/act/code/@codeSystemName="NCTIS Data Components"		
			entryRelationship[exam_proc]/act/code/@displayName="Examination Procedure"		
			entryRelationship[exam_proc]/act/text:ST		
IMAGING EXAMINATION RESULT > Observation DateTime	Date, and optionally time, when an observation is clinically significant to the condition of the subject of the observation.	11	entryRelationship[res_date]/@typeCode="COMP"		Observation Date-
Observation Date time			entryRelationship[res_date]/observation		Time is mapped to Imaging Examination Result DateTime and retains the original oid and displayName of that concept for backwards compatib- ility.
			entryRelationship[res_date]/observation/@classCode="OBS"		
			entryRelationship[res_date]/observation/@moodCode="EVN"		
			entryRelationship[res_date]/observation/code		
			entryRelationship[res_date]/observation/code/@code="103.16589"		
			entryRelationship[res_date]/observation/code/@codeSystem="1.2.36.1.2001.1001.101"		
			entryRelationship[res_date]/observation/code/@codeSystemName="NCTIS Data Components"		
			entryRelationship[res_date]/observation/code/@displayName="Imaging Examination Result DateTime"		
			entryRelationship[res_date]/observation/ effectiveTime	This element will hold the same value as EXAMINA-TION REQUEST DETAILS > IMAGE DETAILS > Image DateTime (entryRelation-ship[exam_req]/act/entryRelationship[img_det]/observation/effectiveTime)	See <time> for available attributes.</time>

NEHTA SCS Data Component	Data Component Definition	Card	CDA Schema Data Element	Vocab	Comments
IMAGING EXAMINATION RESULT > Related Images (RELATED INFORMATION)	A link to, or identifier of, information of interest.	01	See: Related Images (RELATED INFORMATION)		

Example 7.3. IMAGING EXAMINATION RESULT XML Fragment

<!-- This example is provided for illustrative purposes only. It has had no clinical validation.

```
While every effort has been taken to ensure that the examples are consistent with the message specification,
where there are conflicts with the written message specification or schema, the specification or schema shall be considered to take precedence -->
<ClinicalDocument xmlns="urn:hl7-org:v3"</pre>
xmlns:ext="http://ns.electronichealth.net.au/Ci/Cda/Extensions/3.0"
<!-- Begin CDA Header -->
<!-- End CDA Header -->
<!-- Begin CDA Body -->
<component>
 <structuredBody>
  <!-- Begin DIAGNOSTIC IMAGING -->
  <component typeCode="COMP">
   <section classCode="DOCSECT" moodCode="EVN">
    <!-- Begin IMAGING EXAMINATION RESULT -->
    <component typeCode="COMP">
     <section classCode="DOCSECT" moodCode="EVN">
     <!-- Imaging Examination Result Instance Identifier -->
     <id root="50006572-EFC7-11E0-8337-65094924019B" />
     <!-- Detailed Clinical Model Identifier -->
     <code code="102.16145" codeSystem="1.2.36.1.2001.1001.101" codeSystemName="NCTIS Data Components" displayName="Imaging Examination Result"/>
     <title>Imaging Examination Result</title>
     <!-- Begin Narrative Text -->
     <text>
      <theads</pre>
        Imaging Examination
         Modality
         Status
         Anatomical Location
         Examination Procedure
         Date of Image
        </thead>
       Chest X-ray
         x-ray
         Left. Chest
         >Final results; results stored and verified. Can only be changed with a corrected result.
         20th October 2013
        </text>
```

```
<!-- End Narrative Text -->
<entry typeCode="COMP">
<observation classCode="OBS" moodCode="EVN">
 <!-- ID is used for system purposes such as matching -->
 <id root="D3C0BC62-F08D-11E0-A994-06864824019B"/>
 <!-- Begin Examination Result Name (Imaging Examination Result Name) -->
 <code code="399208008" codeSystem="2.16.840.1.113883.6.96" codeSystemName="SNOMED CT-AU" displayName="chest x-ray"/>
 <!-- End Examination Result Name (Imaging Examination Result Name) -->
 <!-- Begin Modality (Imaging Modality) -->
 <methodCode code="363680008" codeSystem="2.16.840.1.113883.6.96" codeSystemName="SNOMED CT-AU" displayName="x-ray" />
 <!-- End Modality (Imaging Modality) -->
 <!-- Anatomical Site (ANATOMICAL LOCATION) :: Examples provided of all three allowed variants. These variants are mutually exclusive -->
 <!-- Begin Anatomical Site (ANATOMICAL LOCATION) :: Example with complete SPECIFIC LOCATION -->
 <!-- Begin SPECIFIC LOCATION -->
 <!-- Name of Location (Anatomical Location Name) -->
 <targetSiteCode code="51185008" codeSystem="2.16.840.1.113883.6.96" codeSystemName="SNOMED CT-AU" displayName="thorax">
  <!-- Begin Side -->
   <qualifier>
   <name code="78615007" codeSystem="2.16.840.1.113883.6.96" codeSystemName="SNOMED CT-AU" displayName="with laterality" />
   <value code="7771000" codeSystem="2.16.840.1.113883.6.96" codeSystemName="SNOMED CT-AU" displayName="left"</pre>
   xsi:tvpe="CD" />
   </qualifier>
  <!-- End Side -->
 </targetSiteCode>
 <!-- End SPECIFIC LOCATION -->
 <!-- End Anatomical Site (ANATOMICAL LOCATION) :: Example with complete SPECIFIC LOCATION -->
 <!-- Begin Anatomical Site (ANATOMICAL LOCATION) :: Example with partial SPECIFIC LOCATION -->
 <!-- Begin SPECIFIC LOCATION -->
 <!-- Name of Location (Anatomical Location Name) -->
 <targetSiteCode code="51185008" codeSystem="2.16.840.1.113883.6.96" codeSystemName="SNOMED CT-AU" displayName="thorax" />
 <!-- End SPECIFIC LOCATION -->
 <!-- End Anatomical Site (ANATOMICAL LOCATION) :: Example with partial SPECIFIC LOCATION -->
 <!-- Begin Anatomical Site (ANATOMICAL LOCATION) :: Example with Description -->
 <targetSiteCode>
  <!-- Description (Anatomical Location Description) -->
  <originalText>Chest/Thorax</originalText>
 </targetSiteCode>
 <!-- End SPECIFIC LOCATION -->
 <!-- End Anatomical Site (ANATOMICAL LOCATION) :: Example with Description -->
  <!-- Begin Anatomical Region -->
 <entryRelationship typeCode="SUBJ">
   <observation classCode="OBS" moodCode="EVN">
   <!-- ID is used for system purposes such as matching -->
   <id root="9dc9d8e8-36cd-4532-b860-bd12e9f00954"/>
   <code code="103.17009" codeSystem="1.2.36.1.2001.1001.101"</pre>
    codeSystemName="NCTIS Data Components"
    displayName="Anatomical Region"/>
   <value code="3" codeSystem="1.2.36.1.2001.1001.101.104.17008"</pre>
    codeSystemName="NCTIS Anatomical Region Values"
    displayName="Chest"
    xsi:type="CD" />
   </observation>
  </entryRelationship>
  <!-- End Anatomical Region -->
```

```
<!-- Begin Overall Result Status (Overall Imaging Examination Result Status) -->
         <entryRelationship typeCode="COMP">
         <observation classCode="OBS" moodCode="EVN">
          <!-- ID is used for system purposes such as matching -->
          <id root="CCF0D55C-EFD0-11DF-BEA2-A6CCDFD72085"/>
          <code code="308552006" codeSystem="2.16.840.1.113883.6.96"</pre>
           codeSystemName="SNOMED CT-AU"
           displayName="report status"/>
          <value code="F" codeSystem="2.16.840.1.113883.12.123"</pre>
           codeSystemName="HL7 Result Status"
           displayName="Final results; results stored and verified. Can only be changed with a corrected result."
           xsi:type="CD" />
         </observation>
         </entryRelationship>
         <!-- End Overall Result Status (Overall Imaging Examination Result Status) -->
         <!-- Begin Examination Details (EXAMINATION REQUEST DETAILS) -->
         <!-- End Examination Details (EXAMINATION REQUEST DETAILS) -->
         <!-- Begin Examination Procedure -->
         <entryRelationship typeCode="REFR">
         <act classCode="ACT" moodCode="EVN">
          <id root="D1EEE286-F093-11E0-9BC8-508D4824078B" />
          <code code="105.16633" codeSystem="1.2.36.1.2001.1001.101" codeSystemName="NCTIS Data Components" displayName="Examination Procedure" />
          <text>The examination was carried out using the particular procedure.</text>
         </entryRelationship>
         <!-- End Examination Procedure -->
         <!-- Begin Observation DateTime -->
         <entryRelationship typeCode="COMP">
         <observation classCode="OBS" moodCode="EVN">
          <code code="103.16589" codeSystem="1.2.36.1.2001.1001.101" codeSystemName="NCTIS Data Components" displayName="Imaging Examination Result DateTime"/>
          <effectiveTime value="201310201235+1000"/>
         </observation>
         </entryRelationship>
         <!-- End Observation DateTime -->
         <!-- Begin Related Images (RELATED INFORMATION) -->
        <!-- End Related Images (RELATED INFORMATION) -->
       </observation>
      </entry>
     </section>
    </component>
     <!-- End IMAGING EXAMINATION RESULT -->
   </section>
  </component>
  <!-- End DIAGNOSTIC IMAGING -->
 </structuredBody>
 </component>
<!-- End CDA Body -->
</ClinicalDocument>
```

7.1.1.1 Examination Details (EXAMINATION REQUEST DETAILS)

Identification

Name Examination Details (EXAMINATION REQUEST DETAILS)

Metadata Type Data Group
Identifier DG-16511

Relationships

Parent

Data Type	Name	Occurrences (child within parent)
	IMAGING EXAMINATION RESULT	11

Figure 7.4 Examination Details (EXAMINATION REQUEST DETAILS) shows a subset of the CDA R-MIM containing those classes being referred to in the CDA Mapping. This data component maps to CDA Body elements.

The Examination Details (EXAMINATION REQUEST DETAILS) data group maps to a component Act of a containing Observation. The Image Details are mapped to a component Act whose effective Time is the Image Date Time.

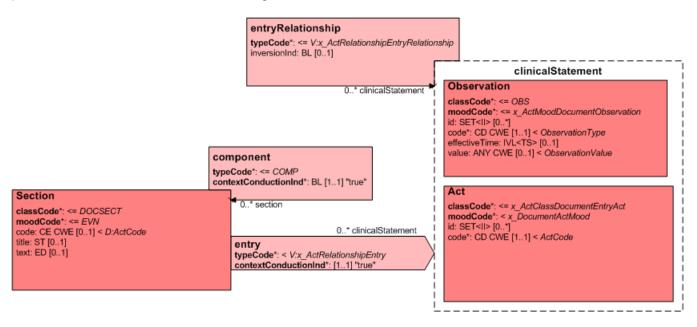


Figure 7.4. Examination Details (EXAMINATION REQUEST DETAILS)

CDA Mapping

NEHTA SCS Data Component	Data Component Definition	Card	CDA Schema Data Element	Vocab	Comments
CDA Body Level 3 Data Elements			$Context: Clinical Document/component/structured Body/component[diag_inv]/section/component[img_example for the component for the compone$	am]/section/entry[img_ex	am_res]/observation/
	Details concerning a single requested examination.	11	entryRelationship[exam_req]/@typeCode="SUBJ"		
REQUEST DETAILS)			entryRelationship[exam_req]/@inversionInd="true"		
			entryRelationship[exam_req]/act		
			entryRelationship[exam_req]/act/@classCode="ACT"		
			entryRelationship[exam_req]/act/@moodCode="EVN"		
			entryRelationship[exam_req]/act/code		
			entryRelationship[exam_req]/act/code/@code="102.16511"		
			entryRelationship[exam_req]/act/code/@codeSystem="1.2.36.1.2001.1001.101"		
			entryRelationship[exam_req]/act/code/@codeSystemName="NCTIS Data Components"		
			entryRelationship[exam_req]/act/code/@displayName="Examination Request Details"		
Examination Details (EXAMINATION	Images referred to, or provided, to assist clinical understanding of the examination.	11	entryRelationship[exam_req]/act/entryRelationship[img_det]/@typeCode="COMP"		
REQUEST DETAILS) > IMAGE DE- TAILS			entryRelationship[exam_req]/act/entryRelationship[img_det]/observation		
			entryRelationship[exam_req]/act/entryRelationship[img_det]/observation/@classCode="OBS"		
			entryRelationship[exam_req]/act/entryRelationship[img_det]/observation/@moodCode="EVN"		
			entryRelationship[exam_req]/act/entryRelationship[img_det]/observation/code		
			entryRelationship[exam_req]/act/entryRelationship[img_det]/observation/code/@code="102.16515"		
			entryRelationship[exam_req]/act/entryRelationship[img_det]/observation/code/@codeSystem="1.2.36.1.2001.1001.101"		
			entryRelationship[exam_req]/act/entryRelationship[img_det]/observation/code/@codeSystemName="NC-TIS Data Components"		
			entryRelationship[exam_req]/act/entryRelationship[img_det]/observation/code/@displayName="Image Details"		
Examination Details (EXAMINATION REQUEST DETAILS) > IMAGE DETAILS > Image DateTime	Date, and optionally time, the imaging examination was performed.	11	entryRelationship[exam_req]/act/entryRelationship[img_det]/observation/effectiveTime		See <time> for available attributes.</time>

Example 7.4. Examination Details (EXAMINATION REQUEST DETAILS) XML Fragment

```
<!-- This example is provided for illustrative purposes only. It has had no clinical validation.
While every effort has been taken to ensure that the examples are consistent with the message specification,
where there are conflicts with the written message specification or schema, the specification or schema shall be considered to take precedence -->
<ClinicalDocument xmlns="urn:hl7-org:v3"</pre>
xmlns:ext="http://ns.electronichealth.net.au/Ci/Cda/Extensions/3.0"
 <!-- Begin CDA Header -->
 <!-- End CDA Header -->
 <!-- Begin CDA Body -->
 <component>
  <structuredBody>
   <!-- Begin DIAGNOSTIC IMAGING -->
   <component typeCode="COMP">
   <section classCode="DOCSECT" moodCode="EVN">
     <!-- Begin IMAGING EXAMINATION RESULT -->
     <component typeCode="COMP">
      <section classCode="DOCSECT" moodCode="EVN">
       <entry typeCode="COMP">
        <observation classCode="OBS" moodCode="EVN">
         <!-- Begin EXAMINATION REQUEST DETAILS -->
         <entryRelationship inversionInd="true" typeCode="SUBJ">
          <act classCode="ACT" moodCode="EVN">
          <code code="102.16511" codeSystem="1.2.36.1.2001.1001.101" codeSystemName="NCTIS Data Components" displayName="Examination Request Details" />
          <!-- Begin IMAGE DETAILS -->
           <entryRelationship typeCode="COMP">
            <observation classCode="OBS" moodCode="EVN">
            <code code="102.16515" codeSystem="1.2.36.1.2001.1001.101" codeSystemName="NCTIS Data Components" displayName="Image Details" />
            <!-- Begin Image DateTime -->
            <effectiveTime value="201012141120+1000"/>
             <!-- End Image DateTime -->
            </observation>
           </entryRelationship>
          <!-- End IMAGE DETAILS -->
         </entryRelationship>
         <!-- End EXAMINATION REQUEST DETAILS -->
        </observation>
      </entry>
      </section>
     </component>
```

7.1.1.1.2 Related Images (RELATED INFORMATION)

Identification

Name Related Images (RELATED INFORMATION)

Metadata Type Data Group
Identifier DG-16692

Relationships

Parent

Data Type	Name	Occurrences (child within parent)
	IMAGING EXAMINATION RESULT	01

Figure 7.5 Related Images (RELATED INFORMATION) shows a subset of the CDA R-MIM containing those classes being referred to in the CDA Mapping. This data component maps to CDA Body elements.

The Related Images (RELATED INFORMATION) data group is represented by an Act class related to the enclosing Observation by an entryRelationship. Image Location (Target) is represented by an externalAct that is related to the enclosing Act by a reference relationship that represents Link Nature.

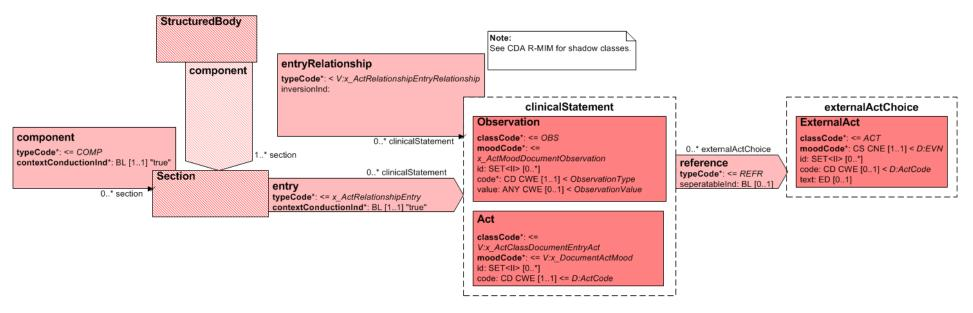


Figure 7.5. Related Images (RELATED INFORMATION)

CDA Mapping

NEHTA SCS Data Component	Data Component Definition	Card	CDA Schema Data Element	Vocab	Comments
CDA Body Level 3 Data Elements			Context: ClinicalDocument/component/structuredBody/component[diag_inv]/section/compo	nent[img_exam]/section/entr	/[img_exam_res]/observation/
Related Images (RELATED INFORM-	A link to, or identifier of, information of interest.	01	entryRelationship[img_loc]/@typeCode="COMP"		
ATION)			entryRelationship[img_loc]/act		
			entryRelationship[img_loc]/act/@classCode="ACT"		
			entryRelationship[img_loc]/act/@moodCode="EVN"		
			entryRelationship[img_loc]/act/id	UUID This is a technical identifier that is used for system purposes such as matching. If a suitable internal key is not available, a UUID MAY be used.	See <id> for available attributes.</id>
			entryRelationship[img_loc]/act/code		
			entryRelationship[img_loc]/act/code/@code="102.16692"		
			entryRelationship[img_loc]/act/code/@codeSystem="1.2.36.1.2001.1001.101"		
			entryRelationship[img_loc]/act/code/@codeSystemName="NCTIS Data Components"		
			entryRelationship[img_loc]/act/code/@displayName="Related Information"		
Related Images (RELATED INFORMA-	The general semantic category of the relationship	11	entryRelationship[img_loc]/act/reference[img]		
TION) > Link Nature	between this instance of this Detailed Clinical Model (DCM), i.e. the source, and the target DCM instance		entryRelationship[img_loc]/act/reference[img]/seperatableInd/@value="true"		
	or target document.		entryRelationship[img_loc]/act/reference[img]/@typeCode="REFR"		LINK-A0 ("is related to") is mapped to typeCode="RE-FR".
Related Images (RELATED INFORMA-	The 'linked to' or identified information.	11	entryRelationship[img_loc]/act/reference[img]/externalAct		
TION) > Image Location (Target)			entryRelationship[img_loc]/act/reference[img]/externalAct/@classCode="ACT"		
			entryRelationship[img_loc]/act/reference[img]/externalAct/@moodCode="EVN"		
			entryRelationship[img_loc]/act/reference[img]/externalAct/text		If a URL is referenced, then the link SHALL also be present in the corresponding CDA narrative inside a linkHtml> element.

Example 7.5. Related Images (RELATED INFORMATION) XML Fragment

<!-- This example is provided for illustrative purposes only. It has had no clinical validation. While every effort has been taken to ensure that the examples are consistent with the message specification, where there are conflicts with the written message specification or schema, the specification or schema shall be considered to take precedence --> <ClinicalDocument xmlns="urn:hl7-org:v3" xmlns:ext="http://ns.electronichealth.net.au/Ci/Cda/Extensions/3.0" <!-- Begin CDA Header --> <!-- End CDA Header --> <!-- Begin CDA Body --> <structuredBody> <!-- Begin DIAGNOSTIC IMAGING --> <component typeCode="COMP"> <section classCode="DOCSECT" moodCode="EVN"> <!-- Begin IMAGING EXAMINATION RESULT --> <component typeCode="COMP"> <section classCode="DOCSECT" moodCode="EVN"> <!-- Begin Narrative Text --> <text> <!-- Example with a URL as the URI of Image Location (Target) --> <linkHtml href="http://imagefoo.html">Image Set Location</linkHtml> </paragraph> </text> <!-- End Narrative Text --> <entry typeCode="COMP"> <observation classCode="OBS" moodCode="EVN"> <!-- Begin RELATED INFORMATION --> <entryRelationship typeCode="COMP"> <act classCode="ACT" moodCode="EVN"> <!-- Technical Identifier to uniquely identify this act --> <id root="31c45290-2883-11e2-81c1-0800000c9a67" /> <code code="102.16692" codeSystem="1.2.36.1.2001.1001.101" codeSystemName="NCTIS Data Components" displayName="Related Information" /> <!-- Begin Link Nature --> <reference typeCode="REFR"> <seperatableInd value="true" /> <!-- End Link Nature --> <!-- Begin Image Location (Target) --> <externalAct classCode="ACT" moodCode="EVN"> <text>

</ClinicalDocument>

```
<!-- Example with a URL as the URI -->
            <reference value="http://imagefoo.html" />
           </text>
          </externalAct>
          <!-- End Image Location (Target) -->
         </reference>
        </act>
       </entryRelationship>
       <!-- End RELATED INFORMATION -->
      </observation>
     </entry>
    </section>
    </component>
   <!-- End IMAGING EXAMINATION RESULT -->
  </component>
 <!-- End DIAGNOSTIC IMAGING -->
 </structuredBody>
</component>
<!-- End CDA Body -->
```

7.1.1.2 REPORTING RADIOLOGIST

Identification

Name REPORTING RADIOLOGIST

Metadata Type Data Group Identifier DG-10296

Relationships

Parent

Data Type	Name	Occurrences (child within parent)
	DIAGNOSTIC IMAGING	11

Figure 7.6 REPORTING RADIOLOGIST shows a subset of the CDA R-MIM containing those classes being referred to in the CDA Mapping. This data component maps to CDA Body elements.

The REPORTING RADIOLOGIST data group instantiated as PERSON is represented by the author participation of the AssignedAuthor Person relationship. The entity identifier of the participant is mapped to the EntityIdentifier class (Australian CDA extension).

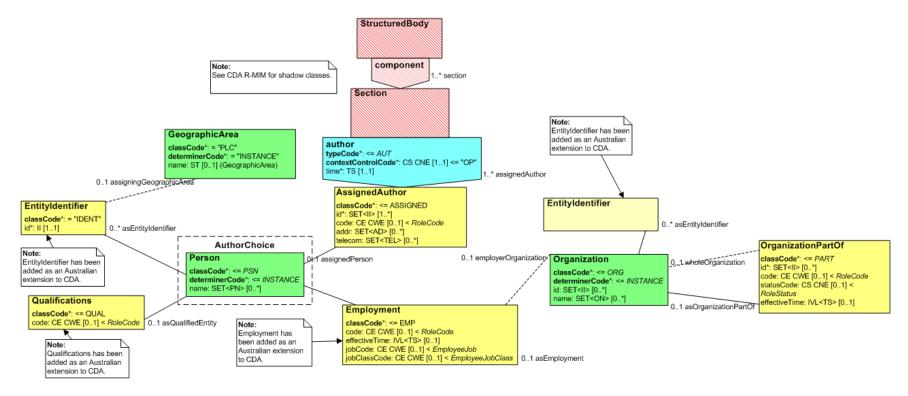


Figure 7.6. REPORTING RADIOLOGIST

Figure 7.7 REPORTING RADIOLOGIST - Entitlement shows a subset of the CDA R-MIM containing those classes being referred to in the CDA Mapping. This data component maps to CDA Body elements.

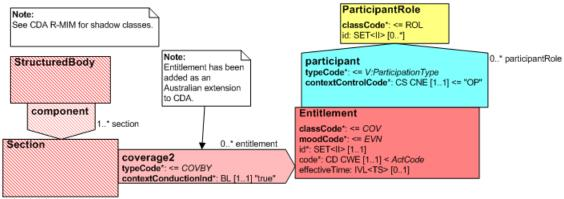


Figure 7.7. REPORTING RADIOLOGIST - Entitlement

CDA Mapping

NEHTA SCS Data Component	Data Component Definition	Card	CDA Schema Data Element	Vocab	Comments				
CDA Body Level 2 Data Elements	DA Body Level 2 Data Elements Context: ClinicalDocument/component/structuredBody/component[diag_inv]/section/								
REPORTING RADIOLOGIST	Radiologist responsible for the report.	11	author		This logical data component could not be mapped to CDA Header elements and is instead mapped as a child of DIAGNOSTIC IMAGING.				
REPORTING RADIOLOGIST > Participation Period	The time interval during which the participation in the health care event occurred.	01	author/time	Although the definition of this element states that it is a time interval, the following applies: "The end of the participation period of a [Author] participation is the time associated with the completion of editing the content" Thus only the end time need be recorded.	Required CDA element.				
REPORTING RADIOLOGIST > Participation Type	The categorisation of the nature of the participant's involvement in the healthcare event described by this participation.	11	n/a	Participation Type SHALL have an implementation-specific value equivalent to "Reporting Radiologist".	Not mapped directly; encompassed implicitly in author/@typeCode ="AUT" (optional, fixed value).				
n/a	n/a	11	author/assignedAuthor/id	UUID This is a technical identifier that is used for system purposes such as matching. If a suitable internal key is not available, a UUID MAY be used.	Required CDA element.				

NEHTA SCS Data Component	Data Component Definition	Card	CDA Schema Data Element	Vocab	Comments
REPORTING RADIOLOGIST > Role	The involvement or role of the participant in the related action from a healthcare perspective rather than the specific participation perspective.	11	author/assignedAuthor/ code	Role SHOULD have a value chosen from 1220.0 - ANZSCO - Australian and New Zealand Standard Classification of Occupations, First Edition, Revision 1 [ABS2009]. However, if a suitable value in this set cannot be found, then any code set that is both registered with HL7 and publicly available MAY be used.	
REPORTING RADIOLOGIST > Participant	Details pertinent to the identification of an individual or organisation or device that has participated in a healthcare event/encounter/clinical interaction.	11	author/assignedAuthor/assignedPerson		
REPORTING RADIOLOGIST > Participant > Entity Identifier	A number or code issued for the purpose of identifying a participant within a healthcare context.	1*	author/assignedAuthor/assignedPerson/ <entity identifier=""></entity>	The value of one Entity Identifier SHALL be an Australian HPI-I.	See common pattern: Entity Identifier.
REPORTING RADIOLOGIST > Participant > Address	The description of a location where an entity is located or can be otherwise reached or found and a description of the purpose for which that address is primarily used by that entity.	0*	author/assignedAuthor/ <address></address>	AUSTRALIAN OR INTER- NATIONAL ADDRESS SHALL be instantiated as an AUSTRALIAN AD- DRESS. Address Purpose (ad- dr/@use) SHALL be set to Business (see AS 5017-2006: Health Care Client Identifier Address Purpose).	See common pattern: Address.
REPORTING RADIOLOGIST > Participant > Electronic Communication Detail	The electronic communication details of entities.	0*	author/assignedAuthor/ <electronic communication="" detail=""></electronic>	Electronic Communication Usage Code (telecom/@use) SHALL be set to Workplace (see HL7: Telecommunication-AddressUse).	See common pattern: Electronic Communica- tion Detail.
REPORTING RADIOLOGIST > Participant > Person or Organisation or Device	Represents a choice to be made at run-time between PERSON, ORGANISATION or DEVICE.	11	n/a	PERSON OR ORGAN- ISATION OR DEVICE SHALL be instantiated as a PERSON.	This logical NEHTA data component has no mapping to CDA. The cardinality of this component propagates to its children.

NEHTA SCS Data Component	Data Component Definition	Card	CDA Schema Data Element	Vocab	Comments
REPORTING RADIOLOGIST > Participant > Person or Organisation or Device > Person	An individual who is in the role of healthcare provider, who uses or is a potential user of a healthcare service, or is in some way related to, or a representative of, a subject of care (patient).	11	n/a		Not mapped directly; encompassed implicitly in author/assignedAuthor/assignedPerson.
REPORTING RADIOLOGIST > Participant > Person or Organisation or Device > Person > Person Name	The appellation by which an individual may be identified separately from any other within a social context.	1*	author/assignedAuthor/assignedPerson/ <person name=""></person>		See common pattern: Person Name.
REPORTING RADIOLOGIST > Participant > Person or Organisation or Device > Person > Employment Detail	A person's occupation and employer.	11	author/assignedAuthor/assignedPerson/ <employment></employment>		See common pattern: Employment.
CDA Body Level 3 Data Elements			Context: ClinicalDocument/component/structuredBody/component[diag_inv]/section/		
REPORTING RADIOLOGIST > Parti-	The entitlement or right of a participant to act in a given capacity (as defined by Entitlement Type) within a healthcare context.	0*	ext:coverage2/@typeCode="COVBY"		
cipant > Entitlement			ext:coverage2/ext:entitlement		
			ext:coverage2/ext:entitlement/@classCode="COV"		
			ext:coverage2/ext:entitlement/@moodCode="EVN"		
			ext:coverage2/ext:entitlement/ext:participant/@typeCode="HLD"		
			ext:coverage2/ext:entitlement/ext:participant/ext:participantRole/@classCode="ASSIGNED"		
			ext:coverage2/ext:entitlement/ext:participant/ext:participantRole/ext:id	UUID This is a technical identifier that is used for system purposes such as matching. If a suitable internal key is not available, a UUID MAY be used.	This SHALL hold the same value as author/assignedAuthor/id.
REPORTING RADIOLOGIST > Participant > Entitlement > Entitlement Number	A number or code issued for the purpose of identifying the entitlement or right of a participant to act in a given capacity (as defined by Entitlement Type) within a healthcare context.	11	ext:coverage2/ext:entitlement/ext:id		See <id> for available attributes.</id>
REPORTING RADIOLOGIST > Participant > Entitlement > Entitlement Type	The description of the scope of an entitlement.	11	ext:coverage2/ext:entitlement/ext:code	NCTIS: Admin Codes - Entitlement Type	
REPORTING RADIOLOGIST > Participant > Entitlement > Entitlement Validity Duration	The time interval for which an entitlement is valid.	01	ext:coverage2/ext:entitlement/ext:effectiveTime		See <time> for available attributes.</time>

NEHTA SCS Data Component	Data Component Definition	Card	CDA Schema Data Element	Vocab	Comments		
CDA Body Level 2 Data Elements	CDA Body Level 2 Data Elements Context: ClinicalDocument/component[diag_inv]/section/						
REPORTING RADIOLOGIST > Parti-	A list of professional certifications, and certificates recognising having passed a course.	01	author/assignedAuthor/assignedPerson/ext:asQualifications		See Australian CDA ex-		
cipant > Qualifications			author/assignedAuthor/assignedPerson/ext:asQualifications/@classCode="QUAL"		tension: Qualifications.		
			author/assignedAuthor/assignedPerson/ext:asQualifications/ext:code/originalText	Qualifications is a text field, so the text list is entered in the original- Text field of the code ele- ment.			

Example 7.6. REPORTING RADIOLOGIST XML Fragment

```
<!-- This example is provided for illustrative purposes only. It has had no clinical validation.
While every effort has been taken to ensure that the examples are consistent with the message specification,
where there are conflicts with the written message specification or schema, the specification or schema shall be considered to take precedence -->
<ClinicalDocument xmlns="urn:hl7-org:v3"</pre>
   xmlns:ext="http://ns.electronichealth.net.au/Ci/Cda/Extensions/3.0"
   <!-- Begin CDA Header -->
    <!-- End CDA Header -->
    <!-- Begin CDA Body -->
    <component>
        <structuredBody>
           <!-- Begin DIAGNOSTIC IMAGING -->
           <component>
               <section>
                   <!-- Begin Narrative text -->
                   <text>
                       Australian Medicare Prescriber Number
                                  049960CT
                              <!-- End Narrative text -->
                   <!-- Begin REPORTING RADIOLOGIST -->
                   <author>
                       <!-- DateTime Authored -->
                       <time value="201110201235+1000" />
                       <assignedAuthor>
                           <!-- ID is used for system purposes such as matching -->
                           <id root="7FCB0EC4-0CD0-11E0-9DFC-8F50DFD72085" />
                           <code code="253917" codeSystem="2.16.840.1.113883.13.62"</pre>
                              codeSystemName="1220.0 - ANZSCO - Australian and New Zealand Standard Classification of Occupations, First Edition, Revision 1"
                              displayName="Diagnostic and Interventional Radiologist"/>
                           <!-- Address -->
                           <addr use="WP">
                              <streetAddressLine>8 Radiology Street</streetAddressLine>
                              <city>Nehtaville</city>
                              <state>QLD</state>
                              <postalCode>5555</postalCode>
                              <additionalLocator>32568931</additionalLocator>
                           </addr>
```

```
<!-- Electronic Communication Detail -->
<telecom use="WP" value="tel:0712341234" />
<!-- Participant -->
<assignedPerson>
   <!-- Person Name -->
   <name>
       <prefix>Dr</prefix>
       <given>Seaner</given>
       <family>Grady</family>
   </name>
   <!-- Entity Identifier -->
   <ext:asEntityIdentifier classCode="IDENT">
       <ext:id assigningAuthorityName="HPI-I" root="1.2.36.1.2001.1003.0.8003619900015717"/>
       <ext:assigningGeographicArea classCode="PLC">
           <ext:name>National Identifier</ext:name>
       </ext:assigningGeographicArea>
   </ext:asEntityIdentifier>
   <!-- Employment Details -->
   <ext:asEmployment classCode="EMP">
       <!-- Position In Organisation -->
       <ext:code>
           <originalText>Radiologist</originalText>
       </ext:code>
       <!-- Occupation -->
       <ext:jobCode code="253917" codeSystem="2.16.840.1.113883.13.62"</pre>
           codeSystemName="1220.0 - ANZSCO - Australian and New Zealand Standard Classification of Occupations, First Edition, Revision 1"
           displayName="Diagnostic and Interventional Radiologist" />
       <!-- Employment Type -->
       <ext:jobClassCode code="FT" codeSystem="2.16.840.1.113883.5.1059" codeSystemName="HL7:EmployeeJobClass" displayName="full-time" />
       <!-- Employer Organisation -->
       <ext:employerOrganization>
           <!-- Department/Unit -->
           <name>Acme Hospital One</name>
           <asOrganizationPartOf>
               <wholeOrganization>
                   <!-- Organisation Name -->
                   <name use="ORGB">Acme Hospital Group</name>
                   <!-- Entity Identifier :: LSPN -->
                   <ext:asEntityIdentifier classCode="IDENT">
                        <ext:id assigningAuthorityName="LSPN" extension="100001" root="1.2.36.1.2001.1005.48" />
                       <ext:code code="XX" codeSystem="2.16.840.1.113883.12.203" codeSystemName="Identifier Type (HL7)" displayName="Organization identifier" />
                    </ext:asEntityIdentifier>
                   <!-- Entity Identifier :: HPI-O -->
                    <ext:asEntityIdentifier classCode="IDENT">
                        <ext:id assigningAuthorityName="HPI-O" root="1.2.36.1.2001.1003.0.8003621566684455" />
                        <ext:assigningGeographicArea classCode="PLC">
                            <ext:name>National Identifier</ext:name>
                       </ext:assigningGeographicArea>
                   </ext:asEntitvIdentifier>
               </wholeOrganization>
           </asOrganizationPartOf>
       </ext:employerOrganization>
   </ext:asEmployment>
```

```
<ext:asQualifications classCode="QUAL">
                                   <ext:code>
                                       <originalText>M.B.B.S</originalText>
                                   </ext:code>
                               </ext:asQualifications>
                           </assignedPerson>
                       </assignedAuthor>
                   </author>
                   <!-- End REPORTING RADIOLOGIST -->
                   <!-- Begin REPORTING RADIOLOGIST Entitlement -->
                   <ext:coverage2 typeCode="COVBY">
                       <ext:entitlement classCode="COV" moodCode="EVN">
                           <ext:id assigningAuthorityName="Medicare Prescriber number" root="1.2.36.174030967.0.3" extension="049960CT" />
                           <ext:code code="10" codeSystem="1.2.36.1.2001.1001.101.104.16047"</pre>
                               codeSystemName="NCTIS Entitlement Type Values"
                               displayName="Medicare Prescriber Number"/>
                           <ext:effectiveTime>
                               <low value="200501010101+1000"/>
                               <high value="202501010101+1000"/>
                           </ext:effectiveTime>
                           <ext:participant typeCode="HLD">
                               <ext:participantRole classCode="ASSIGNED">
                                   <!-- Same as the prescriber (assignedAuthor) id -->
                                   <ext:id root="7FCB0EC4-0CD0-11E0-9DFC-8F50DFD72085"/>
                               </ext:participantRole>
                           </ext:participant>
                       </ext:entitlement>
                   </ext:coverage2>
                   <!-- End REPORTING RADIOLOGIST Entitlement -->
               </section>
           </component>
           <!-- End DIAGNOSTIC IMAGING -->
       </structuredBody>
   </component>
   <!-- End CDA Body -->
</ClinicalDocument>
```

7.1.1.3 RELATED DOCUMENT

Identification

Name RELATED DOCUMENT

Metadata Type Data Group Identifier DG-16971

Relationships

Parent

Data Type	Name	Occurrences (child within parent)
	DIAGNOSTIC IMAGING	11

CDA R-MIM Representation

Figure 7.8 RELATED DOCUMENT shows a subset of the CDA R-MIM containing those classes being referred to in the CDA Mapping. This data component maps to CDA Body elements.

Each RELATED DOCUMENT data group is represented by an Act class related to its containing section by an entry relationship. Document Target is modelled as an external-Document relating to the containing act by a reference relationship (representing Link Nature). Report Status is modelled as Observation class related to the containing act by an entryRelationship. Document Title is modelled as an Act class related to the containing Act by an entryRelationship. Effective Period is represented by the effectiveTime of the Act class.

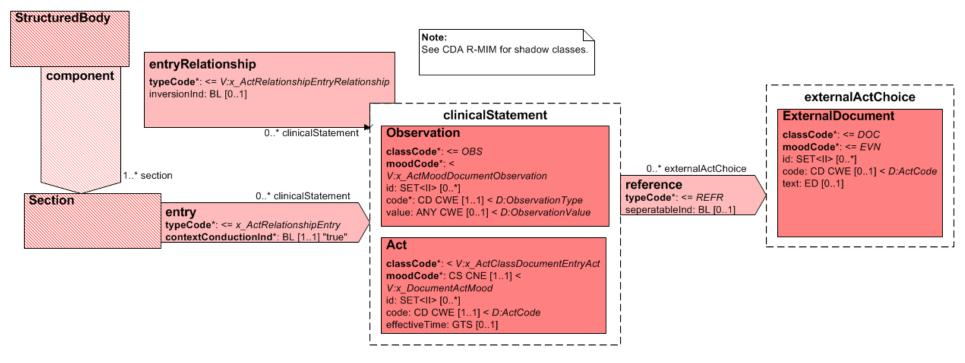


Figure 7.8. RELATED DOCUMENT

NEHTA SCS Data Component	Data Component Definition	Card	CDA Schema Data Element	Vocab	Comments
CDA Body Level 3 Data Elements			Context: ClinicalDocument/component/structuredBody/component[diag_inv]/section/		
RELATED DOCUMENT	Information about a document of interest.	11	entry[doc_detail]/@typeCode="COMP"		
			entry[doc_detail]/act		
			entry[doc_detail]/act/@classCode="ACT"		
			entry[doc_detail]/act/@moodCode="EVN"		
			entry[doc_detail]/act/id	UUID This is a technical identifier that is used for system purposes such as matching. If a suitable internal key is not available, a UUID MAY be used.	See <id> for available attributes.</id>
			entry[doc_detail]/act/code		
			entry[doc_detail]/act/code/@code="102.16971"		
			entry[doc_detail]/act/code/@codeSystem="1.2.36.1.2001.1001.101"		
			entry[doc_detail]/act/code/@codeSystem="NCTIS Data Components"		
			entry[doc_detail]/act/code/@displayName="Related Document"		
RELATED DOCUMENT > Link Nature	tionship between this instance of this Detailed Clinical Model (DCM), i.e. the source,		entry[doc_detail]/act/reference[document]		LINK-E0 ("is a related documentation") is not mapped directly.
and the target DCM instance or target document.			entry[doc_detail]/act/reference[document]/seperatableInd/@value="true"		
RELATED DOCUMENT > Link Role	The detailed semantic description of the relationship between this instance of this DCM, i.e. the source, and the target DCM instance or target document.	11	entry[doc_detail]/act/reference[document]/@typeCode="XCRPT"		LINK-E4 ("excerpts") is mapped to typeCode="XCRPT".

NEHTA SCS Data Component	Data Component Definition	Card	CDA Schema Data Element	Vocab	Comments
RELATED DOCUMENT > Examination	The logical 'to' object in the link relation.	11	entry[doc_detail]/act/reference[document]/externalDocument		
Result Representation (Document Target)			entry[doc_detail]/act/reference[document]/externalDocument/@classCode="DOC"		
			entry[doc_detail]/act/reference[document]/externalDocument/@moodCode="EVN"		
			entry[doc_detail]/act/reference[document]/externalDocument/text:ED		The link SHALL also be present in the corresponding CDA Narrative in a <linkhtml> element.</linkhtml>
			entry[doc_detail]/act/reference[document]/externalDocument/text/@mediaType		The PCEHR system requires
			entry[doc_detail]/act/reference[document]/externalDocument/text/@integrityCheck		all Diagnostic Imaging Reports to use only PDF format files.
			entry[doc_detail]/act/reference[document]/externalDocument/text/reference		The file SHALL be one of the
			entry[doc_detail]/act/reference[document]/externalDocument/text/reference/@value		following formats: • GIF (image/gif) • JPEG (image/jpg, image/jpeg) • PDF (application/pdf) • PNG (image/png) • TIFF (image/tif, image/tiff)
RELATED DOCUMENT > DOCUMENT DETAILS	Information about a document of interest.	11	n/a		This logical NEHTA data component has no mapping to CDA.
RELATED DOCUMENT > DOCUMENT	Type of the document of interest.	11	entry[doc_detail]/act/reference[document]/externalDocument/code		
DETAILS > Document Type			entry[doc_detail]/act/reference[document]/externalDocument/code/@code="18748-4"		
			entry[doc_detail]/act/reference[document]/externalDocument/code/@codeSystem= "2.16.840.1.113883.6.1"		
			entry[doc_detail]/act/reference[document]/externalDocument/code/@codeSystem="LOINC"		
			entry[doc_detail]/act/reference[document]/externalDocument/code/@displayName= "Diagnostic imaging study"		

NEHTA SCS Data Component	Data Component Definition	Card	CDA Schema Data Element	Vocab	Comments
RELATED DOCUMENT > DOCUMENT	Title of the document of interest.	11	entry[doc_detail]/act/entryRelationship[title]/@typeCode="COMP"		
DETAILS > Report Description (Document Title)			entry[doc_detail]/act/entryRelationship[title]/act		
			entry[doc_detail]/act/entryRelationship[title]/act/@classCode="ACT"		
			entry[doc_detail]/act/entryRelationship[title]/ac/t@moodCode="EVN"		
			entry[doc_detail]/act/entryRelationship[title]/act/code		
			entry[doc_detail]/act/entryRelationship[title]/act/code/@code="103.16966"		
			entry[doc_detail]/act/entryRelationship[title]/act/code/@codeSystem= "1.2.36.1.2001.1001.101"		
			entry[doc_detail]/act/entryRelationship[title]/act/code/@codeSystemName="NCTIS Data Components"		
			entry[doc_detail]/act/entryRelationship[title]/act/code/@displayName="Document Title"		
			entry[doc_detail]/act/entryRelationship[title]/act/text:ST		
RELATED DOCUMENT > DOCUMENT DETAILS > Report DateTime (Effect-	The period of time during which the document of interest is deemed to have clinical utility.	11	entry[doc_detail]/act/effectiveTime		The date the report is written is the low date of the time interval.
ive Period)			entry[doc_detail]/act/effectiveTime/low		
RELATED DOCUMENT > DOCUMENT	Status of the document of interest.	11	entry[doc_detail]/act/entryRelationship[status]/@typeCode="COMP"		
DETAILS > Report Status (Document Status)			entry[doc_detail]/act/entryRelationship[status]/observation		
			entry[doc_detail]/act/entryRelationship[status]/observation/@classCode="OBS"		
			entry[doc_detail]/act/entryRelationship[status]/observation/@moodCode="EVN"		
			entry[doc_detail]/act/entryRelationship[status]/observation/code		
			entry[doc_detail]/act/entryRelationship[status]/observation/code/@code="103.20104"		
			entry[doc_detail]/act/entryRelationship[status]/observation/code/@codeSystem= "1.2.36.1.2001.1001.101"		
			entry[doc_detail]/act/entryRelationship[status]/observation/code/@codeSystemName= "NCTIS Data Components"		
			entry[doc_detail]/act/entryRelationship[date_end]/observation/code/@displayName= "Document Status"		
			entry[doc_detail]/act/entryRelationship[status]/observation/value:CD	HL7: Result Status	See <code> for available attributes.</code>

144

Example 7.7. RELATED DOCUMENT XML Fragment

```
<!-- This example is provided for illustrative purposes only. It has had no clinical validation.
While every effort has been taken to ensure that the examples are consistent with the message specification,
where there are conflicts with the written message specification or schema, the specification or schema shall be considered to take precedence -->
<ClinicalDocument xmlns="urn:hl7-org:v3"</pre>
   xmlns:ext="http://ns.electronichealth.net.au/Ci/Cda/Extensions/3.0"
   <!-- Begin CDA Header -->
   <!-- End CDA Header -->
   <!-- Begin CDA Body -->
   <component>
        <structuredBody>
           <!-- Begin DIAGNOSTIC IMAGING -->
            <component typeCode="COMP">
                <section classCode="DOCSECT" moodCode="EVN">
                   <!-- Begin Narrative text -->
                    <text>
                        <paragraph>
                           <linkHtml href="attachment.pdf">Attached Report</linkHtml>
                        </paragraph>
                    </text>
                    <!-- End Narrative text -->
                    <!-- Begin RELATED DOCUMENT -->
                    <entry typeCode="COMP">
                       <act classCode="ACT" moodCode="EVN">
                            <!-- Technical Identifier to uniquely identify this act -->
                            <id root="31c45290-2883-11e2-81c1-0800000c9a67" />
                            <code code="102.16971" codeSystem="1.2.36.1.2001.1001.101" codeSystemName="NCTIS Data Components" displayName="Related Document" />
                            <!-- Begin Report DateTime (Effective Period) -->
                            <effectiveTime>
                               <le><low value="201004271235+1000"/>
                            </effectiveTime>
                            <!-- End Report DateTime (Effective Period) -->
                            <!-- Begin Link Nature / Link Role -->
                            <reference typeCode="XCRPT">
                               <seperatableInd value="true" />
                                <!-- End Link Nature / Link Role -->
                               <!-- Begin Examination Result Representation (Document Target) -->
                                <externalDocument classCode="DOC" moodCode="EVN">
                                    <!-- Document Type -->
                                   <code code="18748-4" codeSystem="2.16.840.1.113883.6.1" codeSystemName="LOINC" displayName="Diagnostic imaging study" />
                                   <!-- attachment as encapsulated data -->
                                    <text integrityCheck="IiZNlyLY4gyewfICeWhFe2NcDDw=" mediaType="application/pdf">
```

```
<reference value="attachment.pdf" />
                                   </text>
                               </externalDocument>
                               <!-- End Examination Result Representation (Document Target) -->
                            </reference>
                            <!-- Begin Report Description (Document Title) -->
                            <entryRelationship typeCode="COMP">
                               <act classCode="ACT" moodCode="EVN">
                                   <code code="103.16966"</pre>
                                       codeSystem="1.2.36.1.2001.1001.101"
                                       codeSystemName="NCTIS Data Components"
                                       displayName="Document Title"/>
                                   <text xsi:type="ST">Magnetic resonance imaging of thyroid</text>
                            </entryRelationship>
                            <!-- End Report Description (Document Title) -->
                            <!-- Begin Report Status (Document Status) -->
                            <entryRelationship typeCode="COMP">
                               <observation classCode="OBS" moodCode="EVN">
                                   <code code="103.20104" codeSystem="1.2.36.1.2001.1001.101" codeSystemName="NCTIS Data Components" displayName="Document Status" />
                                   <value code="F" codeSystem="2.16.840.1.113883.12.123" codeSystemName="HL7 Result Status"</pre>
                                      displayName="Final results; results stored and verified. Can only be changed with a corrected result." xsi:type="CD" />
                               </observation>
                            </entryRelationship>
                            <!-- End Report Status (Document Status) -->
                       </act>
                    </entry>
                   <!-- End RELATED DOCUMENT -->
               </section>
            </component>
           <!-- End DIAGNOSTIC IMAGING -->
       </structuredBody>
   </component>
   <!-- End CDA Body -->
</ClinicalDocument>
```

8 Common Patterns

8.1 code

The <code> element pattern refines the kind of act being recorded. It is of data type CD CWE (Concept Descriptor, Coded With Extensibility). It may have:

- a null attribute (nullFlavor)
- originalText
- code and codeSystem
- translation (CD)
- · any combination of the above.

A displayName is highly recommended.

Where used, the *code* attribute **SHALL** contain a code from the relevant vocabulary.

Where used, the *codeSystem* attribute **SHALL** contain the OID for the relevant vocabulary. Values for coding systems can be obtained from the HL7 OID registry accessible from the HL7 home web page at www.hl7.org¹.

Where used, the *displayName* attribute **SHALL** contain a human-readable description of the code value.

The codeSystemName MAY be present and, where used, SHALL contain a human-readable name for the coding system.

Where used, the *originalText* element **SHALL** be used to carry the full text associated with this code as selected by, typed by or displayed to the author of this statement.

Codes can be obtained from a variety of sources. Additional vocabularies are also available from the HL7 Version 3 Vocabulary tables, available to HL7 members through the HL7 web site. In some cases, the vocabularies have been specified; in others, a particular code has been fixed or there is no vocabulary specified.

If a vocabulary is specified in this implementation guide and no suitable code can be found, the *originalText* element **SHALL** be used to carry the full text as selected by, typed by or displayed to the author of this statement.

¹ http://www.hl7.org

If a vocabulary is specified in this implementation guide and it is not possible to use this vocabulary, but an alternate vocabulary is in use, the *originalText* element **SHALL** be used to carry the full text as selected by, typed by or displayed to the author of this statement. The *code* element **SHALL** be used to carry the relevant information from the alternate vocabulary and the alternate vocabulary **SHALL** be registered with HL7 and allocated an appropriate OID.

If an alternate vocabulary is in use and a translation into the specified code system is available, the *originalText* element **SHALL** be used to carry the full text as selected by, typed by or displayed to the author of this statement. The *code* element **SHALL** be used to carry the relevant information from the alternate vocabulary and the alternate vocabulary **SHALL** be registered with HL7 and allocated an appropriate OID. The *translation* element **SHALL** be used to indicate the translation code from the specified vocabulary.

Example 8.1. code

```
<!-- Specified code system in use -->
<code
  code="271807003"
  codeSystem="2.16.840.1.113883.6.96"
  codeSystemName="SNOMED CT-AU"
  codeSystemVersion="20101130"
  displayName="skin rash" />
<!-- Alternate code system in use and a translation into the specified code system is available -->
<code
  code="J45.9"
  codeSystem="2.16.840.1.113883.6.135"
  codeSystemName="icd10am"
  displayName="Asthma, unspecified">
  <originalText>Asthma</originalText>
  <translation
     code="195967001"
     codeSystem="2.16.840.1.113883.19.6.96"
     codeSystemName="SNOMED CT-AU"
     displayName="Asthma"/>
</code>
<!-- Alternate code system in use and no translation into the specified code system is available -->
<code
  code="J45.9"
  codeSystem="2.16.840.1.113883.6.135"
  codeSystemName="icd10am"
  displayName="Asthma, unspecified">
  <originalText>Asthma</originalText>
</code>
<!-- No suitable code can be found or there is no code system in use -->
   <originalText>Asthma</originalText>
</code>
```

8.2 id

The <id> element pattern is of data type II (Instance Identifier). The II data type may have:

- a null attribute (*nullFlavor*)
- a root
- a root and an extension
- a root and an extension and an assigningAuthorityName
- a root and an assigningAuthorityName
- a root and an assigningAuthorityName and a displayable
- a root and an extension and a displayable
- a root and an extension and an assigningAuthorityName and a displayable
- · a root and a displayable

The root attribute is **REQUIRED** and is a unique identifier that guarantees the global uniqueness of the instance identifier. The root alone **MAY** be the entire instance identifier. The root attribute **SHALL** be a UUID or OID.

The extension attribute MAY be present, and is a character string as a unique identifier within the scope of the identifier root.

In the case of Entity Identifier, assigningAuthorityName is **RECOMMENDED**.

Identifiers appear in this implementation guide for two different reasons. The first is that the identifier has been identified in the business requirements as relevant to the business process. These identifiers are documented in the SCSs, which make clear the meaning of this identifier.

In addition, the implementation makes clear that identifiers may also be found on many other parts of the CDA content model. These identifiers are allowed to facilitate record matching across multiple versions of related documents, so that the same record can consistently be identified, in spite of variations in the information as the record passes through time or between systems. These identifiers have no meaning in the business specification. If senders provide one of these identifiers, it **SHALL** always be the same identifier in all versions of the record, and it **SHALL** be globally unique per the rules of the II data type.

Throughout the specification, these identifiers are labelled with the following text: "This is a technical identifier that is used for system purposes such as matching."

Example 8.2. id

```
<id root="2.16.840.1.113883.19" extension="123A45" />
<ext:id assigningAuthorityName="HPI-0" root="1.2.36.1.2001.1003.0.8003621566684455" />
```

8.3 time

When a time value is supplied it **SHALL** include hours and minutes.

When a time value is supplied it MAY include seconds and fractions of seconds.

When a time value is supplied it **SHALL** include a time zone.

The <time> element pattern is of data type TS (Point in Time) and can also be an interval between two times (IVL_TS), representing a period of time. Both forms can either have a nullFlavor attribute or child components following allowed patterns.

A simple timestamp (point in time) will only contain a value attribute containing the time value, expressed as a series of digits as long as required or as available.

Example 8.3. Simple timestamp

```
<time value="20091030" />
```

This represents "October 30, 2009" to calendar day precision. In cases where the containing element is defined in the CDA schema as "ANY" data type, it is useful to provide an xsi:type attribute, set to the value "TS".

The period of time pattern is defined in terms of one or both of its lowest and highest values. The low and high elements are instances of the timestamp pattern described above. More complex time period concepts can be expressed by combining a high, low, or centre element with a width element.

Example 8.4. Low time

```
<period>
     <low value="20091030" />
</period>
```

This represents "a period after October 30, 2009". In cases where the containing element is defined in the CDA schema as "ANY" data type, it is useful to provide an xsi:type attribute, set to the value "IVL_TS", as in the next example.

Example 8.5. Interval timestamp 1

This represents "a period before 10:30 a.m. UTC+10, October 30, 2009". A discretionary xsi:type attribute has been provided to explicitly cast the pattern to "IVL TS".

Example 8.6. Interval timestamp 2

```
<period xsi:type="IVL_TS">
  <low value="2007" />
  <high value="2009" />
</period>
```

This represents "the calendar years between 2007 and 2009". The low element SHALL precede the high element. As per the previous example, a discretionary xsi:type attribute has been provided to explicitly cast the pattern to "IVL_TS".

Example 8.7. Width time

```
<high value="20091017" />
<width value="2" unit="wk" />
```

This expresses "two weeks before October 17th, 2009". A low value can be derived from this.

8.4 Entity Identifier

NEHTA SCS Data Compon- ent	Data Component Definition	Card	CDA Schema Data Element	Vocab	Comments																																
CDA Data Eleme	nts																																				
Entity Identifier	A number or code issued for the purpose of identifying an entity (person,	The cardinal- ity of the group comes	ext:asEntityIdentifier		See Australian CDA extension: Entity-Identifier.																																
	organisation or organisa- tion sub-unit) within a	from the link- ing parent	ext:asEntityIdentifier/@classCode="IDENT"																																		
	healthcare context.	and the car-	ext:asEntityIdentifier/ext:id																																		
	data ele- ments comes from	the children data ele-	ext:asEntityIdentifier/ext:id/@root	Attribute @root SHALL be used, SHALL be an OID and SHALL NOT be a UUID. Attribute @root SHALL be a globally unique object identifier (i.e. OID) that identifies the combination of geographic area, issuer and type. If no such OID exists, it SHALL be defined before any identifiers can be created.																																	
		diagram.	diagram.	diagram.	diagram.	diagram.	diagram.	diagram.	diagram.	diagram.	diagram.	diagram.	diagram.	diagram.	diagram.	diagram.	diagram.	diagram.	diagram.	diagram.	diagram.	diagram.	diagram.	diagram.	diagram.	diagram.	diagram.	diagram.	diagram.	diagram.	diagram.	diagram.	diagram.	diagram.	ext:asEntityIdentifier/ext:id/@extension	Attribute @extension MAY be used and, if it is used, SHALL be a unique identifier within the scope of the root that is populated directly from the designation.	
			ext:asEntityIdentifier/ext:id/@assigningAuthorityName	Attribute @assigningAuthorityName SHOULD be used and, if it is used, SHALL be a human- readable name for the namespace represented in the root that is populated with the issuer, or identifier type, or a concatenation of both as appropriate. This SHOULD NOT be used for machine readability purposes.																																	
			ext:asEntityIdentifier/ext:code		See <code> for available attributes.</code>																																
			ext:asEntityIdentifier/ext:assigningGeographicArea																																		
			ext:asEntityIdentifier/ext:assigningGeographicArea/@classCode="PLC"																																		
			ext:asEntityIdentifier/ext:assigningGeographicArea/ext:name	Element ext:name MAY be used and, if it is used, SHALL be the range and extent that the identifier applies to the object with which it is associated that is populated directly from the geographic area. This SHOULD NOT be used for machine readability purposes. For details see: AS 5017-2006: Health Care Client Identifier Geographic Area.																																	

154

Example 8.8. Entity Identifier

```
<!-- This example is provided for illustrative purposes only. It has had no clinical validation.
While every effort has been taken to ensure that the examples are consistent with the message specification,
where there are conflicts with the written message specification or schema, the specification or schema shall be considered to take precedence -->
<!-- person -->
<xs:asEntityIdentifier classCode="IDENT">
 <xs:id root="1.2.36.1.2001.1003.0.8003608833357361" assigningAuthorityName="IHI" />
 <xs:assigningGeographicArea classCode="PLC">
      <xs:name>National Identifier</xs:name>
      </xs:assigningGeographicArea>
</xs:asEntityIdentifier>
<xs:asEntityIdentifier classCode="IDENT">
<xs:id root="1.2.36.1.2001.1005.29.8003621566684455" extension="542181" assigningAuthorityName="Croydon GP Centre" />
  <xs:code code="MR" codeSystem="2.16.840.1.113883.12.203" codeSystemName="Identifier Type (HL7)" />
</xs:asEntityIdentifier>
<!-- organisation -->
<ext:asEntityIdentifier classCode="IDENT">
  <ext:id assigningAuthorityName="HPI-O" root="1.2.36.1.2001.1003.0.8003621566684455" />
   <ext:assigningGeographicArea classCode="PLC">
      <ext:name>National Identifier</ext:name>
   </ext:assigningGeographicArea>
</ext:asEntityIdentifier>
```

8.5 Person Name

NEHTA SCS Data Component	Data Component Definition	Card	CDA Schema Data Element	Vocab	Comments				
CDA Data Elements	DA Data Elements								
Person Name	The appellation by which an individual may be identified separately from any other within a social context.	Cardinality comes from linking parent.	name						
Person Name > Name Title	An honorific form of address commencing a name.	0*	name/ prefix						
Person Name > Family Name	That part of a name a person usually has in common with some other members of his/her family, as distinguished from his/her given names.	11	name/family						
Person Name > Given Name	The person's identifying names within the family group or by which the person is uniquely socially identified.	0*	name/ given						
Person Name > Name Suffix	The additional term used following a person's name to identify that person.	0*	name/ suffix						
Person Name > Preferred Name Indicator	A flag to indicate that this is the name a person has selected for use.	01	name/@use	A code for representing "preferred name" has been requested from HL7 International but is not currently available.	If both Preferred Name Indicator and Person Name Usage have been provided, the use attribute SHALL include them as space separated list of codes.				
Person Name > Person Name Usage	The classification that enables differentiation between recorded names for a person.	01	name/@use	AS 5017-2006: Health Care Client Name Usage	If both Preferred Name Indicator and Person Name Usage have been provided, the use attribute SHALL include them as space separated list of codes.				

156

Example 8.9. Person Name

8.6 Address

NEHTA SCS Data Component	Data Component Definition	Card	CDA Schema Data Ele- ment	Vocab	Comments				
CDA Data Elements									
Address	The description of a location where an entity is located or can be otherwise reached or found and a description of the purpose for which that address is primarily used by that entity.	Cardinality comes from linking parent.	addr		In an event where the Address of the Subject of Care is 'Unknown' or 'Masked / Not to be disclosed for privacy reason', the following conditions SHOULD be applied. The nullFlavor = "UNK" SHOULD be permitted if the value of address is not known and the value of 'No Fixed Address Indicator' is false. The nullFlavor = "MSK" SHOULD be permitted if the value of address is masked and the value of 'No Fixed Address Indicator' is false. The nullFlavor = "NA" SHOULD be permitted if value of 'No Fixed Address Indicator' is true. (This is the same as the current CDA IG constraint). The value of the <addr>data group SHALL be populated in all other</addr>				
Address > No Fixed Address Indicator	A flag to indicate whether or not the participant has no fixed address.	11	addr/@nullFlavor	If true, nullFlavor="NA". If false omit nullFlavor and fill in address.	circumstances.				

NEHTA SCS Data Component	Data Component Definition	Card	CDA Schema Data Ele- ment	Vocab	Comments
Address > Australian or International Address	Represents a choice to be made at run-time between an AUSTRALIAN ADDRESS and an INTERNATIONAL ADDRESS.	11	n/a		This logical NEHTA data component has no mapping to CDA.
					The cardinality of this component propagates to its children.
Address > Australian or International Address > International Address	The description of a non-Australian location where an entity is located or can be otherwise reached or found.	01	n/a		This logical NEHTA data component has no mapping to CDA.
					The cardinality of this component propagates to its children.
Address > Australian or International Address > International Address > Inter- national Address Line	A composite of address details comprising a low level geographical/physical description of a location that, used in conjunction with the other high level address components, i.e. international state/province, international post-code and country, forms a complete geographic/physical address.	0*	addr/streetAddressLine		
Address > Australian or International Address > International Address > Inter- national State/Province	The designation applied to an internal, political or geographic division of a country other than Australia that is officially recognised by that country.	01	addr/state		
Address > Australian or International Address > International Address > Inter- national Postcode	The alphanumeric descriptor for a postal delivery area (as defined by the postal service of a country other than Australia) aligned with locality, suburb or place for an address.	01	addr/postalCode		
Address > Australian or International Address > International Address > Country	The country component of the address.	01	addr/country	Australia Bureau of Statistics, Standard Australian Classification of Countries (SACC) Cat. No. 1269 [ABS2008]	Use the name, not the numbered code.
Address > Australian or International Address > Australian Address	The description of an Australian location where an entity is located or can be otherwise reached or found.	01	n/a		This logical NEHTA data component has no mapping to CDA.
					The cardinality of this component propagates to its children.
Address > Australian or International Address > Australian Address > Un- structured Australian Address Line	A composite of one or more low level standard address components describing a geographical/physical location that, used in conjunction with the other high level address components, e.g. Australian suburb/town/locality name, Australian postcode and Australian State/Territory, forms a complete geographical/physical address.	0*	addr/streetAddressLine		

NEHTA SCS Data Component	Data Component Definition	Card	CDA Schema Data Ele- ment	Vocab	Comments
Address > Australian or International Address > Australian Address > Struc- tured Australian Address Line	The standard low level address components describing a geographical/physical location that, used in conjunction with the other high level address components, i.e. Australian suburb/ town/locality name, Australian postcode and Australian State/Territory, form a complete geographical/physical address.	01	n/a		This logical NEHTA data component has no mapping to CDA. The cardinality of this component propagates to its children.
Address > Australian or International Address > Australian Address > Struc- tured Australian Address Line > Australi- an Unit Type	The specification of the type of a separately identifiable portion within a building/complex, marina etc. to clearly distinguish it from another.	01	addr/unitType	AS 5017 (2006) - Healthcare Client Identification: Australian Unit Type [SA2006a] AS 4846 (2006) - Healthcare Provider Identification: Australian Unit Type [SA2006b]	
Address > Australian or International Address > Australian Address > Struc- tured Australian Address Line > Australi- an Unit Number	The specification of the number or identifier of a building/complex, marina etc. to clearly distinguish it from another.	01	addr/unitID		
Address > Australian or International Address > Australian Address > Struc- tured Australian Address Line > Australi- an Address Site Name	The full name used to identify the physical building or property as part of its location.	01	addr/additionalLocator		
Address > Australian or International Address > Australian Address > Struc- tured Australian Address Line > Australi- an Level Type	Descriptor used to classify the type of floor or level of a multistorey building/complex.	01	addr/additionalLocator	AS 5017 (2006) - Healthcare Client Identification: Australian Level Type [SA2006a] AS 4846 (2006) - Healthcare Provider Identification: Australian Level Type [SA2006b]	
Address > Australian or International Address > Australian Address > Struc- tured Australian Address Line > Australi- an Level Number	Descriptor used to identify the floor or level of a multi- storey building/complex.	01	addr/additionalLocator		
Address > Australian or International Address > Australian Address > Struc- tured Australian Address Line > Australi- an Street Number	The numeric or alphanumeric reference number of a house or property that is unique within a street name.	01	addr/houseNumber		
Address > Australian or International Address > Australian Address > Struc- tured Australian Address Line > Australi- an Lot Number	The Australian Lot reference allocated to an address in the absence of street numbering.	01	addr/additionalLocator		
Address > Australian or International Address > Australian Address > Struc- tured Australian Address Line > Australi- an Street Name	The name that identifies a public thoroughfare and differentiates it from others in the same suburb/town/locality.	01	addr/ streetName		

NEHTA SCS Data Component	Data Component Definition	Card	CDA Schema Data Ele- ment	Vocab	Comments
Address > Australian or International Address > Australian Address > Struc- tured Australian Address Line > Australi-	A code that identifies the type of public thoroughfare.	01	addr/streetNameType	AS 5017 (2006) - Healthcare Client Identification: Australian Street Type Code [SA2006a]	
an Street Type				AS 4846 (2006) - Healthcare Provider Identification: Australian Street Type Code [SA2006b]	
Address > Australian or International Address > Australian Address > Structured Australian Address Line > Australian	Term used to qualify Australian Street Name used for directional references.	01	addr/direction	AS 5017 (2006) - Healthcare Client Identification: Australian Street Suffix [SA2006a]	
an Street Suffix				AS 4846 (2006) - Healthcare Provider Identification: Australian Street Suffix [SA2006b]	
Address > Australian or International Address > Australian Address > Struc-	Identification for the channel of postal delivery.	01	addr/deliveryAddressLine	AS 5017 (2006) - Healthcare Client Identification: Australian Postal Delivery Type Code [SA2006a]	
tured Australian Address Line > Australian Postal Delivery Type				AS 4846 (2006) - Healthcare Provider Identification: Australian Postal Delivery Type Code [SA2006b]	
Address > Australian or International Address > Australian Address > Struc- tured Australian Address Line > Australi- an Postal Delivery Number	Identification number for the channel of postal delivery.	01	addr/deliveryAddressLine		
Address > Australian or International Address > Australian Address > Australian Suburb/Town/Locality	The full name of the general locality contained within the specific address.	01	addr/ city	Values in this data element should comply with descriptions in the Australia Post Postcode File	
				(see www.auspost.com.au/postcodes).	
Address > Australian or International Address > Australian Address > Australian State/Territory	The identifier of the Australian state or territory.	01	addr/ state	AS 5017-2006 Australian State/Territory Identifier - Postal	
Address > Australian or International Address > Australian Address > Aus -	The numeric descriptor for a postal delivery area (as defined by Australia Post), aligned with locality, suburb or	01	addr/postalCode	Values in this data element should comply with descriptions in the Australia Post Postcode File	
tralian Postcode	place for the address.			(see <u>www.auspost.com.au/postcodes</u>).	
Address > Australian or International Address > Australian Address > Aus- tralian Delivery Point Identifier	A unique number assigned to a postal delivery point as recorded on the Australia Post Postal Address File.	01	addr/additionalLocator		
Address > Address Purpose	The purpose for which the address is being used by the entity.	11	addr/@use	AS 5017-2006: Health Care Client Identifier Address Purpose	Space separated list of codes.

Example 8.10. Address

```
<!-- These examples are provided for illustrative purposes only. They have had no clinical validation.
While every effort has been taken to ensure that the examples are consistent with the message specification,
where there are conflicts with the written message specification or schema, the specification or schema shall be considered to take precedence -->
<!- no fixed address -->
<addr nullFlavor="NA" />
<!-Australian home address (unstructured) -->
<addr use="H">
   <streetAddressLine>1 Clinician Street</streetAddressLine>
   <city>Nehtaville</city>
  <state>QLD</state>
   <postalCode>5555</postalCode>
   <additionalLocator>32568931</additionalLocator>
<!-Australian business address (structured) -->
<addr use="WP">
   <houseNumber>1</houseNumber>
   <streetName>Clinician</streetName>
   <streetNameType>St</streetNameType>
   <city>Nehtaville</city>
  <state>QLD</state>
   <postalCode>5555</postalCode>
   <additionalLocator>32568931</additionalLocator>
<!-international postal address -->
<addr use="PST">
   <streetAddressLine>51 Clinician Bay</streetAddressLine>
   <city>Healthville</city>
   <state>Manitoba</state>
   <postalCode>R3T 3C6</postalCode>
  <country>Canada</country>
</addr>
```

8.7 Electronic Communication Detail

NEHTA SCS Data Component	Data Component Definition	Card	CDA Schema Data Element	Vocab	Comments
CDA Data Elements					
Electronic Communication Detail	The electronic communication details of entities.	Cardinality comes from linking parent.	telecom		
Electronic Communication Detail > Electronic Communication Medium	A code representing a type of communication mechanism.	11	telecom/@value	AS 5017-2006: Health Care Client Electronic Communication Medium > HL7:URLScheme	Makes up part of the value attribute as 'tel:phone number', 'mailto:email address', 'http:URL', etc.
Electronic Communication Detail > Electronic Communication Usage Code	The manner of use that is applied to an electronic communication medium.	01	telecom/@use	HL7: TelecommunicationAddressUse > HL7:TelecommunicationAddressUse	Space separated list of codes. The section AS 5017-2006: Health Care Client Electronic Communication Usage Code explains how to map AS 5017-2006 to HL7 Telecommunication-AddressUse (HL7 TAU) code
Electronic Communication Detail > Electronic Communication Address	A unique combination of characters used as input to electronic telecommunication equipment for the purpose of contacting an entity.	11	telecom/@value		Makes up part of the value attribute as 'tel:phone number', 'mailto:email address', http:URL', etc.

Example 8.11. Electronic Communication Detail

```
<!-- These examples are provided for illustrative purposes only. They have had no clinical validation.
While every effort has been taken to ensure that the examples are consistent with the message specification,
where there are conflicts with the written message specification or schema, the specification or schema shall be considered to take precedence -->
<!-home telephone number -->
<telecom value="tel:0499999999" use="H" />
<!-pager -->
<telecom value="tel:0499999999" use="PG" />
<!-home email address -->
<telecom value="mailto:clinicial@clinician.com" use="H" />
```

8.8 Employment

CDA Mapping



Note

NS = In the absence of national standard code sets, the code sets used **SHALL** be registered code sets, i.e. registered through the <u>HL7 code set registration</u> procedure² with an appropriate object identifier (OID), and **SHALL** be publicly available.

When national standard code sets become available, they **SHALL** be used and the non-standard code sets **SHALL** be deprecated.

NEHTA SCS Data Component	Data Component Definition	Card	CDA Schema Data Element	Vocab	Comments				
CDA Data Elements									
Employment Detail	A person's occupation and employer.	Cardin- ality comes from linking parent.	n/a		This logical NEHTA data component has no mapping to CDA.				
Employment Detail > Employer Organisation	The organisation that the individual is working for in respect to the role they are playing in the nominated participation.		ext:asEmployment/ext:employerOrganization		There is a known issue in the NEHTA Participation Data Specification [NE- HT2011v] for this logical data component's cardinality. Furthermore the corresponding CDA elements ext:asEmployment and ext:employerOrganization do not allow the cardinality to be '0*'/multiple. The cardinality SHALL be interpreted as '01' instead of '0*'.				
			ext:asEmployment/@classCode="EMP"						

² http://www.hl7.org/oid/index.cfm?ref=footer

164

NEHTA SCS Data Component	Data Component Definition	Card	CDA Schema Data Element	Vocab	Comments
Employment Detail > Employer Organisation > Entity Identifier	A number or code issued for the purpose of identifying a participant within a healthcare context.	1*	ext:asEmployment/ext:employerOrganization/asOrganizationPartOf/wholeOrganization/ <entity identifier=""></entity>	The value of one Entity Identifier SHALL be an Australian HPI-O.	See common pattern: Entity Identifier.
Employment Detail > Employer Organisation > Organisation	Any organisation of interest to, or involved in, the business of healthcare service provision.	11	n/a		Not mapped directly, encompassed impli- citly in assignedAu- thor/ext:asEmploy- ment/employerOrgan- ization.
Employment Detail > Employer Organisation > Organisation > Organisation Name	The name by which an organisation is known or called.	11	ext:asEmployment/ext:employerOrganization/asOrganizationPartOf/wholeOrganization/name		
Employment Detail > Employer Organisation > Organisation > Department/Unit	The name by which a department or unit within a larger organisation is known or called.	01	ext:asEmployment/ext:employerOrganization/ name		
Employment Detail > Employer Organisation > Organisation > Organisation Name Usage	The classification that enables differentiation between recorded names for an organisation or service location.	01	ext:asEmployment/ext:employerOrganization/asOrganizationPartOf/wholeOrganization/name/@use	AS 4846-2006: Health Care Provider Organisation Name Usage	
Employment Detail > Employment Type	The basis on which the person is employed by the employer organisation.	01	ext:asEmployment/ext:jobClassCode	NS	
Employment Detail > Occupation	A descriptor of the class of job based on similarities in the tasks undertaken.	0*	ext:asEmployment/ext:jobCode	1220.0 - ANZSCO - Australian and New Zealand Standard Classification of Oc- cupations, First Edi- tion, Revision 1 [ABS2009]	The corresponding CDA element ext:jobCode does not allow the cardinality to be '0*'/multiple. The cardinality SHALL be interpreted as '01' instead of '0*'.
Employment Detail > Position In Organisation	A descriptor of the job or the job role based on the management hierarchy of the organisation.	01	ext:asEmployment/ext:code	NS	

166

Example 8.12. Employment

```
<!-- This example is provided for illustrative purposes only. It has had no clinical validation.
While every effort has been taken to ensure that the examples are consistent with the message specification,
where there are conflicts with the written message specification or schema, the specification or schema shall be considered to take precedence -->
<!-- Employment Details -->
<ext:asEmployment classCode="EMP">
    <!-- Position In Organisation -->
   <ext:code>
        <originalText>Chief Oncologist</originalText>
   </ext:code>
   <!-- Occupation -->
   <ext:jobCode code="253314" codeSystem="2.16.840.1.113883.13.62"</pre>
       codeSystemName="1220.0 - ANZSCO - Australian and New Zealand Standard Classification of Occupations, First Edition, Revision 1"
       displayName="Medical Oncologist"/>"/>
    <ext:jobClassCode code="FT" codeSystem="2.16.840.1.113883.5.1059" codeSystemName="HL7:EmployeeJobClass" displayName="full-time"/>
   <!-- Employer Organisation -->
    <ext:employerOrganization>
        <!-- Department/Unit -->
        <name>Oncology Ward</name>
        <as0rganizationPartOf>
            <wholeOrganization>
               <!-- Organisation Name -->
                <name use="ORGB">Acme Hospital
               <!-- Entity Identifier -->
                <ext:asEntityIdentifier classCode="IDENT">
                    <ext:id assigningAuthorityName="HPI-0" root="1.2.36.1.2001.1003.0.8003621566684455"/>
                    <ext:assigningGeographicArea classCode="PLC">
                        <ext:name>National Identifier</ext:name>
                   </ext:assigningGeographicArea>
                </ext:asEntityIdentifier>
                <!-- Address -->
                <addr use="WP">
                   <houseNumber>1</houseNumber>
                    <streetName>Clinician</streetName>
                   <streetNameType>St</streetNameType>
                    <city>Nehtaville</city>
                    <state>QLD</state>
                   <postalCode>5555</postalCode>
                    <additionalLocator>32568931</additionalLocator>
                </addr>
                <!-- Electronic Communication Detail -->
               <telecom value="tel:0499999999" use="H" />
            </wholeOrganization>
        </asOrganizationPartOf>
    </ext:employerOrganization>
</ext:asEmployment>
```

9 Australian CDA Extensions

As part of the CDA, standard extensions are allowed as follows:

Locally-defined markup may be used when local semantics have no corresponding representation in the CDA specification. CDA seeks to standardize the highest level of shared meaning while providing a clean and standard mechanism for tagging meaning that is not shared. In order to support local extensibility requirements, it is permitted to include additional XML elements and attributes that are not included in the CDA schema. These extensions should not change the meaning of any of the standard data items, and receivers must be able to safely ignore these elements. Document recipients must be able to faithfully render the CDA document while ignoring extensions.

Extensions may be included in the instance in a namespace other than the HL7v3 namespace, but must not be included within an element of type ED (e.g., <text> within within within within within in a different namespace. Since all conformant content (outside of elements of type ED) is in the HL7 namespace, the sender can put any extension content into a foreign namespace (any namespace other than the HL7 namespace). Receiving systems must not report an error if such extensions are present. "HL7 Clinical Document Architecture, Release 2" [HL7CDAR2]

This section contains extensions that have been defined for Australian concepts not represented in CDA.

This section is provided for clarity only. Please see the relevant mappings section where these extensions have been used for actual mapping details.

9.1 ClinicalDocument.completionCode

Figure 9.1 CDA R-MIM Representation shows a subset of the CDA R-MIM containing those classes with the relevant Australian CDA extension represented.

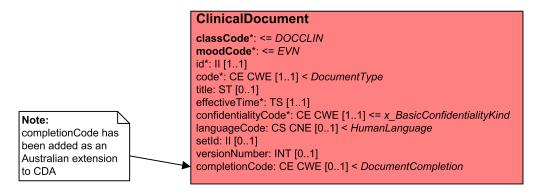


Figure 9.1. CDA R-MIM Representation

9.2 EntityIdentifier

Figure 9.2 CDA R-MIM Representation shows a subset of the CDA R-MIM containing those classes with the relevant Australian CDA extension represented.

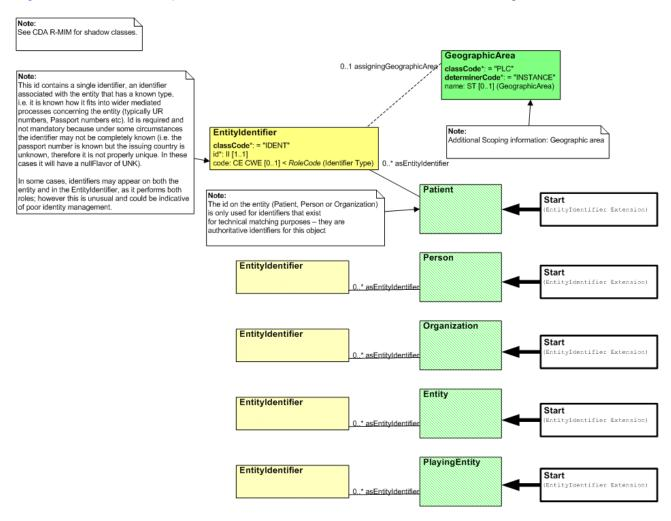


Figure 9.2. CDA R-MIM Representation

9.3 Entitlement

Figure 9.3 CDA R-MIM Representation shows a subset of the CDA R-MIM containing those classes with the relevant Australian CDA extension represented.

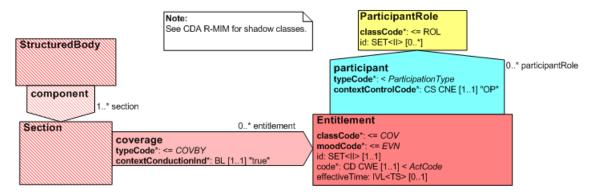


Figure 9.3. CDA R-MIM Representation

9.4 Multiple Birth

Figure 9.4 CDA R-MIM Representation shows a subset of the CDA R-MIM containing those classes with the relevant Australian CDA extension represented.

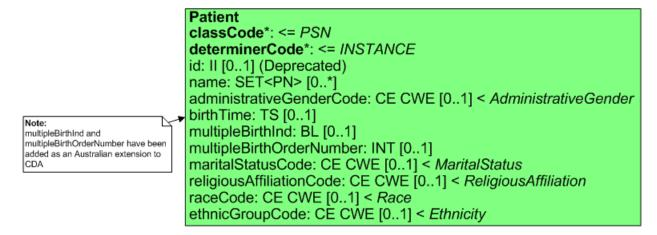


Figure 9.4. CDA R-MIM Representation

9.5 Deceased Time

Figure 9.5 CDA R-MIM Representation shows a subset of the CDA R-MIM containing those classes with the relevant Australian CDA extension represented.

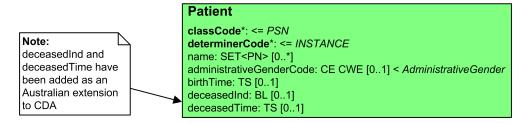


Figure 9.5. CDA R-MIM Representation

9.6 Employment

Figure 9.6 CDA R-MIM Representation shows a subset of the CDA R-MIM containing those classes with the relevant Australian CDA extension represented.

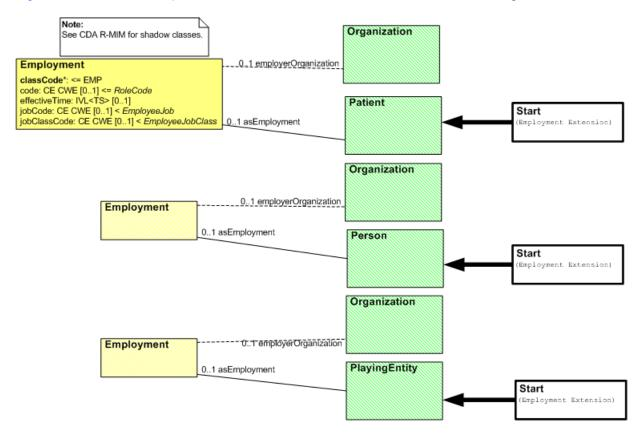


Figure 9.6. CDA R-MIM Representation

9.7 Qualifications

Figure 9.7 CDA R-MIM Representation shows a subset of the CDA R-MIM containing those classes with the relevant Australian CDA extension represented.

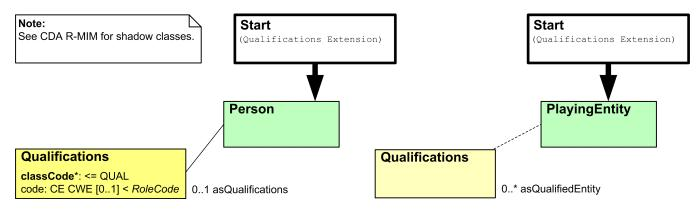


Figure 9.7. CDA R-MIM Representation

9.8 Participant Entity Organization

Figure 9.8 CDA R-MIM Representation shows a subset of the CDA R-MIM containing those classes with the relevant Australian CDA extension represented.

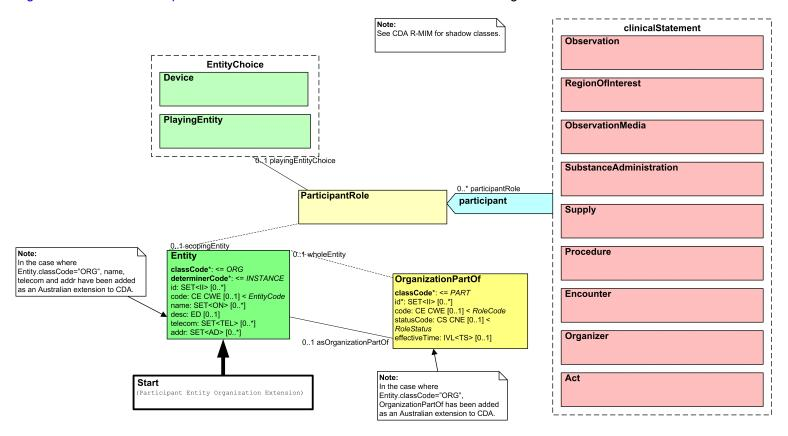


Figure 9.8. CDA R-MIM Representation

10 Vocabularies and Code Sets

This product includes all or a portion of the HL7 Vocabulary, or is derived from the HL7 Vocabulary, subject to a license from Health Level Seven International. Your use of the HL7 Vocabulary also is subject to this license, a copy of which is accessible through the following link: http://www.hl7.org/permalink/?VocabTables. The current complete HL7 Vocabulary is also available through this link. The HL7 Vocabulary is copyright © 1989-2010, Health Level Seven International. All rights reserved. THE HL7 VOCABULARY IS PROVIDED "AS IS." ANY EXPRESS OR IMPLIED WARRANTIES ARE DISCLAIMED, INCLUDING, BUT NOT LIMITED TO, THE IMPLIED WARRANTIES OF MERCHANTABILITY AND FITNESS FOR A PARTICULAR PURPOSE.

Example 10.1. All values

```
code
  code="103.16044.4.1.1"
  codeSystem="1.2.36.1.2001.1001"
  codeSystemName="&NCTIS_CODE_SYSTEM_NAME;"
  displayName="&Mcditional Comments" />
```

Example 10.2. One value

```
<name use="L">
{name}
</name>
```

10.1 HL7: TelecommunicationAddressUse

Code	Value
Н	Home
HP	Primary Home
HV	Vacation Home
WP	Workplace
AS	Answering Service
EC	Emergency Contact
MC	Mobile Contact

Code	Value
PG	Pager

10.2 AS 5017-2006 Health Care Client Identifier Sex

displayName	code	codeSystemName	codeSystem
Male	М	AS 5017-2006 Health Care Client Identifier Sex	2.16.840.1.113883.13.68
Female	F	AS 5017-2006 Health Care Client Identifier Sex	2.16.840.1.113883.13.68
Intersex or Indeterminate	I	AS 5017-2006 Health Care Client Identifier Sex	2.16.840.1.113883.13.68
Not Stated/Inadequately Described	N	AS 5017-2006 Health Care Client Identifier Sex	2.16.840.1.113883.13.68

10.3 AS 5017-2006: Health Care Client Name Usage

Code Set AS 5017-2006 mapped to HL7 Entity Name Use Code

When referencing the following vocabulary tables, if one column in the code set table is bolded, use the code in that column; otherwise use the values in all columns.



Note

CDA Release 2 uses HL7 Data Types Release 1. For some of the AS 5017-2006 values, there are no satisfactory equivalents in the HL7 Entity Name Use R1 code set. In these cases (marked R2), an HL7 Entity Name Use R2 code has been used.



Note

In cases (marked EXT) where there are no suitable HL7 codes, extension codes have been created.

AS 5017-2006 Code	AS 5017-2006 Alternative Code	AS 5017-2006 Descriptor	HL7 Entity Name Use Code	HL7 Entity Name Use Name	HL7 Name Use Definition
1	L	Registered Name (Legal Name)	L	(R1) Legal	(R1) Known as/conventional/the one you use.
2	R	Reporting Name	С	(R1) License	(R1) As recorded on a license, record, certificate, etc. (only if different from legal name).
3	N	Newborn Name	NB	(EXT)	(EXT)
4	В	Professional or Business Name	Α	(R1) Artist/Stage	(R1) Includes writer's pseudonym, stage name, etc.
5	М	Maiden Name (Name at birth)	М	(R2) Maiden Name	A name used prior to marriage.
8	0	Other Name (Alias)	P	(R1) Pseud- onym	(R1) A self-asserted name that the person is using or has used.

10.4 AS 4846-2006: Health Care Provider Organisation Name Usage

Code Set AS 5017-2006 Organisation Name Usage mapped to HL7 Name Use Code

When referencing the following vocabulary tables, if one column in the code set table is bolded, use the code in that column; otherwise use the values in all columns.



Note

There are no suitable HL7 codes, so extension codes have been created.

AS 4846-2006 Code	AS 4846-2006 Alternative Code	AS 4846-2006 Descriptor	HL7 Name Use Code	HL7 Name Use Name	HL7 Name Use Definition
1	U	Organizational unit/section/division name	ORGU	(EXT)	(EXT)
2	S	Service location name	ORGS	(EXT)	(EXT)
3	В	Business name	ORGB	(EXT)	(EXT)
4	L	Locally used name	ORGL	(EXT)	(EXT)
5	А	Abbreviated name	ORGA	(EXT)	(EXT)
6	E	Enterprise name	ORGE	(EXT)	(EXT)
8	Х	Other	ORGX	(EXT)	(EXT)
9	Υ	Unknown	ORGY	(EXT)	(EXT)

10.5 AS 5017-2006: Health Care Client Source of Death Notification

displayName	code	codeSystemName	codeSystem
Official death certificate or death register	D	AS 5017-2006 Health Care Client Source of Death Notification	2.16.840.1.113883.13.64
Health Care Provider	Н	AS 5017-2006 Health Care Client Source of Death Notification	2.16.840.1.113883.13.64
Relative	R	AS 5017-2006 Health Care Client Source of Death Notification	2.16.840.1.113883.13.64
Other	0	AS 5017-2006 Health Care Client Source of Death Notification	2.16.840.1.113883.13.64
Unknown	U	AS 5017-2006 Health Care Client Source of Death Notification	2.16.840.1.113883.13.64

10.6 AS 5017-2006: Health Care Client Identifier Address Purpose

AS 5017-2006 mapped to HL7 AddressUse Code

When referencing the following vocabulary tables, if one column in the code set table is bolded, use the code in that column; otherwise use the values in all columns.

AS 5017-2006 Code	AS 5017-2006 Alternative Code	AS 5017-2006 Descriptor	HL7 AddressUse Code	HL7 AddressUse Name	HL7 AddressUse Definition
1	В	Business	WP	Work Place	An office address. First choice for business related contacts during business hours.
2	М	Mailing or Postal	PST	Postal Address	Used to send mail.
3	Т	Temporary Accommodation (individual provider only)	ТМР	Temporary Address	A temporary address, may be good for visit or mailing.
4	R	Residential (permanent) (individual provider only)	Н	Home Address	A communication address at a home.
9	U	Not Stated/Unknown/Inadequately Described	In this case simply omit the Address Use Code		

184

10.7 AS 5017-2006: Health Care Client Identifier Geographic Area

displayName	code	codeSystemName	codeSystem
Local Client (Unit Record) Identifier	L	AS 5017-2006 Health Care Client Identifier Geographic Area	2.16.840.1.113883.13.63
Area/Region/District Identifier	А	AS 5017-2006 Health Care Client Identifier Geographic Area	2.16.840.1.113883.13.63
State or Territory Identifier	S	AS 5017-2006 Health Care Client Identifier Geographic Area	2.16.840.1.113883.13.63
National Identifier	N	AS 5017-2006 Health Care Client Identifier Geographic Area	2.16.840.1.113883.13.63

10.8 AS 5017-2006: Health Care Client Electronic Communication Medium

When referencing the following vocabulary tables, if one column in the code set table is bolded, use the code in that column; otherwise use the values in all columns.

AS 5017-2006 Code	AS 5017-2006 Descriptor	AS 5017-2006 Alternative Code	HL7 URLScheme Code	HL7 URLScheme Name	HL7 URLScheme Definition
1	Telephone (excluding mobile telephone)	Т	tel	Telephone	A voice telephone number.
2	Mobile (cellular) telephone NOTE: Mobile will also need a Telecommunication- Address Use code of MC (Mobile Contact) (see HL7: TelecommunicationAddressUse)	М	tel	Telephone	A voice telephone number.
3	Facsimile machine	F	fax	Fax	A telephone number served by a fax device.
4	Pager NOTE: Pager will also need a TelecommunicationAddress Use code of PG (Pager) (see HL7: TelecommunicationAddressUse)	Р	tel	Telephone	A voice telephone number
5	Email	Е	mailto	Mailto	Electronic mail address.

AS 5017-2006 Code	AS 5017-2006 Descriptor	AS 5017-2006 Alternative Code	HL7 URLScheme Code	HL7 URLScheme Name	HL7 URLScheme Definition
6	URL	U	Use the most appropriate code from the list below:		
			file	File	Host-specific local file names [RCF 1738]. Note that the file scheme works only for local files. There is little use for exchanging local file names between systems, since the receiving system likely will not be able to access the file.
			ftp	FTP	The File Transfer Protocol (FTP).
			http	HTTP	Hypertext Transfer Protocol.
			mllp	MLLP	The traditional HL7 Minimal Lower Layer Protocol. The URL has the form of a common IP URL e.g., mllp:// <host>:<port>/ with <host> being the IP address or DNS hostname and <port> being a port number on which the MLLP protocol is served.</port></host></port></host>
			modem	Modem	A telephone number served by a modem device.
			nfs	NFS	Network File System protocol. Some sites use NFS servers to share data files.
			telnet	Telnet	Reference to interactive sessions. Some sites, (e.g., laboratories) have TTY based remote query sessions that can be accessed through telnet.

10.9 AS 5017-2006: Health Care Client Electronic Communication Usage Code

AS 5017-2006 mapped to HL7 TelecommunicationAddressUse (HL7 TAU) Code

When referencing the following vocabulary tables, if one column in the code set table is bolded, use the code in that column; otherwise use the values in all columns.

Code	Descriptor	Alternative Code	HL7 TAU Code	HL7 TAU Name	HL7 TAU Description
1	Business	В	WP	Work place	An office address. First choice for business related contacts during business hours.
2	Personal	P	Н	Home address	A communication address at a home, attempted contacts for business purposes might intrude privacy and chances are one will contact family or other household members instead of the person one wishes to call. Typically used with urgent cases, or if no other contacts are available.
3	Both business and personal use	А	WP H	Both Work place and Home address	

10.10 AS 5017-2006 Australian State/Territory Identifier - Postal

Code	Descriptor
NSW	New South Wales
VIC	Victoria
QLD	Queensland
SA	South Australia
WA	Western Australia
TAS	Tasmania
NT	Northern Territory
ACT	Australian Capital Territory
U	Unknown

10.11 AS 5017-2006 Health Care Client Identifier Date Accuracy Indicator

The data elements that use this value set consist of a combination of three codes, each of which denotes the accuracy of one date component:

A – The referred date component is accurately known.

E – The referred date component is an estimate.

U – The referred date component is unknown.

The data elements that use this value set contain positional fields (DMY).

Field 1 (D) – refers to the accuracy of the day component.

Field 2 (M) – refers to the accuracy of the month component.

Field 3 (Y) – refers to the accuracy of the year component.



Note

The order of the date components in the HL7 date and time datatypes (YYYYMMDD) is the reverse of that specified above.

The possible combinations are as follows:

code	descriptor
AAA	Accurate date
AAE	Accurate day and month, estimated year
AEA	Accurate day, estimated month, accurate year
AAU	Accurate day and month, unknown year
AUA	Accurate day, unknown month, accurate year
AEE	Accurate day, estimated month and year
AUU	Accurate day, unknown month and year

code	descriptor
AEU	Accurate day, estimated month, unknown year
AUE	Accurate day, unknown month
EEE	Estimated date
EEA	Estimated day and month, accurate year
EAE	Estimated day, accurate month
EEU	Estimated day and month, unknown year
EUE	Estimated day, unknown month, estimated year
EAA	Estimated day, accurate month and year
EUU	Estimated day, unknown month and year
EAU	Estimated day, accurate month, unknown year
EUA	Estimated day, unknown month, accurate year
UUU	Unknown date
UUA	Unknown day and month, accurate year
UAU	Unknown day, accurate month, unknown year
UUE	Unknown day and month, estimated year
UEU	Unknown day, estimated month, unknown year
UAA	Unknown day, accurate month and year
UEE	Unknown day, estimated month and year
UAE	Unknown day, accurate month, estimated year
UEA	Unknown day, estimated month, accurate year

10.12 NCTIS: Admin Codes - Document Status

displayName	code	codeSystemName	codeSystem
Interim	I	NCTIS Document Status Values	1.2.36.1.2001.1001.101.104.20104
Final	F	NCTIS Document Status Values	1.2.36.1.2001.1001.101.104.20104
Withdrawn	W	NCTIS Document Status Values	1.2.36.1.2001.1001.101.104.20104

10.13 NCTIS: Admin Codes - Entitlement Type

displayName	code	codeSystemName	codeSystem
Medicare Benefits	1	NCTIS Entitlement Type Values	1.2.36.1.2001.1001.101.104.16047
Pensioner Concession	2	NCTIS Entitlement Type Values	1.2.36.1.2001.1001.101.104.16047
Commonwealth Seniors Health Concession	3	NCTIS Entitlement Type Values	1.2.36.1.2001.1001.101.104.16047
Health Care Concession	4	NCTIS Entitlement Type Values	1.2.36.1.2001.1001.101.104.16047
Repatriation Health Gold Benefits	5	NCTIS Entitlement Type Values	1.2.36.1.2001.1001.101.104.16047
Repatriation Health White Benefits	6	NCTIS Entitlement Type Values	1.2.36.1.2001.1001.101.104.16047
Repatriation Health Orange Benefits	7	NCTIS Entitlement Type Values	1.2.36.1.2001.1001.101.104.16047
Safety Net Concession	8	NCTIS Entitlement Type Values	1.2.36.1.2001.1001.101.104.16047
Safety Net Entitlement	9	NCTIS Entitlement Type Values	1.2.36.1.2001.1001.101.104.16047
Medicare Prescriber Number	10	NCTIS Entitlement Type Values	1.2.36.1.2001.1001.101.104.16047
Medicare Pharmacy Approval Number	11	NCTIS Entitlement Type Values	1.2.36.1.2001.1001.101.104.16047

10.14 HL7 v3 CDA: Act.moodCode

Code	Value	Definition
EVN	Event	The entry defines an actual occurrence of an event.
INT	Intent	The entry is intended or planned.
APT	Appointment	The entry is planned for a specific time and place.
ARQ	Appointment Request	The entry is a request for the booking of an appointment.
PRMS	Promise	A commitment to perform the stated entry.
PRP	Proposal	A proposal that the stated entry be performed.
RQO	Request	A request or order to perform the stated entry.
DEF	Definition	The entry defines a service (master).

10.15 METeOR 291036: Indigenous Status

displayName	code	codeSystemName	codeSystem
Aboriginal but not Torres Strait Islander origin	1	METeOR Indigenous Status	2.16.840.1.113883.3.879.291036
Torres Strait Islander but not Aboriginal origin	2	METeOR Indigenous Status	2.16.840.1.113883.3.879.291036
Both Aboriginal and Torres Strait Islander origin	3	METeOR Indigenous Status	2.16.840.1.113883.3.879.291036
Neither Aboriginal nor Torres Strait Islander origin	4	METeOR Indigenous Status	2.16.840.1.113883.3.879.291036
Not stated/inadequately described	9	METeOR Indigenous Status	2.16.840.1.113883.3.879.291036

10.16 NCTIS: Admin Codes - Result Status

displayName	code	codeSystemName	codeSystem
Registered [No result yet available.]	1	NCTIS Result Status Values	1.2.36.1.2001.1001.101.104.16501
Interim [This is an initial or interim result: data may be missing or verification not been performed.]	2	NCTIS Result Status Values	1.2.36.1.2001.1001.101.104.16501
Final [The result is complete and verified by the responsible practitioner.]	3	NCTIS Result Status Values	1.2.36.1.2001.1001.101.104.16501
Amended [The result has been modified subsequent to being Final, and is complete and verified by the practitioner.]	4	NCTIS Result Status Values	1.2.36.1.2001.1001.101.104.16501
Cancelled / Aborted [The result is not available because the examination was not started or completed.]	5	NCTIS Result Status Values	1.2.36.1.2001.1001.101.104.16501

196

10.17 NCTIS: Admin Codes - Anatomical Region

displayName	code	codeSystemName	codeSystem
Head	1	NCTIS Anatomical Region Values	1.2.36.1.2001.1001.101.104.17008
Neck	2	NCTIS Anatomical Region Values	1.2.36.1.2001.1001.101.104.17008
Chest	3	NCTIS Anatomical Region Values	1.2.36.1.2001.1001.101.104.17008
Cardiac	4	NCTIS Anatomical Region Values	1.2.36.1.2001.1001.101.104.17008
Breast	5	NCTIS Anatomical Region Values	1.2.36.1.2001.1001.101.104.17008
Abdomen	6	NCTIS Anatomical Region Values	1.2.36.1.2001.1001.101.104.17008
Pelvis	7	NCTIS Anatomical Region Values	1.2.36.1.2001.1001.101.104.17008
Upper Limb	8	NCTIS Anatomical Region Values	1.2.36.1.2001.1001.101.104.17008
Lower Limb	9	NCTIS Anatomical Region Values	1.2.36.1.2001.1001.101.104.17008
Cervical Spine	10	NCTIS Anatomical Region Values	1.2.36.1.2001.1001.101.104.17008
Thoracic Spine	11	NCTIS Anatomical Region Values	1.2.36.1.2001.1001.101.104.17008
Lumbar Spine	12	NCTIS Anatomical Region Values	1.2.36.1.2001.1001.101.104.17008
Whole Body	13	NCTIS Anatomical Region Values	1.2.36.1.2001.1001.101.104.17008

10.18 CodeSystem OIDs



Note

The entries in the codeSystem (Name) column enable identification of the codeSystem OID to be used, but may not be the proper name of that codeSystem, i.e. the value of the codeSystemName attribute. The value of codeSystemName associated with the OID in the HL7 OID Registry">HL7 OID Registry1.

codeSystem (OID)	codeSystem (Name)
1.2.36.1.2001.1001.101	NCTIS Data Components
2.16.840.1.113883.13.62	1220.0 - ANZSCO - Australian and New Zealand Standard Classification of Occupations, First Edition, Revision 1
2.16.840.1.113883.13.65	AIHW Mode of Separation
2.16.840.1.113883.6.96	SNOMED CT
2.16.840.1.113883.6.96	SNOMED CT-AU
1.2.36.1.2001.1004.100	Australian Medicines Terminology (AMT) v2
2.16.840.1.113883.6.96	Australian Medicines Terminology (AMT) v3
2.16.840.1.113883.6.1	LOINC

¹ http://www.hl7.org/oid/index.cfm?ref=footer

10.19 HL7: Result Status

HL7 Table 0123 - Result Status

displayName	code	codeSystemName	codeSystem
Correction to results	С	HL7 Result Status	2.16.840.1.113883.12.123
Final results; results stored and verified. Can only be changed with a corrected result.	F	HL7 Result Status	2.16.840.1.113883.12.123
No results available; specimen received, procedure incomplete	I	HL7 Result Status	2.16.840.1.113883.12.123
Order received; specimen not yet received	0	HL7 Result Status	2.16.840.1.113883.12.123
Preliminary: A verified early result is available, final results not yet obtained	Р	HL7 Result Status	2.16.840.1.113883.12.123
Results stored; not yet verified	R	HL7 Result Status	2.16.840.1.113883.12.123
No results available; procedure scheduled, but not done	S	HL7 Result Status	2.16.840.1.113883.12.123
Some, but not all, results available	Α	HL7 Result Status	2.16.840.1.113883.12.123
No results available; Order canceled	Х	HL7 Result Status	2.16.840.1.113883.12.123
No order on record for this test. (Used only on queries)	Y	HL7 Result Status	2.16.840.1.113883.12.123
No record of this patient. (Used only on queries)	Z	HL7 Result Status	2.16.840.1.113883.12.123

Appendix A. CDA Narratives

CDA requires that each section in its body include a narrative block, containing a clinically complete version of the section's encoded content using custom hypertext markup defined by HL7. The narrative is the human-readable and attestable part of a CDA document, and **SHALL** stand alone as an accurate representation of the content of the document without any need to consult entries in the body.

There is no canonical markup for specific CDA components, but some conformance points apply:

- The narrative block **SHALL** be encapsulated within the text component of the CDA section.
- The narrative contents **SHALL** conform to the requirements specified in the CDA Rendering Specification.
 - In accordance with the requirement to completely represent section contents, values of codedText or codeableText data elements defined in the SCS SHALL include an originalText or a displayName component (or both). Where available, the originalText SHOULD be found in the narrative, otherwise the displayName SHOULD be found in the narrative.
- The narrative contents SHALL completely and accurately represent the clinical information encoded in the section.
 Content SHALL NOT be omitted from the narrative.
- The narrative **SHALL** conform to the content requirements of the CDA specification [HL7CDAR2] and the XML Schema.

Clinical judgement is required to determine the appropriate presentation for narrative. NEHTA may release additional guidance in this regard. The examples provided in sections of this document offer some guidance for narrative block markup and may be easily adapted as boilerplate markup.

This page is intentionally left blank.

Reference List

[ABS2006] Australian Bureau of Statistics, September 2006, 1220.0 - ANZSCO - Australian and New Zealand

Standard Classification of Occupations, First Edition, 2006, accessed 28 August 2013.

http://www.abs.gov.au/AUSSTATS/abs@.nsf/allprimarymainfeatures/-

F6A0BB67C088F217CA2575DF001CADC7?opendocument

[ABS2008] Australian Bureau of Statistics, May 2008, Standard Australian Classification of Countries (SACC) Cat.

No. 1269, accessed 15 March 2010.

http://www.abs.gov.au/ausstats/abs@.nsf/mf/1269.0

[ABS2009] Australian Bureau of Statistics, 25 June 2009, 1220.0 - ANZSCO - Australian and New Zealand Standard

Classification of Occupations, First Edition, Revision 1, accessed 28 August 2013.

http://www.abs.gov.au/AUSSTATS/abs@.nsf/allprimarymainfeatures/-

E8A05691E35F4376CA257B9500138A52?opendocument

[HL7CDAR2] Health Level Seven, Inc., January 2010, HL7 Clinical Document Architecture, Release 2, accessed 17

July 2014.

http://www.hl7.org/implement/standards/product_brief.cfm?product_id=7

[HL7RIM] Health Level Seven, Inc., January 2010, HL7 Version 3 Standard – Reference Information Model, accessed

15 March 2010.

http://www.hl7.org/v3ballot/html/infrastructure/rim/rim.htm

[HL7V3] Health Level Seven, Inc., January 2010, HL7 Version 3 Standard, accessed 15 March 2010.

http://www.hl7.org/v3ballot2010jan/html/welcome/introduction/index.htm

[HL7V3DT] Health Level Seven, Inc., January 2010, HL7 V3 RIM, Data types and Vocabulary, accessed 26 August

2014.

http://www.hl7.org/memonly/downloads/v3edition.cfm

[IHTS2010] International Health Terminology Standards Development Organisation, January 2010, SNOMED CT,

accessed 15 March 2010.

http://www.ihtsdo.org/snomed-ct

[INFO2009] Canada Health Infoway, CDA Validation Tools: infoway_release_2_2X_18.zip, accessed 18 November

2009.

http://www.hl7.org/memonly/downloads/v3edition.cfm

[ISO2004a] International Organization for Standardization, 2004, ISO 8601:2004 - Data elements and interchange

formats - Information interchange - Representation of dates and times, Edition 3 (Monolingual), accessed

09 November 2009.

http://www.iso.org/iso/iso catalogue/catalogue tc/catalogue detail.htm?csnumber=40874

[ISO2008a] International Organization for Standardization, 2008, ISO 21090:2008 – Health Informatics – Harmonized

data types for information interchange, Edition 1 (Monolingual), accessed 09 November 2009. http://www.iso.org/iso/iso_catalogue/catalogue_tc/catalogue_detail.htm?csnumber=35646

[NEHT2005a] National E-Health Transition Authority, 25 May 2005, NEHTA Acronyms, Abbreviations & Glossary of

Terms, Version 1.2, accessed 17 July 2014.

http://www.nehta.gov.au/component/docman/doc_download/8-clinical-information-glossary-v12

[NEHT2007b] National E-Health Transition Authority, 17 August 2007, Interoperability Framework, Version 2.0, accessed

17 July 2014.

http://www.nehta.gov.au/implementation-resources/ehealth-foundations/EP-1144-2007/NEHTA-1146-2007

[NEHT2010c] National E-Health Transition Authority, September 2010, Data Types in NEHTA Specifications: A Profile

of the ISO 21090 Specification, Version 1.0, accessed 20 July 2014.

https://www.nehta.gov.au/implementation-resources/clinical-documents/EP-1135-2010/NEHTA-1136-2010

[NEHT2011v] National E-Health Transition Authority, 20 July 2011, Participation Data Specification, Version 3.2, accessed

20 Jul 2014.

https://www.nehta.gov.au/implementation-resources/clinical-documents/EP-1224-2011/NEHTA-0794-2011 [NEHT2012s] National E-Health Transition Authority, 07 March 2012, CDA Rendering Specification, Version 1.0. http://www.nehta.gov.au/implementation-resources/clinical-documents/EP-1094-2011/NEHTA-1199-2012 [NEHT2013ar] National E-Health Transition Authority, 31 December 2014, eHealth Diagnostic Imaging Report Information Requirements, Version 1.1. https://www.nehta.gov.au/implementation-resources/clinical-documents/EP-1883-2014/NEHTA-1886-2014 [NEHT2013z] National E-Health Transition Authority, 31 December 2014, Diagnostic Imaging Report Structured Content Specification, Version 1.0. https://www.nehta.gov.au/implementation-resources/clinical-documents/EP-1883-2014/NEHTA-1527-2014 Network Working Group, 1997, RFC2119 - Key words for use in RFCs to Indicate Requirement Levels, [RFC2119] accessed 17 July 2014. http://www.fags.org/rfcs/rfc2119.html [RFC3066] Network Working Group, 2001, RFC3066 - Tags for the Identification of Languages, accessed 13 April 2010. http://www.ietf.org/rfc/rfc3066.txt [RING2009] Ringholm, 2009, CDA Examples, accessed 15 March 2010. http://www.ringholm.de/download/CDA R2 examples.zip Standards Australia, 2006, AS 4846 (2006) – Health Care Provider Identification, accessed 17 July 2014. [SA2006a] http://infostore.saiglobal.com/store/Details.aspx?ProductID=318554 [SA2006b] Standards Australia, 2006, AS 5017 (2006) - Health Care Client Identification, accessed 17 July 2014. http://infostore.saiglobal.com/store/Details.aspx?ProductID=320426 Standards Australia, 2012, AS 4700.2 (2012) - Implementation of Health Level Seven (HL7) Version 2.4 [SA2012a] - Part 2: Pathology and diagnostic imaging (diagnostics). http://www.saiglobal.com/online/ [UCUM] The Unified Code for Units of Measure, 2009, The Unified Code for Units of Measure, accessed 01 November 2012. http://unitsofmeasure.org/trac/