

Detailed Clinical Model Specification

Medicare Repositories Version 1.0

22 December 2011

Approved for External Release

National E-Health Transition Authority Ltd

Level 25 56 Pitt Street Sydney NSW 2000 Australia www.nehta.gov.au

Disclaimer

NEHTA makes the information and other material ("Information") in this document available in good faith but without any representation or warranty as to its accuracy or completeness. NEHTA cannot accept any responsibility for the consequences of any use of the Information. As the Information is of a general nature only, it is up to any person using or relying on the Information to ensure that it is accurate, complete and suitable for the circumstances of its use.

Document Control

This document is maintained in electronic form and is uncontrolled in printed form. It is the responsibility of the user to verify that this copy is the latest revision.

Copyright © 2011 National E-Health Transition Authority Ltd. (NEHTA)

This document contains information which is protected by copyright. All Rights Reserved. No part of this work may be reproduced or used in any form or by any means—graphic, electronic, or mechanical, including photocopying, recording, taping, or information storage and retrieval systems—without the permission of NEHTA. All copies of this document must include the copyright and other information contained on this page.

ii v 1.0

nehta Document Information

Document Information

Document owner

Document Owner

The National Clinical Terminology and Information Service

Change history

Version	Date	Comments
1.0	22 Dec 2011	Initial public release.

Related documents

Name	Version/Release Date
NEHTA Acronyms, Abbreviations & Glossary of Terms	Version 1.2, Issued 25 May 2005
Participation Data Specification	Version 3.2, Issued 20 July 2011

Included Detailed Clinical Models

This specification contains the following Detailed Clinical Models:

- 1. ACD Custodian Entry, version 1.0
- 2. Australian Organ Donor Register Entry, version 1.0
- 3. Medicare/DVA Funded Service, version 1.0
- 4. Pharmaceutical Benefit Item, version 1.0
- 5. Vaccine Cancellation Reason, version 1.0

This page is intentionally left blank.

iv v 1.0

nehta Acknowledgements

Acknowledgements

NEHTA would like to thank the following organisations and individuals for their contribution to these data specifications:

- · Standards Australia;
- · Members of the Australian DataTypes Project;
- · Australian Institute of Health and Welfare; and
- · Ocean Informatics.

This page is intentionally left blank.

vi v 1.0

Table of Contents

1.	Introduction	
	1.1. Purpose and Scope	
	1.2. Intended Audience	
	1.3. Background	
	1.4. Terminology	2
2.	ACD Custodian Entry Detailed Clinical Model	
	2.1. Purpose	3
	2.2. UML Class Diagram	
	2.3. ACD CUSTODIAN ENTRY	5
	2.4. INFORMATION PROVIDER	6
	2.5. SUBJECT	
	2.6. ACD Custodian Entry Instance Identifier	
	2.7. LINK	
	2.8. Link Nature	
	2.9. Link Nature Values	
	2.10. Link Role	
	2.11. Link Role Values	
	2.12. Link Target	
	2.13. Detailed Clinical Model Identifier	
3	Australian Organ Donor Register Entry Detailed Clinical Model	
J.	3.1. Purpose	・ つ1
	3.2. Use	
	3.3. UML Class Diagram	
	3.4. AUSTRALIAN ORGAN DONOR REGISTER ENTRY	
	3.5. Date of Initial Registration	
	3.6. Donation Decision	
	3.7. ORGAN AND TISSUE DONATION DETAILS	
	3.8. Bone Tissue Indicator	
	3.9. Eye Tissue Indicator	
	3.10. Heart Indicator	
	3.11. Heart Valve Indicator	
	3.12. Kidney Indicator	
	3.13. Liver Indicator	
	3.14. Lungs Indicator	
	3.15. Pancreas Indicator	
	3.16. Skin Tissue Indicator	
	3.17. INFORMATION PROVIDER	
	3.18. SUBJECT	
	3.19. Australian Organ Donor Register Entry Instance Identifier	
	3.20. LINK	
	3.21. Link Nature	
	3.22. Link Nature Values	. 45
	3.23. Link Role	. 47
	3.24. Link Role Values	
	3.25. Link Target	
	3.26. Detailed Clinical Model Identifier	
4.	Medicare/DVA Funded Service Detailed Clinical Model	
	4.1. Purpose	
	4.2. Use	
	4.3. UML Class Diagram	
	4.4. MEDICARE/DVA FUNDED SERVICE	5
	4.5. Date of Service	
	4.6. Medicare MBS/DVA Item	
	4.7. Medicare MBS/DVA Item Values	
	4.8. Service in Hospital Indicator	
	T.O. Oct 100 III 1 100pital IIIaloatol	

	4.9. SERVICE REQUESTER	
	4.10. SERVICE PROVIDER	
	4.11. INFORMATION PROVIDER	
	4.12. SUBJECT	
	4.13. Medicare/DVA Funded Service Instance Identifier	
	4.14. LINK	
	4.15. Link Nature	
	4.16. Link Nature Values	
	4.17. Link Role	
	4.18. Link Role Values	
	4.19. Link Target	
_	4.20. Detailed Clinical Model Identifier	
Э.	Pharmaceutical Benefit Item Detailed Clinical Model	
	5.1. Purpose	
	5.2. Use	
	5.3. UML Class Diagram	
	5.5. PBS/RPBS Item Code	
	5.7. PBS/RPBS Manufacturer Code	
	5.8. PBS/RPBS Manufacturer Code Values	
	5.9. Pharmaceutical Item Brand	
	5.10. Pharmaceutical Item Generic Name	
	5.11. Pharmaceutical Item Form and Strength	
	5.12. Date of Supply	
	5.13. Date of Prescribing	
	5.14. Quantity	
	5.15. Number of Repeats	
	5.17. SUBJECT	. 98
	5.17. SUBJECT	. 98 100
	5.17. SUBJECT 5.18. Pharmaceutical Benefit Item Instance Identifier 5.19. LINK	. 98 100 101
	5.17. SUBJECT 5.18. Pharmaceutical Benefit Item Instance Identifier 5.19. LINK 5.20. Link Nature	. 98 100 101 102
	5.17. SUBJECT 5.18. Pharmaceutical Benefit Item Instance Identifier 5.19. LINK 5.20. Link Nature 5.21. Link Nature Values	. 98 100 101 102 103
	5.17. SUBJECT 5.18. Pharmaceutical Benefit Item Instance Identifier 5.19. LINK 5.20. Link Nature 5.21. Link Nature Values 5.22. Link Role	. 98 100 101 102 103 105
	5.17. SUBJECT 5.18. Pharmaceutical Benefit Item Instance Identifier 5.19. LINK 5.20. Link Nature 5.21. Link Nature Values 5.22. Link Role 5.23. Link Role Values	. 98 100 101 102 103 105 107
	5.17. SUBJECT 5.18. Pharmaceutical Benefit Item Instance Identifier 5.19. LINK 5.20. Link Nature 5.21. Link Nature Values 5.22. Link Role 5.23. Link Role Values 5.24. Link Target	. 98 100 101 102 103 105 107 109
0	5.17. SUBJECT 5.18. Pharmaceutical Benefit Item Instance Identifier 5.19. LINK 5.20. Link Nature 5.21. Link Nature Values 5.22. Link Role 5.23. Link Role Values 5.24. Link Target 5.25. Detailed Clinical Model Identifier	. 98 100 101 102 103 105 107 109
6.	5.17. SUBJECT 5.18. Pharmaceutical Benefit Item Instance Identifier 5.19. LINK 5.20. Link Nature 5.21. Link Nature Values 5.22. Link Role 5.23. Link Role Values 5.24. Link Target 5.25. Detailed Clinical Model Identifier Vaccine Cancellation Reason Detailed Clinical Model	. 98 100 101 102 103 105 107 109 110
6.	5.17. SUBJECT 5.18. Pharmaceutical Benefit Item Instance Identifier 5.19. LINK 5.20. Link Nature 5.21. Link Nature Values 5.22. Link Role 5.23. Link Role Values 5.24. Link Target 5.25. Detailed Clinical Model Identifier Vaccine Cancellation Reason Detailed Clinical Model 6.1. Purpose	. 98 100 101 102 103 105 107 109 110 111
6.	5.17. SUBJECT 5.18. Pharmaceutical Benefit Item Instance Identifier 5.19. LINK 5.20. Link Nature 5.21. Link Nature Values 5.22. Link Role 5.23. Link Role Values 5.24. Link Target 5.25. Detailed Clinical Model Identifier Vaccine Cancellation Reason Detailed Clinical Model 6.1. Purpose 6.2. Use	. 98 100 101 102 103 105 107 109 110 111 111
6.	5.17. SUBJECT 5.18. Pharmaceutical Benefit Item Instance Identifier 5.19. LINK 5.20. Link Nature 5.21. Link Nature Values 5.22. Link Role 5.23. Link Role Values 5.24. Link Target 5.25. Detailed Clinical Model Identifier Vaccine Cancellation Reason Detailed Clinical Model 6.1. Purpose 6.2. Use 6.3. Misuse	. 98 100 101 102 103 105 107 109 110 111 111
6.	5.17. SUBJECT 5.18. Pharmaceutical Benefit Item Instance Identifier 5.19. LINK 5.20. Link Nature 5.21. Link Nature Values 5.22. Link Role 5.23. Link Role Values 5.24. Link Target 5.25. Detailed Clinical Model Identifier Vaccine Cancellation Reason Detailed Clinical Model 6.1. Purpose 6.2. Use 6.3. Misuse 6.4. UML Class Diagram	. 98 100 101 102 103 105 107 110 111 111 111 111
6.	5.17. SUBJECT 5.18. Pharmaceutical Benefit Item Instance Identifier 5.19. LINK 5.20. Link Nature 5.21. Link Nature Values 5.22. Link Role 5.23. Link Role Values 5.24. Link Target 5.25. Detailed Clinical Model Identifier Vaccine Cancellation Reason Detailed Clinical Model 6.1. Purpose 6.2. Use 6.3. Misuse 6.4. UML Class Diagram 6.5. VACCINE CANCELLATION REASON	. 98 100 101 102 103 105 107 110 111 111 111 112 113
6.	5.17. SUBJECT 5.18. Pharmaceutical Benefit Item Instance Identifier 5.19. LINK 5.20. Link Nature 5.21. Link Nature Values 5.22. Link Role 5.23. Link Role Values 5.24. Link Target 5.25. Detailed Clinical Model Identifier Vaccine Cancellation Reason Detailed Clinical Model 6.1. Purpose 6.2. Use 6.3. Misuse 6.4. UML Class Diagram 6.5. VACCINE CANCELLATION REASON 6.6. Vaccine Cancellation Reason Type	. 98 100 101 102 103 105 107 110 111 111 111 112 113 115
6.	5.17. SUBJECT 5.18. Pharmaceutical Benefit Item Instance Identifier 5.19. LINK 5.20. Link Nature 5.21. Link Nature Values 5.22. Link Role 5.23. Link Role Values 5.24. Link Target 5.25. Detailed Clinical Model Identifier Vaccine Cancellation Reason Detailed Clinical Model 6.1. Purpose 6.2. Use 6.3. Misuse 6.4. UML Class Diagram 6.5. VACCINE CANCELLATION REASON 6.6. Vaccine Cancellation Reason Type 6.7. Vaccine Cancellation Reason Type Values	. 98 100 101 102 103 105 107 109 110 111 111 111 113 115 116
6.	5.17. SUBJECT 5.18. Pharmaceutical Benefit Item Instance Identifier 5.19. LINK 5.20. Link Nature 5.21. Link Nature Values 5.22. Link Role 5.23. Link Role Values 5.24. Link Target 5.25. Detailed Clinical Model Identifier Vaccine Cancellation Reason Detailed Clinical Model 6.1. Purpose 6.2. Use 6.3. Misuse 6.4. UML Class Diagram 6.5. VACCINE CANCELLATION REASON 6.6. Vaccine Cancellation Reason Type 6.7. Vaccine Cancellation Reason Type Values 6.8. Vaccine Cancellation Reason Period	. 98 100 101 102 103 105 107 109 110 111 111 113 115 116 117
6.	5.17. SUBJECT 5.18. Pharmaceutical Benefit Item Instance Identifier 5.19. LINK 5.20. Link Nature 5.21. Link Nature Values 5.22. Link Role 5.23. Link Role 5.24. Link Target 5.25. Detailed Clinical Model Identifier Vaccine Cancellation Reason Detailed Clinical Model 6.1. Purpose 6.2. Use 6.3. Misuse 6.4. UML Class Diagram 6.5. VACCINE CANCELLATION REASON 6.6. Vaccine Cancellation Reason Type 6.7. Vaccine Cancellation Reason Type Values 6.8. Vaccine Cancellation Reason Period 6.9. Vaccine Cancellation Reason Comment	. 98 100 101 102 103 105 107 109 110 111 111 112 113 115 116 117
6.	5.17. SUBJECT 5.18. Pharmaceutical Benefit Item Instance Identifier 5.19. LINK 5.20. Link Nature 5.21. Link Nature Values 5.22. Link Role 5.23. Link Role Values 5.24. Link Target 5.25. Detailed Clinical Model Identifier Vaccine Cancellation Reason Detailed Clinical Model 6.1. Purpose 6.2. Use 6.3. Misuse 6.4. UML Class Diagram 6.5. VACCINE CANCELLATION REASON 6.6. Vaccine Cancellation Reason Type 6.7. Vaccine Cancellation Reason Type 6.7. Vaccine Cancellation Reason Type Values 6.8. Vaccine Cancellation Reason Period 6.9. Vaccine Cancellation Reason Comment 6.10. INFORMATION PROVIDER	. 98 100 101 102 103 105 107 109 110 111 111 1113 115 116 117 118
6.	5.17. SUBJECT 5.18. Pharmaceutical Benefit Item Instance Identifier 5.19. LINK 5.20. Link Nature 5.21. Link Nature Values 5.22. Link Role 5.23. Link Role Values 5.24. Link Target 5.25. Detailed Clinical Model Identifier Vaccine Cancellation Reason Detailed Clinical Model 6.1. Purpose 6.2. Use 6.3. Misuse 6.4. UML Class Diagram 6.5. VACCINE CANCELLATION REASON 6.6. Vaccine Cancellation Reason Type 6.7. Vaccine Cancellation Reason Type 6.8. Vaccine Cancellation Reason Type Values 6.8. Vaccine Cancellation Reason Period 6.9. Vaccine Cancellation Reason Comment 6.10. INFORMATION PROVIDER 6.11. SUBJECT	. 98 100 101 102 103 105 107 109 110 111 111 1113 115 116 117 118 119 121
6.	5.17. SUBJECT 5.18. Pharmaceutical Benefit Item Instance Identifier 5.19. LINK 5.20. Link Nature 5.21. Link Nature Values 5.22. Link Role 5.23. Link Role Values 5.24. Link Target 5.25. Detailed Clinical Model Identifier Vaccine Cancellation Reason Detailed Clinical Model 6.1. Purpose 6.2. Use 6.3. Misuse 6.4. UML Class Diagram 6.5. VACCINE CANCELLATION REASON 6.6. Vaccine Cancellation Reason Type 6.7. Vaccine Cancellation Reason Type 6.8. Vaccine Cancellation Reason Type Values 6.8. Vaccine Cancellation Reason Period 6.9. Vaccine Cancellation Reason Comment 6.10. INFORMATION PROVIDER 6.11. SUBJECT 6.12. Vaccine Cancellation Reason Instance Identifier	. 98 100 101 102 103 105 107 109 110 111 111 111 115 116 117 118 119 121 123
6.	5.17. SUBJECT 5.18. Pharmaceutical Benefit Item Instance Identifier 5.19. LINK 5.20. Link Nature 5.21. Link Nature Values 5.22. Link Role 5.23. Link Role Values 5.24. Link Target 5.25. Detailed Clinical Model Identifier Vaccine Cancellation Reason Detailed Clinical Model 6.1. Purpose 6.2. Use 6.3. Misuse 6.4. UML Class Diagram 6.5. VACCINE CANCELLATION REASON 6.6. Vaccine Cancellation Reason Type 6.7. Vaccine Cancellation Reason Type 6.8. Vaccine Cancellation Reason Type Values 6.8. Vaccine Cancellation Reason Period 6.9. Vaccine Cancellation Reason Comment 6.10. INFORMATION PROVIDER 6.11. SUBJECT 6.12. Vaccine Cancellation Reason Instance Identifier 6.13. LINK	. 98 100 101 102 103 105 107 109 110 111 111 111 113 115 116 117 118 119 121 123 124
6.	5.17. SUBJECT 5.18. Pharmaceutical Benefit Item Instance Identifier 5.19. LINK 5.20. Link Nature 5.21. Link Nature Values 5.22. Link Role 5.23. Link Role 5.24. Link Target 5.25. Detailed Clinical Model Identifier Vaccine Cancellation Reason Detailed Clinical Model 6.1. Purpose 6.2. Use 6.3. Misuse 6.4. UML Class Diagram 6.5. VACCINE CANCELLATION REASON 6.6. Vaccine Cancellation Reason Type 6.7. Vaccine Cancellation Reason Type 6.8. Vaccine Cancellation Reason Type Values 6.8. Vaccine Cancellation Reason Period 6.9. Vaccine Cancellation Reason Comment 6.10. INFORMATION PROVIDER 6.11. SUBJECT 6.12. Vaccine Cancellation Reason Instance Identifier 6.13. LINK 6.14. Link Nature	. 98 100 101 102 103 105 107 109 110 111 111 111 113 115 116 117 118 121 123 124 125
6.	5.17. SUBJECT 5.18. Pharmaceutical Benefit Item Instance Identifier 5.19. LINK 5.20. Link Nature 5.21. Link Nature Values 5.22. Link Role 5.23. Link Role Values 5.24. Link Target 5.25. Detailed Clinical Model Identifier Vaccine Cancellation Reason Detailed Clinical Model 6.1. Purpose 6.2. Use 6.3. Misuse 6.4. UML Class Diagram 6.5. VACCINE CANCELLATION REASON 6.6. Vaccine Cancellation Reason Type 6.7. Vaccine Cancellation Reason Type Values 6.8. Vaccine Cancellation Reason Period 6.9. Vaccine Cancellation Reason Period 6.9. Vaccine Cancellation Reason Comment 6.10. INFORMATION PROVIDER 6.11. SUBJECT 6.12. Vaccine Cancellation Reason Instance Identifier 6.13. LINK 6.14. Link Nature 6.15. Link Nature Values	. 98 100 101 102 103 105 107 109 110 111 111 113 115 116 117 118 121 123 124 125 126
6.	5.17. SUBJECT 5.18. Pharmaceutical Benefit Item Instance Identifier 5.19. LINK 5.20. Link Nature 5.21. Link Nature Values 5.22. Link Role 5.23. Link Role 5.24. Link Target 5.25. Detailed Clinical Model Identifier Vaccine Cancellation Reason Detailed Clinical Model 6.1. Purpose 6.2. Use 6.3. Misuse 6.4. UML Class Diagram 6.5. VACCINE CANCELLATION REASON 6.6. Vaccine Cancellation Reason Type 6.7. Vaccine Cancellation Reason Type 6.7. Vaccine Cancellation Reason Period 6.8. Vaccine Cancellation Reason Period 6.9. Vaccine Cancellation Reason Comment 6.10. INFORMATION PROVIDER 6.11. SUBJECT 6.12. Vaccine Cancellation Reason Instance Identifier 6.13. LINK 6.14. Link Nature 6.15. Link Nature Values 6.16. Link Nature Values 6.16. Link Role	. 98 100 101 102 103 105 107 109 110 111 111 113 115 116 117 118 121 123 124 125 126 128
6.	5.17. SUBJECT 5.18. Pharmaceutical Benefit Item Instance Identifier 5.19. LINK 5.20. Link Nature 5.21. Link Nature Values 5.21. Link Role 5.23. Link Role 5.24. Link Target 5.25. Detailed Clinical Model Identifier Vaccine Cancellation Reason Detailed Clinical Model 6.1. Purpose 6.2. Use 6.3. Misuse 6.4. UML Class Diagram 6.5. VACCINE CANCELLATION REASON 6.6. Vaccine Cancellation Reason Type 6.7. Vaccine Cancellation Reason Type 6.8. Vaccine Cancellation Reason Type Values 6.8. Vaccine Cancellation Reason Type Values 6.9. Vaccine Cancellation Reason Comment 6.10. INFORMATION PROVIDER 6.11. SUBJECT 6.12. Vaccine Cancellation Reason Instance Identifier 6.13. LINK 6.14. Link Nature 6.15. Link Nature 6.16. Link Nature Values 6.16. Link Role 6.17. Link Role Values	. 98 100 101 102 103 105 107 109 110 111 111 111 113 115 116 117 121 123 124 125 128 130
6.	5.17. SUBJECT 5.18. Pharmaceutical Benefit Item Instance Identifier 5.19. LINK 5.20. Link Nature 5.21. Link Nature Values 5.22. Link Role 5.23. Link Role 5.24. Link Target 5.25. Detailed Clinical Model Identifier Vaccine Cancellation Reason Detailed Clinical Model 6.1. Purpose 6.2. Use 6.3. Misuse 6.4. UML Class Diagram 6.5. VACCINE CANCELLATION REASON 6.6. Vaccine Cancellation Reason Type 6.7. Vaccine Cancellation Reason Type 6.7. Vaccine Cancellation Reason Period 6.8. Vaccine Cancellation Reason Period 6.9. Vaccine Cancellation Reason Comment 6.10. INFORMATION PROVIDER 6.11. SUBJECT 6.12. Vaccine Cancellation Reason Instance Identifier 6.13. LINK 6.14. Link Nature 6.15. Link Nature Values 6.16. Link Nature Values 6.16. Link Role	. 98 100 101 102 103 105 107 109 110 111 111 111 113 115 116 117 121 123 124 125 126 130 132

A. Know	vn Issues	135
B. Spec	cification Guide for Use	137
B.1. (Overview	137
B.2.	The Structured Content Specification Metamodel	137
Co	ontext	139
Co	ontent	139
Se	ection	139
Da	ata Group	139
	Participation	139
Ch	hoice	139
Da	ata Element	140
Va	alue Domain	140
B.3. I	Icon Legend	140
Me	etadata Types Legend	141
Da	ata Types Legend	141
	eywords Legend	
	bligation Legend	
B.4. I	Information Model Specification Parts Legends	147
Da	ata Hierarchy	147
	hapter Name	
	entification Section Legend	
	efinition Section Legend	
	alue Domain Section Legend	
	sage Section Legend	
	elationships Section Legend	
Referen	nce List	151
Index	•	153

This page is intentionally left blank.

nehta Introduction

1 Introduction

1.1 Purpose and Scope

This detailed clinical model (DCM) specification forms part of a suite of data specifications that the National E-Health Transition Authority (NEHTA) is developing for the Australian health informatics community. The suite comprises specifications for a range of health topics (represented as data groups), which are considered to be the most critical to support the work programme given to NEHTA and to realise the benefits derived from Level 4 (semantic) interoperability in the Australian healthcare setting.

NEHTA values your questions and comments about this document. Please direct your questions or feedback to clinicalinformation@nehta.gov.au.

1.2 Intended Audience

This document is intended to be read by jurisdictional information and communication technology (ICT) managers, clinicians involved in clinical information system specifications, software architects and developers, and implementers of clinical information systems in various healthcare settings.

It is reasonably technical in nature and expects the audience to be familiar with the language of health data specification and have some familiarity with health information standards and specifications. Definitions and examples are provided to clarify relevant terminology usage and intent.

1.3 Background

There are several e-health priority areas to be addressed by NEHTA specifications. One area of priority is identification of the data to be communicated and its structure. NEHTA is addressing this through data specifications, which detail the data elements (logically grouped) and their associated value domains.

Data specifications need to be independent of messaging formats. They are concerned with providing an information framework in which to achieve semantic interoperability.

Data specifications have been developed:

- · Based on jurisdiction and clinician identified priorities;
- Specifically to suit the Australian model for a shared electronic health record (EHR);
- To define collections of related information, e.g. event summaries, data groups, data elements;
- · To allow for expansion and extension as electronic systems mature;
- So they are human readable (with information enhanced by the hierarchical structure);
- · Incorporating clinical examples of use to enhance utility and adoption; and
- To provide a set of clinical terminologies, specific to the requirements of the Australian healthcare system.

Whilst the Personally Controlled Electronic Health Record (PCEHR) System is referred to in these documents, the implementation of the PCEHR System is not dealt with here.

¹Level 4 interoperability is described in [WALJ2005a].

1.4 Terminology

NEHTA, through the National Clinical Terminology and Information Service (NCTIS), is defining a national approach to clinical terminology. Consistent and accurate articulation and interpretation of clinical terms is critical to the process of safe exchange.

The Systematized Nomenclature of Medicine - Clinical Terms[®] (SNOMED CT^{® 2}) has been recommended by NEHTA and endorsed by the Australian, state and territory governments as the preferred clinical terminology for Australia, and is now freely available for e-health software developers to use in their Australian products under International Health Terminology Standards Development Organisation (IHTSDO) licensing arrangements.

While NEHTA's achievement of a national standard clinical terminology is based on SNOMED CT as the foundational resource, local variations and customisation of terms relevant to the Australian healthcare sector will be incorporated. SNOMED CT Australian Release (SNOMED CT-AU) is the Australian extension to SNOMED CT; the integrated national release of SNOMED CT for implementation in Australian deployed clinical IT systems. NEHTA is also developing the Australian Medicines Terminology (AMT) as the designated clinical terminology for medicines available in Australia. The AMT will provide a consistent approach to the identification and naming of medicines, to support medicines management and activity across the Australian healthcare domain. The AMT will be integrated with SNOMED CT-AU in the near future.

Reference sets listed as value domains within this document have been developed taking into account data element and data group definitions, as well as how they align and complement the SNOMED CT concept model. For further information regarding terminology and the development of reference sets please visit http://www.nehta.gov.au/our-work/clinical-terminology and direct your questions or feedback to terminologies@nehta.gov.au.

²SNOMED CT[®] is a registered trademark of the International Health Terminology Standards Development Organisation.

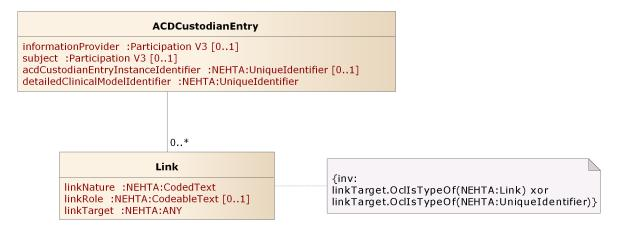
2 ACD Custodian Entry Detailed Clinical Model

This chapter describes version 1.0 of the ACD Custodian Entry Detailed Clinical Model.

2.1 Purpose

To record details about the custodian of the individual's Advanced Care Directive (ACD).

2.2 UML Class Diagram



The figure represents the data hierarchy of the Detailed Clinical Model as a UML 2.0 class diagram. The diagram displays data groups and data elements, together with their names, data types and multiplicities. Data elements are displayed as attributes. Data groups are displayed as classes, their names are represented as association role names. Association role names are only displayed if they differ from the associated class name. The diagram shows the data hierarchy excluding the details of participation. The default multiplicity is 1..1.

2.3 ACD CUSTODIAN ENTRY

Identification

Label ACD CUSTODIAN ENTRY

Metadata Type Data Group Identifier DG-16690

OID 1.2.36.1.2001.1001.101.102.16690

Definition

Definition Details pertaining to the custodian of the individual's ACD.

Definition Source NEHTA

Synonymous Names

Data Hierarchy

ACD C	ACD CUSTODIAN ENTRY		
8	INFORMATION PROVIDER	01	
8	SUBJECT	01	
46 XV 89 3 A	ACD Custodian Entry Instance Identifier	01	
•	LINK	0*	
	Link Nature	11	
	Link Role (01	
	Link Target	11	
46 XV 89 A	Detailed Clinical Model Identifier	11	

v 1.0 5

2.4 INFORMATION PROVIDER

Identification

Label INFORMATION PROVIDER

Metadata Type Data Group Identifier DG-10296

OID 1.2.36.1.2001.1001.101.102.10296

Definition

Definition Details pertinent to the identification of the source of the information about the

custodian of the ACD.

Definition Source NEHTA

Synonymous Names

Notes This does not have to be a person and, in particular, does not have to be a

healthcare provider. Types of sources include:

· the subject of care;

· a subject of care agent, e.g. parent, guardian;

· the clinician; and

· a device or software.

Usage

Conditions of Use This **SHALL NOT** be used unless the provider of the information is not the *Composer/Author* of the enclosing Structured Document.

This is a reuse of the *PARTICIPATION* data group, which is described in Participation Data Specification [NEHT2011v].

The following constraints are additional to those specified in Participation Data Specification [NEHT2011v]. Constraints are explained in Appendix B, *Specification Guide for Use*.

- Participation Type SHALL have an implementation-specific fixed value of equivalent to "Information Provider".
- PERSON OR ORGANISATION OR DEVICE SHALL be instantiated as a PERSON or as a DEVICE.

Conditions of Use Source NEHTA

Relationships

Parents

Data Type	Name	Occurrences (child within parent)
	ACD CUSTODIAN ENTRY	01

v 1.0 7

2.5 SUBJECT

Identification

LabelSUBJECTMetadata TypeData GroupIdentifierDG-10296

OID 1.2.36.1.2001.1001.101.102.10296

Definition

 Definition
 Person or organisation legally responsible for an individual's ACD.

 Definition Source
 NEHTA

 Synonymous Names
 The Subject of the ACD

Usage

Conditions of Use

This is a reuse of the *PARTICIPATION* data group, which is described in Participation Data Specification [NEHT2011v].

The following constraints are additional to those specified in Participation Data Specification [NEHT2011v]. Constraints are explained in Appendix B, *Specification Guide for Use*.

Additional obligation and occurrence constraints:

- LOCATION OF PARTICIPATION is PROHIBITED.
- ADDRESS is ESSENTIAL.
- ELECTRONIC COMMUNICATION DETAIL is ESSENTIAL.
- DEMOGRAPHIC DATA is PROHIBITED.
- ENTITLEMENT is PROHIBITED.
- · Qualifications is PROHIBITED.

Other additional constraints:

- Participation Type **SHALL** have an implementation-specific value of equivalent to "ACD Custodian".
- Role SHOULD have a value chosen from 1220.0 ANZSCO Australian and New Zealand Standard Classification of Occupations, First Edition, 2006 [ABS2006]. However, if a suitable value in this set cannot be found, then any code set that is both registered with HL7 and is publicly available MAY be used.
- PERSON OR ORGANISATION OR DEVICE SHALL NOT be instantiated as a DEVICE.

Conditions of Use Source

NEHTA

Relationships

Parents

Data Type	Name	Occurrences (child within parent)
	ACD CUSTODIAN ENTRY	01

2.6 ACD Custodian Entry Instance **Identifier**

Identification

Label ACD Custodian Entry Instance Identifier

Metadata Type Data Element Identifier DE-16691

OID 1.2.36.1.2001.1001.101.103.16691

Definition

Definition A globally unique object identifier for each ACD Custodian Entry admin_entry. **Definition Source NEHTA**

Synonymous Names

Data Type UniqueIdentifier

Usage

Examples

Relationships

Parents

Data Type	Name	Occurrences (child within parent)
	ACD CUSTODIAN ENTRY	01

2.7 LINK

Identification

Label LINK

Metadata Type Data Group Identifier DG-16692

OID 1.2.36.1.2001.1001.101.102.16692

Definition

Definition A link to an instance of another Detailed Clinical Model (DCM) or a document

containing an instance of another DCM.

Definition Source NEHTA

Synonymous Names

Notes Links may be to structures inside the enclosing document or inside other

documents.

Relationships

Parents

Data Type	Name	Occurrences (child within parent)
	ACD CUSTODIAN ENTRY	0*

Children

Data Type	Name	Occurrences
001011001	Link Nature	11
001011001	Link Role	01
457	Link Target	11

2.8 Link Nature

Identification

LabelLink NatureMetadata TypeData ElementIdentifierDE-16698

OID 1.2.36.1.2001.1001.101.103.16698

Definition

Definition The general semantic category of the relationship between this instance of this

DCM, i.e. the source, and the target DCM instance or target document.

Definition Source NEHTA

Synonymous Names

NotesThis is one of two attributes which together communicate the semantics of the

relationship between the source and target DCMs or document. This attribute is intended to be a coarse-grained category that can be used to enable interoperability

between sender and receiver.

Data Type CodedText

Value Domain Link Nature Values

Usage

Examples 1. is related to

2. is confirmed by or authorised by

3. is related to the same problem or health issue

Relationships

Parents

Data Type	Name	Occurrences (child within parent)
	LINK	11

2.9 Link Nature Values

Identification

Label Link Nature Values

Metadata Type Value Domain

Identifier VD-16698

OID 1.2.36.1.2001.1001.101.104.16698

Definition

Definition The set of values for the general semantic category of the relationship between

this instance of this DCM, i.e. the source, and the target DCM instance or target

document.

Definition Source NEHTA

Value Domain

Source	ISO 13606-3:2009
oo ai cc	100 10000 0.2000

Permissible Values

The permissible values are those specified in Termlist LINK_NATURE in ISO 13606-3:2009 Health informatics - Electronic health record communication - Part 3: Reference archetypes and term lists [ISO2009a]. They are listed here.

LINK-A0, is related to

A generic category for any Link, the details of which will be given by the value of Link Role.

LINK-B0, is confirmed by or authorised by

The target link contains [an instance of a DCM or document] that acts as the legal or clinical basis for the activity documented in the source [DCM instance], or is a declaration of intent to provide (or not to provide) requested care. This Link is to be used to connect two [DCM instances or DCM and document], as opposed to the inclusion of a corroborating or authorising participant as an identified party within a single [DCM instance or document].

LINK-C0, is related to the same problem or health issue

The target [instance of a DCM or document] documents health or health care that pertains to the same clinical situation as the source [DCM instance]. One of the two might be defining a problem for which the other is a manifestation, or the relationship might for example be cause and effect, stages in an evolving clinical history, a different interpretation of an observation, a clinical indication or contraindication.

indication of contraindication.

LINK-D0, is related to the same care plan, act or episode

The source and the target [instances of DCM or documents] are each documenting parts of the same care plan, act or episode. One of the

	two might be defining the same care plan, act or episode, or both might be related milestones.
LINK-E0, is a related documentation	The target [instance of a DCM or document] is an alternative documentary form of the source [DCM instance], such as re-expression of the same clinical information or additional supplementary explanatory information.

Relationships

Parents

Data Type	Name	Occurrences (child within parent)
001011001	Link Nature	11

2.10 Link Role

Identification

LabelLink RoleMetadata TypeData ElementIdentifierDE-16699

OID 1.2.36.1.2001.1001.101.103.16699

Definition

The detailed semantic description of the relationship between this instance of this DCM, i.e. the source, and the target DCM instance or target document.

Definition Source

NEHTA

Notes

This is one of two attributes which together communicate the semantics of the relationship between the source and target DCMs. This attribute provides for a specific description of the actual role played by the target in relation to the source. This attribute may be populated from any suitable terminology, and therefore might support human readership better than interoperable automated processing.

Data Type Codeable Text
Value Domain Link Role Values

Usage

Examples 1. unspecified link

2. suggests

3. endorses

4. evidence for

5. outcome

6. is documented by

7. excerpts

Relationships

Parents

Data Type	Name	Occurrences (child within parent)
	LINK	01

2.11 Link Role Values

Identification

LabelLink Role ValuesMetadata TypeValue DomainIdentifierVD-16699

OID 1.2.36.1.2001.1001.101.104.16699

Definition

Definition The set of values for the detailed semantic description of the relationship between

this instance of this DCM, i.e. the source, and the target DCM instance or target

document.

Definition Source NEHTA

Context These values are used within the context of values from *Link Role*. They provide

greater specificity and may be selected more for human readership than for

interoperable automated processing.

Context Source NEHTA

Value Domain

Source	ISO 13606-3:2009	
Permissible Values	Values SHOULD be from Termlist LINK_ROLE in ISO 13606-3:2009 [ISO2009a].	
values	Values MAY be from any suitable terminology.	
		mlist LINK_ROLE in ISO 13606-3:2009 Health informatics and communication - Part 3: Reference archetypes and term
	LINK-A1, unspecified link	The term is used when no semantic information is available for this Link in the EHR system from which the EXTRACT has been created.
	LINK-A2, suggests	The interpretation expressed in the target component is a possible cause or outcome of the findings documented in the source component.
	LINK-B1, endorses	The interpretation expressed in the source component provides confirmatory evidence or a confirmatory opinion of the interpretation expressed in the target component.
	LINK-C3, evidence for	The observation or interpretation documented in the source component provides confirmatory evidence of the interpretation expressed in the target component.
	LINK-D1, outcome	The clinical situation documented in the target component is the direct outcome of the situation documented in the source component.

LINK-E1, documented by	A clinical situation documented in the source component is more formally documented in the target component.
LINK-E4, excerpts	The source component is an extract (copy) of part or all of the information contained within the target component.

Usage

Conditions of Use	Each of the link terms in LINK_ROLE from ISO 13606-3:2009 is a sub-category of a corresponding term in <i>Link Nature Values</i> , where that correspondence is indicated by the first letter after the code string "LINK-" e.g. the term LINK-A1 is a subcategory of term LINK-A0. If a term in this list is used for the <i>Link Role</i> data element, the appropriate corresponding value SHALL be used from <i>Link Nature Values</i> .
Conditions of Use Source	ISO 13606-3:2009

Relationships

Parents

Data Type	Name	Occurrences (child within parent)
001011001	Link Role	11

2.12 Link Target

Identification

LabelLink TargetMetadata TypeData ElementIdentifierDE-16700

OID 1.2.36.1.2001.1001.101.103.16700

Definition

Definition The logical "to" object in the link relation, as per the linguistic sense of the *Link*

Nature data element (and, if present, the Link Role data element).

Definition Source NEHTA

Synonymous Names

Data Type Link

UniqueIdentifier

Usage

Examples

Relationships

Parents

Data Type	Name	Occurrences (child within parent)
	LINK	11

2.13 Detailed Clinical Model Identifier

Identification

Label Detailed Clinical Model Identifier

Metadata Type Data Element Identifier DE-16693

OID 1.2.36.1.2001.1001.101.103.16693

Definition

Definition The NEHTA OID for the ACD Custodian Entry concept represented by this DCM.

Definition Source NEHTA

Synonymous Names

Data Type Uniqueldentifier

Usage

Examples

Default Value 1.2.36.1.2001.1001.101.102.16690

Default Value Conditions of

Use

The value of this item is fixed and **SHALL** be the default value.

Relationships

Parents

Data Type	Name	Occurrences (child within parent)
•	ACD CUSTODIAN ENTRY	11

3 Australian Organ Donor Register Entry Detailed Clinical Model

This chapter describes version 1.0 of the Australian Organ Donor Register Entry Detailed Clinical Model.

3.1 Purpose

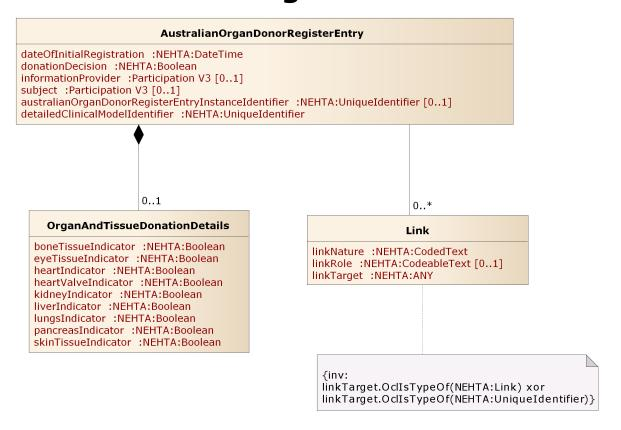
To record information about an individual's organ and tissue donation decisions within the Australian Organ Donor Register (AODR).

3.2 Use

Use to record or update information in the Australian Organ Donor Register (AODR) about an individual's organ or tissue donation decisions.

v 1.0 21

3.3 UML Class Diagram



The figure represents the data hierarchy of the Detailed Clinical Model as a UML 2.0 class diagram. The diagram displays data groups and data elements, together with their names, data types and multiplicities. Data elements are displayed as attributes. Data groups are displayed as classes, their names are represented as association role names. Association role names are only displayed if they differ from the associated class name. The diagram shows the data hierarchy excluding the details of participation. The default multiplicity is 1..1.

3.4 AUSTRALIAN ORGAN DONOR REGISTER ENTRY

Identification

Label AUSTRALIAN ORGAN DONOR REGISTER ENTRY

Metadata Type Data Group Identifier DG-16652

OID 1.2.36.1.2001.1001.101.102.16652

Definition

Definition	Information about an individual's organ and tissue donation decisions, for use within the Australian Organ Donor Register (AODR).
Definition Source	NEHTA
Synonymous Names	

Data Hierarchy

AUSTF	AUSTRALIAN ORGAN DONOR REGISTER ENTRY				
7°2	Date of	f Initial Registration	11		
4	Donatio	on Decision	11		
•	ORGA	N AND TISSUE DONATION DETAILS	01		
	*	Bone Tissue Indicator	11		
	4	Eye Tissue Indicator	11		
	*	Heart Indicator	11		
	*	Heart Valve Indicator	11		
	*	Kidney Indicator	11		
	*	Liver Indicator	11		
	*	Lungs Indicator	11		
	*	Pancreas Indicator	11		

	4	Skin Tissue Indicator	11
8	INFORMATION PROVIDER		
8	SUBJECT		
46 X 8 9 3 A	Australian Organ Donor Register Entry Instance Identifier		
	LINK		0*
	001011001	Link Nature	11
	001011001	Link Role	01
	46 33	Link Target	11
46 X X	Detailed Clinical Model Identifier		

3.5 Date of Initial Registration

Identification

Label Date of Initial Registration

Metadata Type Data Element Identifier DE-16655

OID 1.2.36.1.2001.1001.101.103.16655

Definition

Definition The date that the individual first registered their organ or tissue donation decision

in the AODR.

Definition Source NEHTA

Synonymous Names

Data Type Date Time

Usage

Examples Please see DateTime in Appendix B, Specification Guide for Use for examples

and usage information on specifying a date or time (or both).

Relationships

Parents

Data Type	Name	Occurrences (child within parent)
	AUSTRALIAN ORGAN DONOR REGISTER ENTRY	11

v 1.0 25

3.6 Donation Decision

Identification

Label Donation Decision

Metadata Type Data Element

Identifier DE-16657

OID 1.2.36.1.2001.1001.101.103.16657

Definition

Definition The individual's decision about donation.

Definition Source NEHTA

Synonymous Names

Notes True if the individual wishes to register decision to donate suitable organs and

tissue for transplantation. False, if the individual wishes to register decision NOT

to donate any organs or tissue for transplantation.

Data Type Boolean

Usage

Conditions of

Use

If the ORGAN AND TISSUE DONATION DETAILS data group is present, the

value SHALL be "true", else the value SHALL be "false".

Conditions of Use Source

Examples

of NEHTA

Relationships

Parents

Data Type	Name	Occurrences (child within parent)
	AUSTRALIAN ORGAN DONOR REGISTER ENTRY	11

3.7 ORGAN AND TISSUE DONATION DETAILS

Identification

Label ORGAN AND TISSUE DONATION DETAILS

Metadata Type Data Group Identifier DG-16660

OID 1.2.36.1.2001.1001.101.102.16660

Definition

Definition A list of organs and/or tissues for transplantation that the individual has consented to donate.

Definition Source Synonymous Names

Relationships

Parents

Data Type	Name	Occurrences (child within parent)
	AUSTRALIAN ORGAN DONOR REGISTER ENTRY	01

Children

Data Type	Name	Occurrences
%	Bone Tissue Indicator	11
*	Eye Tissue Indicator	11
*	Heart Indicator	11
*	Heart Valve Indicator	11
*	Kidney Indicator	11
*	Liver Indicator	11
*	Lungs Indicator	11

Data Type	Name	Occurrences
*	Pancreas Indicator	11
%	Skin Tissue Indicator	11

3.8 Bone Tissue Indicator

Identification

Label Bone Tissue Indicator

Metadata Type Data Element Identifier DE-16661

OID 1.2.36.1.2001.1001.101.103.16661

Definition

Definition	An indicator that describes the individual's decision to be a bone tissue donor.
Definition Source	NEHTA
Synonymous Names	
Data Type	Boolean

Usage

Examples

Relationships

Parents

Data Type	Name	Occurrences (child within parent)
	ORGAN AND TISSUE DONATION DETAILS	11

3.9 Eye Tissue Indicator

Identification

Label Eye Tissue Indicator

Metadata Type Data Element
Identifier DE-16662

OID 1.2.36.1.2001.1001.101.103.16662

Definition

Definition An indicator that describes the individual's decision to be an eye tissue (cornea)

donor.

Definition Source NEHTA

Synonymous Names

Data Type Boolean

Usage

Examples

Relationships

Parents

Data Type	Name	Occurrences (child within parent)
	ORGAN AND TISSUE DONATION DETAILS	11

3.10 Heart Indicator

Identification

LabelHeart IndicatorMetadata TypeData ElementIdentifierDE-16663

OID 1.2.36.1.2001.1001.101.103.16663

Definition

Definition An indicator that describes the individual's decision to be a heart organ donor.

Definition Source NEHTA

Synonymous Names

Data Type Boolean

Usage

Examples

Relationships

Parents

Data Type	Name	Occurrences (child within parent)
	ORGAN AND TISSUE DONATION DETAILS	11

3.11 Heart Valve Indicator

Identification

Label Heart Valve Indicator

Metadata Type Data Element
Identifier DE-16664

OID 1.2.36.1.2001.1001.101.103.16664

Definition

Definition An indicator that describes the individual's decision to be a heart valve donor. **Definition Source** NEHTA

Synonymous Names

Data Type Boolean

Usage

Examples

Relationships

Parents

Data Type	Name	Occurrences (child within parent)
	ORGAN AND TISSUE DONATION DETAILS	11

3.12 Kidney Indicator

Identification

LabelKidney IndicatorMetadata TypeData ElementIdentifierDE-16665

OID 1.2.36.1.2001.1001.101.103.16665

Definition

Definition An indicator that describes the individual's decision to be a kidney organ donor.

Definition Source Synonymous Names

Data Type Boolean

Usage

Examples

Relationships

Parents

Data Type	Name	Occurrences (child within parent)
	ORGAN AND TISSUE DONATION DETAILS	11

3.13 Liver Indicator

Identification

LabelLiver IndicatorMetadata TypeData ElementIdentifierDE-16666

OID 1.2.36.1.2001.1001.101.103.16666

Definition

Definition An indicator that describes the individual's decision to be a liver organ donor.

Definition Source NEHTA

Synonymous Names

Data Type Boolean

Usage

Examples

Relationships

Parents

Data Type	Name	Occurrences (child within parent)
	ORGAN AND TISSUE DONATION DETAILS	11

y 1.0

3.14 Lungs Indicator

Identification

LabelLungs IndicatorMetadata TypeData ElementIdentifierDE-16667

OID 1.2.36.1.2001.1001.101.103.16667

Definition

Definition An indicator that describes the individual's decision to be a lung organ donor.

Definition Source Synonymous Names

Data Type Boolean

Usage

Examples

Relationships

Parents

Data Type	Name	Occurrences (child within parent)
	ORGAN AND TISSUE DONATION DETAILS	11

3.15 Pancreas Indicator

Identification

Label Pancreas Indicator
Metadata Type Data Element

Identifier DE-16668

OID 1.2.36.1.2001.1001.101.103.16668

Definition

Definition An indicator that describes the individual's decision to be a pancreas organ donor.

Definition Source NEHTA

Synonymous Names

Data Type Boolean

Usage

Examples

Relationships

Parents

Data Type	Name	Occurrences (child within parent)
	ORGAN AND TISSUE DONATION DETAILS	11

3.16 Skin Tissue Indicator

Identification

Label Skin Tissue Indicator

Metadata Type Data Element Identifier DE-16669

OID 1.2.36.1.2001.1001.101.103.16669

Definition

Definition	An indicator that describes the individual's decision to be a skin tissue donor.
Definition Source	NEHTA
Synonymous Names	
Data Type	Boolean

Usage

Examples

Relationships

Parents

Data Type	Name	Occurrences (child within parent)
	ORGAN AND TISSUE DONATION DETAILS	11

3.17 INFORMATION PROVIDER

Identification

Label INFORMATION PROVIDER

Metadata Type Data Group Identifier DG-10296

OID 1.2.36.1.2001.1001.101.102.10296

Definition

Definition Details pertinent to the identification of the source of the information about the

individual's donation decisions within the AODR.

Definition Source NEHTA

Synonymous Names

Notes This does not have to be a person and, in particular, does not have to be a

healthcare provider. Types of sources include:

· the subject of care;

• a subject of care agent, e.g. parent, guardian;

· the clinician; and

· a device or software.

Usage

Conditions of Use

This **SHALL NOT** be used unless the provider of the information is not the *Composer/Author* of the enclosing Structured Document.

This is a reuse of the *PARTICIPATION* data group, which is described in Participation Data Specification [NEHT2011v].

The following constraints are additional to those specified in Participation Data Specification [NEHT2011v]. Constraints are explained in Appendix B, *Specification Guide for Use*.

- Participation Type SHALL have an implementation-specific fixed value of equivalent to "Information Provider".
- PERSON OR ORGANISATION OR DEVICE SHALL be instantiated as a PERSON or as a DEVICE.

Conditions of Use Source NEHTA

Relationships

Parents

Data Type	Name	Occurrences (child within parent)
	AUSTRALIAN ORGAN DONOR REGISTER ENTRY	01

3.18 SUBJECT

Identification

LabelSUBJECTMetadata TypeData GroupIdentifierDG-10296

OID 1.2.36.1.2001.1001.101.102.10296

Definition

DefinitionThe individual about whom the organ and tissue donation decision information is being recorded.Definition SourceNEHTASynonymous NamesGenerally only used when the recorder needs to make it explicit. Otherwise, the subject of the enclosing Structured Document is assumed.Scope SourceNEHTA

Usage

Conditions of Use	This SHALL NOT be used unless the subject of the information is not the <i>Subject of Care</i> of the enclosing Structured Document.	
	This is a reuse of the PARTICIPATION data group, which is described in Participation Data Specification [NEHT2011v].	
	The following constraints are additional to those specified in Participation Data Specification [NEHT2011v]. Constraints are explained in Appendix B, Specification Guide for Use.	
	 Participation Type SHALL have an implementation-specific fixed value of equivalent to "Subject". 	
	 PERSON OR ORGANISATION OR DEVICE SHALL be instantiated as a PERSON. 	
Conditions of Use Source	NEHTA	

Relationships

Parents

Data Type	Name	Occurrences (child within parent)
	AUSTRALIAN ORGAN DONOR REGISTER ENTRY	01

3.19 Australian Organ Donor Register Entry Instance Identifier

Identification

Label Australian Organ Donor Register Entry Instance Identifier

Metadata Type Data Element Identifier DE-16636

OID 1.2.36.1.2001.1001.101.103.16636

Definition

Definition	A globally unique identifier for each instance of an <i>Australian Organ Donor Register Entry</i> admin_entry	
Definition Source	NEHTA	
Synonymous Names		
Data Type	Uniqueldentifier	

Usage

Examples

Relationships

Parents

Data Type	Name	Occurrences (child within parent)
	AUSTRALIAN ORGAN DONOR REGISTER ENTRY	01

3.20 LINK

Identification

Label LINK

Metadata Type Data Group Identifier DG-16692

OID 1.2.36.1.2001.1001.101.102.16692

Definition

Definition A link to an instance of another Detailed Clinical Model (DCM) or a document

containing an instance of another DCM.

Definition Source NEHTA

Synonymous Names

Notes Links may be to structures inside the enclosing document or inside other

documents.

Relationships

Parents

Data Type	Name	Occurrences (child within parent)
	AUSTRALIAN ORGAN DONOR REGISTER ENTRY	0*

Children

Data Type	Name	Occurrences
001011001	Link Nature	11
001011001	Link Role	01
457	Link Target	11

3.21 Link Nature

Identification

LabelLink NatureMetadata TypeData ElementIdentifierDE-16698

OID 1.2.36.1.2001.1001.101.103.16698

Definition

Definition The general semantic category of the relationship between this instance of this

DCM, i.e. the source, and the target DCM instance or target document.

Definition Source NEHTA

Synonymous Names

Notes This is one of two attributes which together communicate the semantics of the

relationship between the source and target DCMs or document. This attribute is intended to be a coarse-grained category that can be used to enable interoperability

between sender and receiver.

Data Type CodedText

Value Domain Link Nature Values

Usage

Examples 1. is related to

2. is confirmed by or authorised by

3. is related to the same problem or health issue

Relationships

Parents

Data Type	Name	Occurrences (child within parent)
	LINK	11

3.22 Link Nature Values

Identification

Label Link Nature Values Metadata Type Value Domain Identifier VD-16698

OID 1.2.36.1.2001.1001.101.104.16698

Definition

Definition The set of values for the general semantic category of the relationship between

this instance of this DCM, i.e. the source, and the target DCM instance or target

document.

Definition Source NEHTA

Value Domain

Source	ISO 13606-3:2009

Permissible Values

The permissible values are those specified in Termlist LINK NATURE in ISO 13606-3:2009 Health informatics - Electronic health record communication - Part 3: Reference archetypes and term lists [ISO2009a]. They are listed here.

LINK-A0, is related to A generic category for any Link, the details of which will be given by the value of Link Role.

LINK-B0, is confirmed by or authorised by

The target link contains [an instance of a DCM or document] that acts as the legal or clinical basis for the activity documented in the source [DCM instance], or is a declaration of intent to provide (or not to provide) requested care. This Link is to be used to connect two [DCM instances or DCM and document], as opposed to the inclusion of a corroborating or authorising participant as an identified party within a single [DCM instance or document].

LINK-C0, is related to the same problem or health issue

The target [instance of a DCM or document] documents health or health care that pertains to the same clinical situation as the source [DCM instance]. One of the two might be defining a problem for which the other is a manifestation, or the relationship might for example be cause and effect, stages in an evolving clinical history, a different interpretation of an observation, a clinical indication or contraindication.

LINK-D0, is related to the same care plan, act or episode

The source and the target [instances of DCM or documents] are each documenting parts of the same care plan, act or episode. One of the

	two might be defining the same care plan, act or episode, or both might be related milestones.
LINK-E0, is a related documentation	The target [instance of a DCM or document] is an alternative documentary form of the source [DCM instance], such as re-expression of the same clinical information or additional supplementary explanatory information.

Relationships

Parents

Data Type	Name	Occurrences (child within parent)
001011001	Link Nature	11

3.23 Link Role

Identification

LabelLink RoleMetadata TypeData ElementIdentifierDE-16699

OID 1.2.36.1.2001.1001.101.103.16699

Link Role Values

Definition

The detailed semantic description of the relationship between this instance of this DCM, i.e. the source, and the target DCM instance or target document.

Definition Source

NEHTA

Synonymous
Names

Notes

This is one of two attributes which together communicate the semantics of the relationship between the source and target DCMs. This attribute provides for a specific description of the actual role played by the target in relation to the source. This attribute may be populated from any suitable terminology, and therefore might support human readership better than interoperable automated processing.

Data Type

CodeableText

Usage

Value Domain

Examples

1. unspecified link

2. suggests

3. endorses

4. evidence for

5. outcome

6. is documented by

7. excerpts

Relationships

Parents

Data Type	Name	Occurrences (child within parent)
	LINK	01

3.24 Link Role Values

Identification

LabelLink Role ValuesMetadata TypeValue DomainIdentifierVD-16699

OID 1.2.36.1.2001.1001.101.104.16699

Definition

Definition The set of values for the detailed semantic description of the relationship between

this instance of this DCM, i.e. the source, and the target DCM instance or target

document.

Definition Source NEHTA

Context These values are used within the context of values from *Link Role*. They provide

greater specificity and may be selected more for human readership than for

interoperable automated processing.

Context Source NEHTA

Value Domain

Source	ISO 13606-3:2009	
		Tormlist LINIX DOLE in ISO 12606 2:2000 [ISO2000]
Permissible Values	values Should be in	om Termlist LINK_ROLE in ISO 13606-3:2009 [ISO2009a].
values	Values MAY be from a	ny suitable terminology.
		mlist LINK_ROLE in ISO 13606-3:2009 Health informatics rd communication - Part 3: Reference archetypes and term
	LINK-A1, unspecified link	The term is used when no semantic information is available for this Link in the EHR system from which the EXTRACT has been created.
	LINK-A2, suggests	The interpretation expressed in the target component is a possible cause or outcome of the findings documented in the source component.
	LINK-B1, endorses	The interpretation expressed in the source component provides confirmatory evidence or a confirmatory opinion of the interpretation expressed in the target component.
	LINK-C3, evidence for	The observation or interpretation documented in the source component provides confirmatory evidence of the interpretation expressed in the target component.
	LINK-D1, outcome	The clinical situation documented in the target component is the direct outcome of the situation documented in the source component.

LINK-E1, documented by	A clinical situation documented in the source component is more formally documented in the target component.
LINK-E4, excerpts	The source component is an extract (copy) of part or all of the information contained within the target component.

Usage

Conditions of Use	Each of the link terms in LINK_ROLE from ISO 13606-3:2009 is a sub-category of a corresponding term in <i>Link Nature Values</i> , where that correspondence is indicated by the first letter after the code string "LINK-" e.g. the term LINK-A1 is a subcategory of term LINK-A0. If a term in this list is used for the <i>Link Role</i> data element, the appropriate corresponding value SHALL be used from <i>Link Nature Values</i> .
Conditions of Use Source	ISO 13606-3:2009

Relationships

Parents

Data Type	Name	Occurrences (child within parent)
001011001	Link Role	11

3.25 Link Target

Identification

LabelLink TargetMetadata TypeData ElementIdentifierDE-16700

OID 1.2.36.1.2001.1001.101.103.16700

Definition

Definition The logical "to" object in the link relation, as per the linguistic sense of the *Link*

Nature data element (and, if present, the Link Role data element).

Definition Source NEHTA

Synonymous Names

Data Type Link

UniqueIdentifier

Usage

Examples

Relationships

Parents

Data Type	Name	Occurrences (child within parent)
	LINK	11

3.26 Detailed Clinical Model Identifier

Identification

Label **Detailed Clinical Model Identifier**

Metadata Type Data Element Identifier DE-16693

OID 1.2.36.1.2001.1001.101.103.16693

Definition

Definition The NEHTA OID for the Australian Organ Donor Register Entry concept

represented by this DCM.

Definition Source NEHTA

Synonymous Names

Data Type UniqueIdentifier

Usage

Examples

Default Value 1.2.36.1.2001.1001.101.102.16652

Default Value

Conditions of

Use

The value of this item is fixed and **SHALL** be the default value.

Relationships

Parents

Data Type	Name	Occurrences (child within parent)
	AUSTRALIAN ORGAN DONOR REGISTER ENTRY	11

4 Medicare/DVA Funded Service Detailed Clinical Model

This chapter describes version 1.0 of the Medicare/DVA Funded Service Detailed Clinical Model.

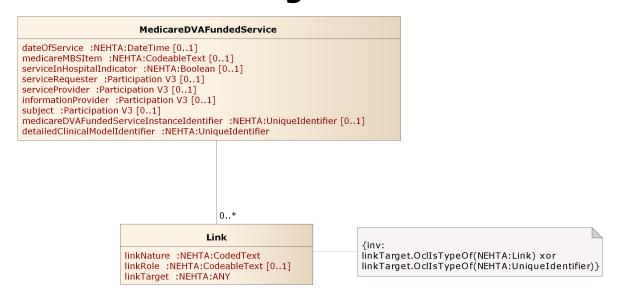
4.1 Purpose

To provide information held by the Department of Human Services about Medicare and the Department of Veterans' Affairs (DVA) funded services provided to an individual.

4.2 Use

Use to display or share, in the PCEHR and related applications, information about Medicare and the Department of Veterans' Affairs (DVA) funded services that have been provided to an individual.

4.3 UML Class Diagram



The figure represents the data hierarchy of the Detailed Clinical Model as a UML 2.0 class diagram. The diagram displays data groups and data elements, together with their names, data types and multiplicities. Data elements are displayed as attributes. Data groups are displayed as classes, their names are represented as association role names. Association role names are only displayed if they differ from the associated class name. The diagram shows the data hierarchy excluding the details of participation. The default multiplicity is 1..1.

4.4 MEDICARE/DVA FUNDED SERVICE

Identification

Label MEDICARE/DVA FUNDED SERVICE

Metadata Type Data Group Identifier DG-16639

OID 1.2.36.1.2001.1001.101.102.16639

Definition

Data Hierarchy

MEDIC	MEDICARE/DVA FUNDED SERVICE			
7" <u>***</u>	Date of	Date of Service		
001011001	Medica	ire MBS/DVA Item	01	
*	Service	e in Hospital Indicator	01	
8	SERVI	SERVICE REQUESTER		
8	SERVI	CE PROVIDER	01	
8	INFOR	MATION PROVIDER	01	
8	SUBJE	СТ	01	
46 XV 89 34	Medica	Medicare/DVA Funded Service Instance Identifier		
•	LINK		0*	
	001011001	Link Nature	11	

	001011001	Link Role	01
	46 3	Link Target	11
46 X 8 9 3 A	Detaile	d Clinical Model Identifier	11

56 v 1.0

4.5 Date of Service

Identification

LabelDate of ServiceMetadata TypeData ElementIdentifierDE-16640

OID 1.2.36.1.2001.1001.101.103.16640

Definition

Definition The recorded date the service was supplied.

Definition Source Synonymous Names

Data Type DateTime

Usage

Examples Please see DateTime in Appendix B, Specification Guide for Use for examples and usage information on specifying a date or time (or both).

Relationships

Parents

Data Type	Name	Occurrences (child within parent)
	MEDICARE/DVA FUNDED SERVICE	01

4.6 Medicare MBS/DVA Item

Identification

Label Medicare MBS/DVA Item

Metadata Type Data Element Identifier DE-16641

OID 1.2.36.1.2001.1001.101.103.16641

Definition

Definition The Medicare MBS or DVA item number and a short description of the service

provided.

Definition Source NEHTA

Synonymous Names

Notes Please note that the item number of the service provided and a short description

of the service are both mapped to this element.

Data Type Codeable Text

Value Domain Medicare MBS/DVA Item Values

Usage

Examples

Relationships

Parents

Data Type	Name	Occurrences (child within parent)
	MEDICARE/DVA FUNDED SERVICE	01

4.7 Medicare MBS/DVA Item Values

Identification

Label Medicare MBS/DVA Item Values

Metadata Type Value Domain Identifier VD-16641

OID 1.2.36.1.2001.1001.101.104.16641

Definition

Definition A list of values that combine the item number and a short description of the service

provided, under either the Medicare or DVA benefits schedule.

Definition Source NEHTA

NotesThese values are to be derived from the Medicare and DVA benefits schedules.

Value Domain

Source NEHTA

Relationships

Parents

Data Type	Name	Occurrences (child within parent)
001011001	Medicare MBS/DVA Item	11

4.8 Service in Hospital Indicator

Identification

Label Service in Hospital Indicator

Metadata Type Data Element Identifier DE-16642

OID 1.2.36.1.2001.1001.101.103.16642

Definition

Definition Indicator to show whether the service was provided in a hospital.

Definition Source NEHTA

Synonymous Names

Notes This indicator is true if the service was provided in a hospital.

Data Type Boolean

Usage

Examples

Relationships

Parents

Data Type	Name	Occurrences (child within parent)
	MEDICARE/DVA FUNDED SERVICE	01

4.9 SERVICE REQUESTER

Identification

Label SERVICE REQUESTER

Metadata Type Data Group Identifier DG-10296

OID 1.2.36.1.2001.1001.101.102.10296

Definition

Definition	The clinician or other healthcare specialist who requested the service.
Definition Source	NEHTA
Synonymous Names	

Usage

Conditions of Use

This is a reuse of the *PARTICIPATION* data group, which is described in Participation Data Specification [NEHT2011v].

The following constraints are additional to those specified in Participation Data Specification [NEHT2011v]. Constraints are explained in Appendix B, *Specification Guide for Use*.

Additional obligation and occurrence constraints:

- LOCATION OF PARTICIPATION is PROHIBITED.
- Relationship to Subject of Care is PROHIBITED.
- DEMOGRAPHIC DATA is PROHIBITED.
- Employment Type is PROHIBITED.
- Occupation is PROHIBITED.
- Position in Organisation is PROHIBITED.
- ENTITLEMENT is **PROHIBITED**.
- · Qualifications is PROHIBITED.

Other additional constraints:

- Participation Type **SHALL** have an implementation-specific value of equivalent to "Service Requester".
- Role SHOULD have a value chosen from 1220.0 ANZSCO Australian and New Zealand Standard Classification of Occupations, First Edition, 2006 [ABS2006]. However, if a suitable value in this set cannot be found, then any code set that is both registered with HL7 and publicly available MAY be used.

	 PERSON OR ORGANISATION OR DEVICE SHALL be instantiated as a PERSON.
Conditions of Use Source	NEHTA

Relationships

Parents

Data Type	Name	Occurrences (child within parent)
	MEDICARE/DVA FUNDED SERVICE	01

4.10 SERVICE PROVIDER

Identification

Label SERVICE PROVIDER

Metadata Type Data Group Identifier DG-10296

OID 1.2.36.1.2001.1001.101.102.10296

Definition

Definition The individual who provided the service.

Definition Source Synonymous Names

Notes This item captures identification information on the healthcare provider who

provided the service under the MBS/DVA benefits scheme.

Usage

Conditions of Use

This is a reuse of the *PARTICIPATION* data group, which is described in Participation Data Specification [NEHT2011v].

The following constraints are additional to those specified in Participation Data Specification [NEHT2011v]. Constraints are explained in Appendix B, *Specification Guide for Use*.

Additional obligation and occurrence constraints:

- LOCATION OF PARTICIPATION is PROHIBITED.
- Relationship to Subject of Care is PROHIBITED.
- DEMOGRAPHIC DATA is **PROHIBITED**.
- ENTITLEMENT is **PROHIBITED**.
- Qualifications is PROHIBITED.

Other additional constraints:

- Participation Type SHALL have an implementation-specific value equivalent to "Service Provider".
- Role SHOULD have a value chosen from 1220.0 ANZSCO Australian and New Zealand Standard Classification of Occupations, First Edition, 2006 [ABS2006]. However, if a suitable value in this set cannot be found, then any code set that is both registered with HL7 and publicly available MAY be used.
- PERSON OR ORGANISATION OR DEVICE SHALL be instantiated as a PERSON.

v 1.0 63

Conditions of Use Source

NEHTA

Relationships

Parents

Data Type	Name	Occurrences (child within parent)
	MEDICARE/DVA FUNDED SERVICE	01

4.11 INFORMATION PROVIDER

Identification

Label INFORMATION PROVIDER

Metadata Type Data Group Identifier DG-10296

OID 1.2.36.1.2001.1001.101.102.10296

Definition

Definition
Definition Source
Definition Source
NEHTA

Synonymous
Names

Notes

This does not have to be a person and, in particular, does not have to be a healthcare provider. Types of sources include:

• the subject of care;
• a subject of care agent, e.g. parent, guardian;

.

the clinician; and

· a device or software.

Usage

Use Source

This SHALL NOT be used unless the provider of the information is not the Composer/Author of the enclosing Structured Document. This is a reuse of the PARTICIPATION data group, which is described in Participation Data Specification [NEHT2011v]. The following constraints are additional to those specified in Participation Data Specification [NEHT2011v]. Constraints are explained in Appendix B, Specification Guide for Use. Participation Type SHALL have an implementation-specific fixed value of equivalent to "Information Provider". PERSON OR ORGANISATION OR DEVICE SHALL be instantiated as a PERSON or as a DEVICE.

v 1.0 65

Relationships

Parents

Data Type	Name	Occurrences (child within parent)
	MEDICARE/DVA FUNDED SERVICE	01

4.12 SUBJECT

Identification

LabelSUBJECTMetadata TypeData GroupIdentifierDG-10296

OID 1.2.36.1.2001.1001.101.102.10296

Definition

Definition The individual to whom the service was provided.

Definition Source NEHTA

Synonymous Names

Scope Generally only used when the recorder needs to make it explicit. Otherwise, the subject of the enclosing Structured Document is assumed.

Scope Source NEHTA

Usage

Conditions of Use	This SHALL NOT be used unless the subject of the information is not the <i>Subject of Care</i> of the enclosing Structured Document.	
	This is a reuse of the <i>PARTICIPATION</i> data group, which is described in Participation Data Specification [NEHT2011v].	
	The following constraints are additional to those specified in Participation Data Specification [NEHT2011v]. Constraints are explained in Appendix B, Specification Guide for Use.	
	 Participation Type SHALL have an implementation-specific fixed value of equivalent to "Subject". 	
	 PERSON OR ORGANISATION OR DEVICE SHALL be instantiated as a PERSON. 	
Conditions of Use Source	NEHTA	

Relationships

Parents

Data Type	Name	Occurrences (child within parent)
	MEDICARE/DVA FUNDED SERVICE	01

4.13 Medicare/DVA Funded Service Instance Identifier

Identification

Label Medicare/DVA Funded Service Instance Identifier

Metadata Type Data Element
Identifier DE-16746

OID 1.2.36.1.2001.1001.101.103.16746

Definition

Definition
A globally unique identifier for each instance of a Medicare/DVA Funded Service admin_entry.

Definition Source
NEHTA
Synonymous
Names
Data Type
UniqueIdentifier

Usage

Examples

Relationships

Parents

Data Type	Name	Occurrences (child within parent)
	MEDICARE/DVA FUNDED SERVICE	01

v 1.0 69

4.14 LINK

Identification

Label LINK

Metadata Type Data Group Identifier DG-16692

OID 1.2.36.1.2001.1001.101.102.16692

Definition

Definition A link to an instance of another Detailed Clinical Model (DCM) or a document

containing an instance of another DCM.

Definition Source NEHTA

Synonymous Names

Notes Links may be to structures inside the enclosing document or inside other

documents.

Relationships

Parents

Data Type	Name	Occurrences (child within parent)
	MEDICARE/DVA FUNDED SERVICE	0*

Children

Data Type	Name	Occurrences
001011001	Link Nature	11
001011001	Link Role	01
460	Link Target	11

4.15 Link Nature

Identification

LabelLink NatureMetadata TypeData ElementIdentifierDE-16698

OID 1.2.36.1.2001.1001.101.103.16698

Definition

Definition The general semantic category of the relationship between this instance of this

DCM, i.e. the source, and the target DCM instance or target document.

Definition Source NEHTA

Synonymous Names

NotesThis is one of two attributes which together communicate the semantics of the

relationship between the source and target DCMs or document. This attribute is intended to be a coarse-grained category that can be used to enable interoperability

between sender and receiver.

Data Type CodedText

Value Domain Link Nature Values

Usage

Examples 1. is related to

2. is confirmed by or authorised by

3. is related to the same problem or health issue

Relationships

Parents

Data Type	Name	Occurrences (child within parent)
	LINK	11

4.16 Link Nature Values

Identification

Link Nature Values Label Metadata Type Value Domain

Identifier VD-16698

OID 1.2.36.1.2001.1001.101.104.16698

Definition

Definition The set of values for the general semantic category of the relationship between

this instance of this DCM, i.e. the source, and the target DCM instance or target

document.

Definition Source NEHTA

Value Domain

Source ISO 13606-3:2009

Permissible Values

The permissible values are those specified in Termlist LINK NATURE in ISO 13606-3:2009 Health informatics - Electronic health record communication - Part 3: Reference archetypes and term lists [ISO2009a]. They are listed here.

LINK-A0, is related to A generic category for any Link, the details of which will be given by the value of Link Role.

LINK-B0, is confirmed by or

authorised by

The target link contains [an instance of a DCM or document] that acts as the legal or clinical basis for the activity documented in the source [DCM instance], or is a declaration of intent to provide (or not to provide) requested care. This Link is to be used to connect two [DCM instances or DCM and document], as opposed to the inclusion of a corroborating or authorising participant as an identified party within a single [DCM instance or document].

LINK-C0, is related to the same problem or health issue

The target [instance of a DCM or document] documents health or health care that pertains to the same clinical situation as the source [DCM instance]. One of the two might be defining a problem for which the other is a manifestation, or the relationship might for example be cause and effect, stages in an evolving clinical history, a different interpretation of an observation, a clinical

indication or contraindication.

LINK-D0, is related to the same care plan, act or episode

The source and the target [instances of DCM or documents] are each documenting parts of the same care plan, act or episode. One of the

	two might be defining the same care plan, act or episode, or both might be related milestones.
LINK-E0, is a related documentation	The target [instance of a DCM or document] is an alternative documentary form of the source [DCM instance], such as re-expression of the same clinical information or additional supplementary explanatory information.

Relationships

Parents

Data Type	Name	Occurrences (child within parent)
001011001	Link Nature	11

v 1.0 73

4.17 Link Role

Identification

LabelLink RoleMetadata TypeData ElementIdentifierDE-16699

OID 1.2.36.1.2001.1001.101.103.16699

Definition

Definition The detailed semantic description of the relationship between this instance of this

DCM, i.e. the source, and the target DCM instance or target document.

Definition Source NEHTA

Synonymous Names

Notes This is one of two attributes which together communicate the semantics of the

relationship between the source and target DCMs. This attribute provides for a specific description of the actual role played by the target in relation to the source. This attribute may be populated from any suitable terminology, and therefore might support human readership better than interoperable automated processing.

Data Type CodeableText
Value Domain Link Role Values

Usage

Examples 1. unspecified link

2. suggests

3. endorses

4. evidence for

5. outcome

6. is documented by

7. excerpts

Relationships

Parents

Data Type	Name	Occurrences (child within parent)
	LINK	01

v 1.0 75

4.18 Link Role Values

Identification

LabelLink Role ValuesMetadata TypeValue DomainIdentifierVD-16699

OID 1.2.36.1.2001.1001.101.104.16699

Definition

Definition The set of values for the detailed semantic description of the relationship between

this instance of this DCM, i.e. the source, and the target DCM instance or target

document.

Definition Source NEHTA

Context These values are used within the context of values from *Link Role*. They provide

greater specificity and may be selected more for human readership than for

interoperable automated processing.

Context Source NEHTA

Value Domain

Source	ISO 13606-3:2009	
Permissible Values	Values SHOULD be fro	om Termlist LINK_ROLE in ISO 13606-3:2009 [ISO2009a].
varacs	Values MAY be from a	ny suitable terminology.
		mlist LINK_ROLE in ISO 13606-3:2009 Health informatics and communication - Part 3: Reference archetypes and term
	LINK-A1, unspecified link	The term is used when no semantic information is available for this Link in the EHR system from which the EXTRACT has been created.
	LINK-A2, suggests	The interpretation expressed in the target component is a possible cause or outcome of the findings documented in the source component.
	LINK-B1, endorses	The interpretation expressed in the source component provides confirmatory evidence or a confirmatory opinion of the interpretation expressed in the target component.
	LINK-C3, evidence for	The observation or interpretation documented in the source component provides confirmatory evidence of the interpretation expressed in the target component.
	LINK-D1, outcome	The clinical situation documented in the target component is the direct outcome of the situation documented in the source component.

LINK-E1, documented by	A clinical situation documented in the source component is more formally documented in the target component.
LINK-E4, excerpts	The source component is an extract (copy) of part or all of the information contained within the target component.

Usage

Conditions of Use	Each of the link terms in LINK_ROLE from ISO 13606-3:2009 is a sub-category of a corresponding term in <i>Link Nature Values</i> , where that correspondence is indicated by the first letter after the code string "LINK-" e.g. the term LINK-A1 is a subcategory of term LINK-A0. If a term in this list is used for the <i>Link Role</i> data element, the appropriate corresponding value SHALL be used from <i>Link Nature Values</i> .
Conditions of Use Source	ISO 13606-3:2009

Relationships

Parents

Data Type	Name	Occurrences (child within parent)
001011001	Link Role	11

v 1.0 77

4.19 Link Target

Identification

LabelLink TargetMetadata TypeData ElementIdentifierDE-16700

OID 1.2.36.1.2001.1001.101.103.16700

Definition

Definition The logical "to" object in the link relation, as per the linguistic sense of the *Link*

Nature data element (and, if present, the Link Role data element).

Definition Source NEHTA

Synonymous Names

Data Type Link

UniqueIdentifier

Usage

Examples

Relationships

Parents

Data Type	Name	Occurrences (child within parent)
	LINK	11

4.20 Detailed Clinical Model Identifier

Identification

Label Detailed Clinical Model Identifier

Metadata Type Data Element Identifier DE-16693

OID 1.2.36.1.2001.1001.101.103.16693

Definition

Definition The NEHTA OID for the *Medicare/DVA Funded Service* concept represented by

this DCM.

Definition Source NEHTA

Synonymous Names

Data Type UniqueIdentifier

Usage

Examples Default Value1.2.36.1.2001.1001.101.102.16639

Default Value Conditions of

The value of this item is fixed and **SHALL** be the default value.

Relationships

Parents

Use

Data Type	Name	Occurrences (child within parent)
	MEDICARE/DVA FUNDED SERVICE	11

This page is intentionally left blank.

5 Pharmaceutical Benefit Item Detailed Clinical Model

This chapter describes version 1.0 of the Pharmaceutical Benefit Item Detailed Clinical Model.

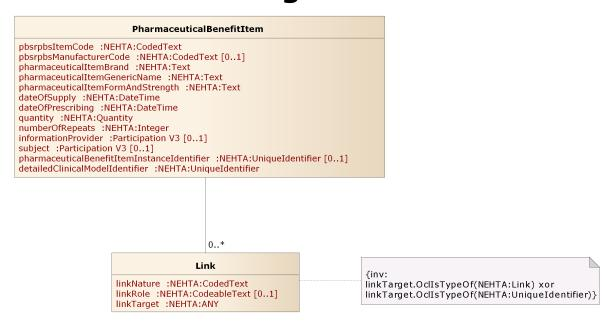
5.1 Purpose

Information held by the Department of Human Services about pharmaceutical items prescribed and dispensed to an individual.

5.2 Use

Use to display or share, in the PCEHR and related applications, information about pharmaceutical items prescribed and dispensed to an individual.

5.3 UML Class Diagram



The figure represents the data hierarchy of the Detailed Clinical Model as a UML 2.0 class diagram. The diagram displays data groups and data elements, together with their names, data types and multiplicities. Data elements are displayed as attributes. Data groups are displayed as classes, their names are represented as association role names. Association role names are only displayed if they differ from the associated class name. The diagram shows the data hierarchy excluding the details of participation. The default multiplicity is 1..1.

5.4 PHARMACEUTICAL BENEFIT ITEM

Identification

Label PHARMACEUTICAL BENEFIT ITEM

Metadata Type Data Group Identifier DG-16674

OID 1.2.36.1.2001.1001.101.102.16674

Definition

Data Hierarchy

PHARMACEUTICAL BENEFIT ITEM		
001011001	PBS/RPBS Item Code	11
001011001	PBS/RPBS Manufacturer Code	01
T	Brand (Pharmaceutical Item Brand)	11
T	Item Generic Name (Pharmaceutical Item Generic Name)	11
T	Item Form and Strength (Pharmaceutical Item Form and Strength)	11
7th	Date of Supply	11
7 th	Date of Prescribing	11
	Quantity	11
123	Number of Repeats	11
8	INFORMATION PROVIDER	01

8	SUBJE	SUBJECT	
46 X 89 X	Pharma	aceutical Benefit Item Instance Identifier	01
•	LINK	LINK	
	001011001	Link Nature	11
	001011001	Link Role	01
	46 34	Link Target	11
46 X 89 3A	Detaile	d Clinical Model Identifier	11

5.5 PBS/RPBS Item Code

Identification

Label PBS/RPBS Item Code

Metadata Type Data Element Identifier DE-16062

OID 1.2.36.1.2001.1001.101.103.16062

Definition

Definition Administrative code and short description of the pharmaceutical item supplied.

Definition Source NEHTA

Synonymous Names

Notes

This element is to be used to assist with claims processing.

This would typically be used for the PBS Scheduled Item Code, which is a Department of Health and Ageing allocated detailed code that specifies the use

and funding about the use of a particular medication.

Data Type CodedText

Value Domain PBS/RPBS Item Code Values

Usage

Examples

Relationships

Parents

Data Type	Name	Occurrences (child within parent)
	PHARMACEUTICAL BENEFIT ITEM	11

5.6 PBS/RPBS Item Code Values

Identification

Label PBS/RPBS Item Code Values

Metadata Type Value Domain Identifier VD-16645

OID 1.2.36.1.2001.1001.101.104.16645

Definition

Definition The set of item codes (and associated short descriptions) contained in the PBS

Schedule list.

Definition Source NEHTA

Value Domain

Source Department of Health and Ageing, PBS Schedule item code.

Relationships

Parents

Data Type	Name	Occurrences (child within parent)
001011001	PBS/RPBS Item Code	11

5.7 PBS/RPBS Manufacturer Code

Identification

Label PBS/RPBS Manufacturer Code

Metadata Type Data Element Identifier DE-16675

OID 1.2.36.1.2001.1001.101.103.16675

Definition

Definition The PBS-assigned administrative code identifying the manufacturer of the

pharmaceutical item supplied.

Definition Source NEHTA

Synonymous Names

NotesThis element is to be used to assist with claims processing.

Data Type CodedText

Value Domain PBS/RPBS Manufacturer Code Values

Usage

Examples

Relationships

Parents

Data Type	Name	Occurrences (child within parent)
	PHARMACEUTICAL BENEFIT ITEM	01

5.8 PBS/RPBS Manufacturer Code Values

Identification

Label PBS/RPBS Manufacturer Code Values

Metadata Type Value Domain VD-16647

OID 1.2.36.1.2001.1001.101.104.16647

Definition

Definition The set of values derived from the PBS manufacturer code.

Definition Source NEHTA

Value Domain

Source Department of Health and Ageing, PBS manufacturer code.

Relationships

Parents

Data Type	Name	Occurrences (child within parent)
001011001	PBS/RPBS Manufacturer Code	11

5.9 Pharmaceutical Item Brand

Identification

Label Brand

Metadata Type Data Element Identifier DE-16703

OID 1.2.36.1.2001.1001.101.103.16703

Definition

Definition The brand of the pharmaceutical item supplied.

Definition Source NEHTA

Synonymous
Names

Data Type Text

Usage

Examples 1. Amoxil (Trade Product of Medicinal Product Amoxycillin)

Relationships

Parents

Data Type	Name	Occurrences (child within parent)
•	PHARMACEUTICAL BENEFIT ITEM	11

5.10 Pharmaceutical Item Generic Name

Identification

Label Item Generic Name

Metadata Type Data Element
Identifier DE-16676

OID 1.2.36.1.2001.1001.101.103.16676

Definition

Definition The generic name of the item supplied.

Definition Source NEHTA

Synonymous Names

Data Type Text

Usage

Examples 1. Amoxycillin

Relationships

Parents

Data Type	Name	Occurrences (child within parent)
	PHARMACEUTICAL BENEFIT ITEM	11

5.11 Pharmaceutical Item Form and Strength

Identification

Label Item Form and Strength

Metadata Type Data Element Identifier DE-16677

OID 1.2.36.1.2001.1001.101.103.16677

Definition

Definition	The form and strength of the item supplied.
Definition Source	NEHTA
Synonymous Names	
Data Type	Text

Usage

Examples	1. Capsules 500mg

Relationships

Parents

Data Type	Name	Occurrences (child within parent)
	PHARMACEUTICAL BENEFIT ITEM	11

5.12 Date of Supply

Identification

LabelDate of SupplyMetadata TypeData ElementIdentifierDE-16678

OID 1.2.36.1.2001.1001.101.103.16678

Definition

 Definition
 The recorded date the pharmaceutical item was supplied.

 Definition Source
 NEHTA

 Synonymous Names
 This is essentially the date of dispense. The PBS system does not record the date the item/s was actually collected by patient.

 Data Type
 DateTime

Usage

Examples

Please see DateTime in Appendix B, Specification Guide for Use for examples and usage information on specifying a date or time (or both).

Relationships

Parents

Data Type	Name	Occurrences (child within parent)
	PHARMACEUTICAL BENEFIT ITEM	11

5.13 Date of Prescribing

Identification

Label Date of Prescribing

Metadata Type Data Element Identifier DE-16679

OID 1.2.36.1.2001.1001.101.103.16679

Definition

Definition The date the pharmaceutical item was prescribed.

Definition Source NEHTA

Synonymous Names

Data Type Date Time

Usage

Examples Please see DateTime in Appendix B, Specification Guide for Use for examples

and usage information on specifying a date or time (or both).

Relationships

Parents

Data Type	Name	Occurrences (child within parent)
	PHARMACEUTICAL BENEFIT ITEM	11

5.14 Quantity

Identification

LabelQuantityMetadata TypeData ElementIdentifierDE-10145

OID 1.2.36.1.2001.1001.101.103.10145

Definition

Definition The number of doses or physical amount of the therapeutic good.

Definition Source NEHTA

Synonymous Names

Data Type Quantity

Usage

Examples 1. 20 capsules

Relationships

Parents

Data Type	Name	Occurrences (child within parent)
	PHARMACEUTICAL BENEFIT ITEM	11

5.15 Number of Repeats

Identification

Label Number of Repeats

Metadata Type Data Element Identifier DE-10169

OID 1.2.36.1.2001.1001.101.103.10169

Definition

Definition The number of repeats of the prescription that have been authorised by the

prescriber for a given medication.

Definition Source NEHTA

Synonymous Names

Data Type Integer

Usage

Examples

Relationships

Parents

Data Type	Name	Occurrences (child within parent)
	PHARMACEUTICAL BENEFIT ITEM	11

v 1.0 95

5.16 INFORMATION PROVIDER

Identification

Label INFORMATION PROVIDER

Metadata Type Data Group Identifier DG-10296

OID 1.2.36.1.2001.1001.101.102.10296

Definition

Definition Details pertinent to the identification of the source of the information about the

pharmaceutical item.

Definition Source NEHTA

Synonymous Names

Notes This does not have to be a person and, in particular, does not have to be a

healthcare provider. Types of sources include:

· the subject of care;

· a subject of care agent, e.g. parent, guardian;

· the clinician; and

· a device or software.

Usage

Conditions of Use

This **SHALL NOT** be used unless the provider of the information is not the *Composer/Author* of the enclosing Structured Document.

This is a reuse of the *PARTICIPATION* data group, which is described in Participation Data Specification [NEHT2011v].

The following constraints are additional to those specified in Participation Data Specification [NEHT2011v]. Constraints are explained in Appendix B, *Specification Guide for Use*.

- Participation Type SHALL have an implementation-specific fixed value of equivalent to "Information Provider".
- PERSON OR ORGANISATION OR DEVICE SHALL be instantiated as a PERSON or as a DEVICE.

Conditions of Use Source **NEHTA**

Relationships

Parents

Data Type	Name	Occurrences (child within parent)
	PHARMACEUTICAL BENEFIT ITEM	01

5.17 SUBJECT

Identification

LabelSUBJECTMetadata TypeData GroupIdentifierDG-10296

OID 1.2.36.1.2001.1001.101.102.10296

Definition

Definition	The individual to whom the pharmaceutical item was prescribed and dispensed.
Definition Source	NEHTA
Synonymous Names	
Scope	Generally only used when the recorder needs to make it explicit. Otherwise, subject of the enclosing Structured Document is assumed.
Scope Source	NEHTA

Usage

Conditions of Use	This SHALL NOT be used unless the subject of the information is not the <i>Subject</i> of <i>Care</i> of the enclosing Structured Document.
	This is a reuse of the PARTICIPATION data group, which is described in Participation Data Specification [NEHT2011v].
	The following constraints are additional to those specified in Participation Data Specification [NEHT2011v]. Constraints are explained in Appendix B, Specification Guide for Use.
	 Participation Type SHALL have an implementation-specific fixed value of equivalent to "Subject".
	 PERSON OR ORGANISATION OR DEVICE SHALL be instantiated as a PERSON.
Conditions of Use Source	NEHTA

Relationships

Parents

Data Type	Name	Occurrences (child within parent)
	PHARMACEUTICAL BENEFIT ITEM	01

5.18 Pharmaceutical Benefit Item Instance Identifier

Identification

Label Pharmaceutical Benefit Item Instance Identifier

Metadata Type Data Element Identifier DE-16747

OID 1.2.36.1.2001.1001.101.103.16747

Definition

Definition
A globally unique identifier for each instance of a Pharmaceutical Benefit Item admin_entry.

Definition Source
NEHTA
Synonymous
Names
Data Type
UniqueIdentifier

Usage

Examples

Relationships

Parents

Data Type	Name	Occurrences (child within parent)
	PHARMACEUTICAL BENEFIT ITEM	01

5.19 LINK

Identification

Label LINK

Metadata Type Data Group Identifier DG-16692

OID 1.2.36.1.2001.1001.101.102.16692

Definition

Definition A link to an instance of another Detailed Clinical Model (DCM) or a document

containing an instance of another DCM.

Definition Source NEHTA

Synonymous Names

Notes Links may be to structures inside the enclosing document or inside other

documents.

Relationships

Parents

Data Type	Name	Occurrences (child within parent)
	PHARMACEUTICAL BENEFIT ITEM	0*

Children

Data Type	Name	Occurrences
001011001	Link Nature	11
001011001	Link Role	01
457	Link Target	11

5.20 Link Nature

Identification

LabelLink NatureMetadata TypeData ElementIdentifierDE-16698

OID 1.2.36.1.2001.1001.101.103.16698

Definition

Definition The general semantic category of the relationship between this instance of this

DCM, i.e. the source, and the target DCM instance or target document.

Definition Source NEHTA

Synonymous Names

NotesThis is one of two attributes which together communicate the semantics of the

relationship between the source and target DCMs or document. This attribute is intended to be a coarse-grained category that can be used to enable interoperability

between sender and receiver.

Data Type CodedText

Value Domain Link Nature Values

Usage

Examples 1. is related to

2. is confirmed by or authorised by

3. is related to the same problem or health issue

Relationships

Parents

Data Type	Name	Occurrences (child within parent)
	LINK	11

5.21 Link Nature Values

Identification

Label Link Nature Values

Metadata Type Value Domain

Identifier VD-16698

OID 1.2.36.1.2001.1001.101.104.16698

Definition

Definition The set of values for the general semantic category of the relationship between

this instance of this DCM, i.e. the source, and the target DCM instance or target

document.

Definition Source NEHTA

Value Domain

Source ISO 13606-3:2009

Permissible Values

The permissible values are those specified in Termlist LINK_NATURE in ISO 13606-3:2009 Health informatics - Electronic health record communication - Part 3: Reference archetypes and term lists [ISO2009a]. They are listed here.

LINK-A0, is related to

A generic category for any Link, the details of which will be given by the value of Link Role.

LINK-B0, is confirmed by or authorised by

The target link contains [an instance of a DCM or document] that acts as the legal or clinical basis for the activity documented in the source [DCM instance], or is a declaration of intent to provide (or not to provide) requested care. This Link is to be used to connect two [DCM instances or DCM and document], as opposed to the inclusion of a corroborating or authorising participant as an identified party within a single [DCM instance or document].

LINK-C0, is related to the same problem or health issue

The target [instance of a DCM or document] documents health or health care that pertains to the same clinical situation as the source [DCM instance]. One of the two might be defining a problem for which the other is a manifestation, or the relationship might for example be cause and effect, stages in an evolving clinical history, a different interpretation of an observation, a clinical indication or contraindication.

LINK-D0, is related to the same care plan, act or episode

The source and the target [instances of DCM or documents] are each documenting parts of the same care plan, act or episode. One of the

	two might be defining the same care plan, act or episode, or both might be related milestones.
LINK-E0, is a related documentation	The target [instance of a DCM or document] is an alternative documentary form of the source [DCM instance], such as re-expression of the same clinical information or additional supplementary explanatory information.

Relationships

Parents

Data Type	Name	Occurrences (child within parent)
001011001	Link Nature	11

5.22 Link Role

Identification

LabelLink RoleMetadata TypeData ElementIdentifierDE-16699

OID 1.2.36.1.2001.1001.101.103.16699

Link Role Values

Definition

Definition

The detailed semantic description of the relationship between this instance of this DCM, i.e. the source, and the target DCM instance or target document.

Definition Source

NEHTA

Synonymous
Names

Notes

This is one of two attributes which together communicate the semantics of the relationship between the source and target DCMs. This attribute provides for a specific description of the actual role played by the target in relation to the source. This attribute may be populated from any suitable terminology, and therefore might support human readership better than interoperable automated processing.

Data Type

CodeableText

Usage

Value Domain

Examples

1. unspecified link

2. suggests

3. endorses

4. evidence for

5. outcome

6. is documented by

7. excerpts

Relationships

Parents

Data Type	Name	Occurrences (child within parent)
	LINK	01

5.23 Link Role Values

Identification

LabelLink Role ValuesMetadata TypeValue DomainIdentifierVD-16699

OID 1.2.36.1.2001.1001.101.104.16699

Definition

Definition The set of values for the detailed semantic description of the relationship between

this instance of this DCM, i.e. the source, and the target DCM instance or target

document.

Definition Source NEHTA

Context These values are used within the context of values from *Link Role*. They provide

greater specificity and may be selected more for human readership than for

interoperable automated processing.

Context Source NEHTA

Value Domain

Source	ISO 13606-3:2009		
Permissible	Values SHOULD be from Termlist LINK_ROLE in ISO 13606-3:2009 [ISO2009a].		
Values	Values MAY be from a	ny suitable terminology.	
	Some values from Termlist LINK_ROLE in ISO 13606-3:2009 Health informatics - Electronic health record communication - Part 3: Reference archetypes and term lists [ISO2009a] are:		
	LINK-A1, unspecified link	The term is used when no semantic information is available for this Link in the EHR system from which the EXTRACT has been created.	
	LINK-A2, suggests	The interpretation expressed in the target component is a possible cause or outcome of the findings documented in the source component.	
	LINK-B1, endorses	The interpretation expressed in the source component provides confirmatory evidence or a confirmatory opinion of the interpretation expressed in the target component.	
	LINK-C3, evidence for	The observation or interpretation documented in the source component provides confirmatory evidence of the interpretation expressed in the target component.	
	LINK-D1, outcome	The clinical situation documented in the target component is the direct outcome of the situation documented in the source component.	

LINK-E1, documented by	A clinical situation documented in the source component is more formally documented in the target component.
LINK-E4, excerpts	The source component is an extract (copy) of part or all of the information contained within the target component.

Usage

Conditions of Use	Each of the link terms in LINK_ROLE from ISO 13606-3:2009 is a sub-category of a corresponding term in <i>Link Nature Values</i> , where that correspondence is indicated by the first letter after the code string "LINK-" e.g. the term LINK-A1 is a subcategory of term LINK-A0. If a term in this list is used for the <i>Link Role</i> data element, the appropriate corresponding value SHALL be used from <i>Link Nature Values</i> .
Conditions of Use Source	ISO 13606-3:2009

Relationships

Parents

Data Type	Name	Occurrences (child within parent)
001011001	Link Role	11

5.24 Link Target

Identification

LabelLink TargetMetadata TypeData ElementIdentifierDE-16700

OID 1.2.36.1.2001.1001.101.103.16700

Definition

Definition The logical "to" object in the link relation, as per the linguistic sense of the *Link*

Nature data element (and, if present, the Link Role data element).

Definition Source NEHTA

Synonymous Names

Data Type Link

UniqueIdentifier

Usage

Examples

Relationships

Parents

Data Type	Name	Occurrences (child within parent)
	LINK	11

5.25 Detailed Clinical Model Identifier

Identification

Label **Detailed Clinical Model Identifier**

Metadata Type Data Element Identifier DE-16693

OID 1.2.36.1.2001.1001.101.103.16693

Definition

Definition The NEHTA OID for the Pharmaceutical Benefit Item concept represented by this

DCM.

Definition Source NEHTA

Synonymous Names

Data Type UniqueIdentifier

Usage

Examples

Default Value 1.2.36.1.2001.1001.101.102.16674

Default Value Conditions of

Use

The value of this item is fixed and **SHALL** be the default value.

Relationships

Parents

Data Type	Name	Occurrences (child within parent)
	PHARMACEUTICAL BENEFIT ITEM	11

6 Vaccine Cancellation Reason Detailed Clinical Model

This chapter describes version 1.0 of the Vaccine Cancellation Reason Detailed Clinical Model.

6.1 Purpose

Used within the Australian Childhood Immunisation Register to give details of the reasons surrounding the cancellation of a vaccine administration - either due to the individual's natural immunity to the vaccine antigen or medical contraindication to the vaccine.

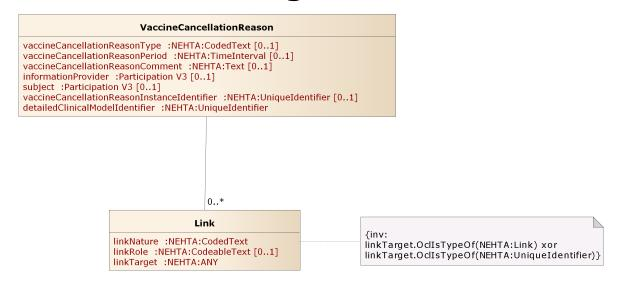
6.2 Use

To be used in conjunction with the *Medication Action* DCM, which provides the details of the vaccine administration.

6.3 Misuse

This DCM is not intended to be used outside the context of the Australian Childhood Immunisation Register.

6.4 UML Class Diagram



The figure represents the data hierarchy of the Detailed Clinical Model as a UML 2.0 class diagram. The diagram displays data groups and data elements, together with their names, data types and multiplicities. Data elements are displayed as attributes. Data groups are displayed as classes, their names are represented as association role names. Association role names are only displayed if they differ from the associated class name. The diagram shows the data hierarchy excluding the details of participation. The default multiplicity is 1..1.

6.5 VACCINE CANCELLATION REASON

Identification

Label VACCINE CANCELLATION REASON

Metadata Type Data Group Identifier DG-16748

OID 1.2.36.1.2001.1001.101.102.16748

Definition

Definition	Details of the conditions that prevented the vaccination.
Definition Source	NEHTA
Synonymous Names	

Usage

Conditions of	The VACCINE CANCELLATION REASON data group SHOULD include at least
Use	the Type data element and Period data element.
Conditions of Use Source	NEHTA

Data Hierarchy

VACCII	VACCINE CANCELLATION REASON		
001011001	Type (Vaccine Cancellation Reason Type)	01	
	Period (Vaccine Cancellation Reason Period)	01	
T	Comment (Vaccine Cancellation Reason Comment)	01	
8	INFORMATION PROVIDER	01	
8	SUBJECT	01	
46 XV 89 5 A	Vaccine Cancellation Reason Instance Identifier	01	
	LINK	01	
	Link Nature	11	
	Link Role	01	

	46 30	Link Target	11
46 X 89 3A	Detaile	d Clinical Model Identifier	11

6.6 Vaccine Cancellation Reason Type

Identification

Label Type

Metadata Type Data Element Identifier DE-16756

OID 1.2.36.1.2001.1001.101.103.16756

Definition

Definition A coded description of the condition that prevented the vaccination.

Definition Source NEHTA

Synonymous Names

Notes There are only two expected values to this data element, namely natural immunity

and medical contraindication.

A null flavour supported by the underlying implementation may be used for this

data element, if the reason is unknown or unsupported.

Data Type

Value Domain Vaccine Cancellation Reason Type Values

Usage

Examples

Relationships

Parents

Data Type	Name	Occurrences (child within parent)
	VACCINE CANCELLATION REASON	01

6.7 Vaccine Cancellation Reason Type Values

Identification

Label Vaccine Cancellation Reason Type Values

Metadata Type Value Domain VD-16755

OID 1.2.36.1.2001.1001.101.104.16755

Definition

Definition The codes for specifying the reasons for vaccine cancellation.

Definition Source NEHTA

Value Domain

Source	NEHTA	
Permissible Values	1, Natural Immunity	The subject has developed a natural immunity to the antigen
	2, Medical Contraindication	The subject displayed contraindications to administering the vaccine

Relationships

Parents

Data Type	Name	Occurrences (child within parent)
001011001	Type (Vaccine Cancellation Reason Type)	11

6.8 Vaccine Cancellation Reason Period

Identification

Label Period

Metadata Type Data Element Identifier DE-16757

OID 1.2.36.1.2001.1001.101.103.16757

Definition

Definition The time period in which either the natural immunity or medical contraindication

that prevented vaccination (as denoted in the value of Type data element) took

place.

Definition Source NEHTA

Synonymous Names

Data Type TimeInterval

Usage

Examples

Relationships

Parents

Data Type	Name	Occurrences (child within parent)
	VACCINE CANCELLATION REASON	01

6.9 Vaccine Cancellation Reason Comment

Identification

LabelCommentMetadata TypeData ElementIdentifierDE-15595

OID 1.2.36.1.2001.1001.101.103.15595

Definition

Definition Additional narrative about the conditions preventing the vaccination not captured in other fields.

Definition Source Synonymous Names
Data Type Text

Usage

Examples

Relationships

Parents

Data Type	Name	Occurrences (child within parent)
	VACCINE CANCELLATION REASON	01

6.10 INFORMATION PROVIDER

Identification

Label INFORMATION PROVIDER

Metadata Type Data Group Identifier DG-10296

OID 1.2.36.1.2001.1001.101.102.10296

Definition

Definition Details pertinent to the identification of the source of the vaccine cancellation information.

Definition Source NEHTA

Synonymous Names

Notes This does not have to be a person and, in particular, does not have to be a

healthcare provider. Types of sources include:

· the subject of care;

· a subject of care agent, e.g. parent, guardian;

· the clinician; and

· a device or software.

Usage

Conditions of Use

This **SHALL NOT** be used unless the provider of the information is not the *Composer/Author* of the enclosing Structured Document.

This is a reuse of the *PARTICIPATION* data group, which is described in Participation Data Specification [NEHT2011v].

The following constraints are additional to those specified in Participation Data Specification [NEHT2011v]. Constraints are explained in Appendix B, *Specification Guide for Use*.

• Participation Type **SHALL** have an implementation-specific value equivalent to "Information Provider".

 PERSON OR ORGANISATION OR DEVICE SHALL be instantiated as a PERSON or as a DEVICE.

Conditions of Use Source

NEHTA

Relationships

Parents

Data Type	Name	Occurrences (child within parent)
	VACCINE CANCELLATION REASON	01

6.11 SUBJECT

Identification

LabelSUBJECTMetadata TypeData GroupIdentifierDG-10296

OID 1.2.36.1.2001.1001.101.102.10296

Definition

Definition	The individual about whom the vaccine cancellation information is being recorded.
Definition Source	NEHTA
Synonymous Names	
Scope	Generally only used when the recorder needs to make it explicit. Otherwise, the subject of the enclosing Structured Document is assumed.
Scope Source	NEHTA

Usage

Conditions of Use	This SHALL NOT be used unless the subject of the information is not the <i>Subject of Care</i> of the enclosing Structured Document.	
	This is a reuse of the <i>PARTICIPATION</i> data group, which is described in Participation Data Specification [NEHT2011v].	
	The following constraints are additional to those specified in Participation Data Specification [NEHT2011v]. Constraints are explained in Appendix B, Specification Guide for Use.	
	 Participation Type SHALL have an implementation-specific value equivalent to "Subject". 	
	 PERSON OR ORGANISATION OR DEVICE SHALL be instantiated as a PERSON. 	
Conditions of Use Source	NEHTA	

Relationships

Parents

Data Type	Name	Occurrences (child within parent)
	VACCINE CANCELLATION REASON	01

6.12 Vaccine Cancellation Reason Instance Identifier

Identification

Label Vaccine Cancellation Reason Instance Identifier

Metadata Type Data Element Identifier DE-16751

OID 1.2.36.1.2001.1001.101.103.16751

Definition

Definition
A globally unique identifier for each instance of a Vaccine Cancellation Reason evaluation

Definition Source
NEHTA
Synonymous
Names
Data Type
UniqueIdentifier

Usage

Examples

Relationships

Parents

Data Type	Name	Occurrences (child within parent)
	VACCINE CANCELLATION REASON	01

6.13 LINK

Identification

Label LINK

Metadata Type Data Group Identifier DG-16692

OID 1.2.36.1.2001.1001.101.102.16692

Definition

Definition A link to an instance of another Detailed Clinical Model (DCM) or a document

containing an instance of another DCM.

Definition Source NEHTA

Synonymous Names

Notes Links may be to structures inside the enclosing document or inside other

documents.

Relationships

Parents

Data Type	Name	Occurrences (child within parent)
	VACCINE CANCELLATION REASON	01

Children

Data Type	Name	Occurrences
001011001	Link Nature	11
001011001	Link Role	01
4637	Link Target	11

6.14 Link Nature

Identification

LabelLink NatureMetadata TypeData ElementIdentifierDE-16698

OID 1.2.36.1.2001.1001.101.103.16698

Definition

Definition The general semantic category of the relationship between this instance of this

DCM, i.e. the source, and the target DCM instance or target document.

Definition Source NEHTA

Synonymous Names

NotesThis is one of two attributes which together communicate the semantics of the

relationship between the source and target DCMs or document. This attribute is intended to be a coarse-grained category that can be used to enable interoperability

between sender and receiver.

Data Type CodedText

Value Domain Link Nature Values

Usage

Examples 1. is related to

2. is confirmed by or authorised by

3. is related to the same problem or health issue

Relationships

Parents

Data Type	Name	Occurrences (child within parent)
	LINK	11

6.15 Link Nature Values

Identification

Link Nature Values Label Metadata Type Value Domain

Identifier VD-16698

OID 1.2.36.1.2001.1001.101.104.16698

Definition

Definition The set of values for the general semantic category of the relationship between

this instance of this DCM, i.e. the source, and the target DCM instance or target

document.

Definition Source NEHTA

Value Domain

Source ISO 13606-3:2009

Permissible Values

The permissible values are those specified in Termlist LINK NATURE in ISO 13606-3:2009 Health informatics - Electronic health record communication - Part 3: Reference archetypes and term lists [ISO2009a]. They are listed here.

LINK-A0, is related to A generic category for any Link, the details of which will be given by the value of Link Role.

LINK-B0, is confirmed by or

authorised by

The target link contains [an instance of a DCM or document] that acts as the legal or clinical basis for the activity documented in the source [DCM instance], or is a declaration of intent to provide (or not to provide) requested care. This Link is to be used to connect two [DCM instances or DCM and document], as opposed to the inclusion of a corroborating or authorising participant as an identified party within a single [DCM instance or document].

LINK-C0, is related to the same problem or health issue

The target [instance of a DCM or document] documents health or health care that pertains to the same clinical situation as the source [DCM instance]. One of the two might be defining a problem for which the other is a manifestation, or the relationship might for example be cause and effect, stages in an evolving clinical history, a different interpretation of an observation, a clinical

indication or contraindication.

LINK-D0, is related to the same care plan, act or episode

The source and the target [instances of DCM or documents] are each documenting parts of the same care plan, act or episode. One of the

	two might be defining the same care plan, act or episode, or both might be related milestones.
LINK-E0, is a related documentation	The target [instance of a DCM or document] is an alternative documentary form of the source [DCM instance], such as re-expression of the same clinical information or additional supplementary explanatory information.

Relationships

Parents

Data Type	Name	Occurrences (child within parent)
001011001	Link Nature	11

6.16 Link Role

Identification

LabelLink RoleMetadata TypeData ElementIdentifierDE-16699

OID 1.2.36.1.2001.1001.101.103.16699

Definition

Definition The detailed semantic description of the relationship between this instance of this

DCM, i.e. the source, and the target DCM instance or target document.

Definition Source NEHTA

Synonymous Names

Notes This is one of two attributes which together communicate the semantics of the

relationship between the source and target DCMs. This attribute provides for a specific description of the actual role played by the target in relation to the source. This attribute may be populated from any suitable terminology, and therefore might support human readership better than interoperable automated processing.

Data Type CodeableText
Value Domain Link Role Values

Usage

Examples 1. unspecified link

2. suggests

3. endorses

4. evidence for

5. outcome

6. is documented by

7. excerpts

Relationships

Parents

Data Type	Name	Occurrences (child within parent)
	LINK	01

6.17 Link Role Values

Identification

LabelLink Role ValuesMetadata TypeValue DomainIdentifierVD-16699

OID 1.2.36.1.2001.1001.101.104.16699

Definition

Definition The set of values for the detailed semantic description of the relationship between

this instance of this DCM, i.e. the source, and the target DCM instance or target

document.

Definition Source NEHTA

Context These values are used within the context of values from *Link Role*. They provide

greater specificity and may be selected more for human readership than for

interoperable automated processing.

Context Source NEHTA

Value Domain

Source	ISO 13606-3:2009	ISO 13606-3:2009	
Permissible Values	Values SHOULD be from Termlist LINK_ROLE in ISO 13606-3:2009 [ISO2009a].		
raiaoo	Values MAY be from a	ny suitable terminology.	
	Some values from Termlist LINK_ROLE in ISO 13606-3:2009 Health informatics - Electronic health record communication - Part 3: Reference archetypes and term lists [ISO2009a] are:		
	LINK-A1, unspecified link	The term is used when no semantic information is available for this Link in the EHR system from which the EXTRACT has been created.	
	LINK-A2, suggests	The interpretation expressed in the target component is a possible cause or outcome of the findings documented in the source component.	
	LINK-B1, endorses	The interpretation expressed in the source component provides confirmatory evidence or a confirmatory opinion of the interpretation expressed in the target component.	
	LINK-C3, evidence for	The observation or interpretation documented in the source component provides confirmatory evidence of the interpretation expressed in the target component.	
	LINK-D1, outcome	The clinical situation documented in the target component is the direct outcome of the situation documented in the source component.	

LINK-E1, documented by	A clinical situation documented in the source component is more formally documented in the target component.
LINK-E4, excerpts	The source component is an extract (copy) of part or all of the information contained within the target component.

Usage

Conditions of Use	Each of the link terms in LINK_ROLE from ISO 13606-3:2009 is a sub-category of a corresponding term in <i>Link Nature Values</i> , where that correspondence is indicated by the first letter after the code string "LINK-" e.g. the term LINK-A1 is a subcategory of term LINK-A0. If a term in this list is used for the <i>Link Role</i> data element, the appropriate corresponding value SHALL be used from <i>Link Nature Values</i> .
Conditions of Use Source	ISO 13606-3:2009

Relationships

Parents

Data Type	Name	Occurrences (child within parent)
001011001	Link Role	11

6.18 Link Target

Identification

LabelLink TargetMetadata TypeData ElementIdentifierDE-16700

OID 1.2.36.1.2001.1001.101.103.16700

Definition

Definition The logical "to" object in the link relation, as per the linguistic sense of the *Link*

Nature data element (and, if present, the Link Role data element).

Definition Source NEHTA

Synonymous Names

Data Type Link

UniqueIdentifier

Usage

Examples

Relationships

Parents

Data Type	Name	Occurrences (child within parent)
	LINK	11

6.19 Detailed Clinical Model Identifier

Identification

Label **Detailed Clinical Model Identifier**

Metadata Type Data Element Identifier DE-16693

OID 1.2.36.1.2001.1001.101.103.16693

Definition

Definition The NEHTA OID for the Vaccine Cancellation Reason concept represented by

this DCM.

Definition Source NEHTA

Synonymous Names

Data Type UniqueIdentifier

Usage

Examples Default Value 1.2.36.1.2001.1001.101.102.16748 **Default Value** The value of this item is fixed and **SHALL** be the default value.

Conditions of

Use

Relationships

Parents

Data Type	Name	Occurrences (child within parent)
	VACCINE CANCELLATION REASON	11

This page is intentionally left blank.

nehta Known Issues

Appendix A. Known Issues

This appendix lists known issues with this specification at the time of publishing. NEHTA is working on solutions to these issues, and we encourage comments to further assist with the development of these solutions.

Reference	Description
Data Hierarchy	Only the parts of these DCMs required for current Structured Content Specifications have been mapped to HL7 CDA. Mapping the remaining parts to CDA may reveal inconsistencies in the data hierarchies, requiring normative change.

This page is intentionally left blank.

Appendix B. Specification Guide for Use

B.1 Overview

Each Detailed Clinical Model (DCM) and Structured Content Specification (SCS) is designed to be a shared basis for data interpretation. It specifies rigorous business and technical definitions of data which systems may need to share. It is intended to be a logical specification of the data to be persisted within or communicated between systems. It is also the foundation for conformance, compliance and accreditation testing of implemented systems. NEHTA's CDA implementation guides are guides to the implementation of HL7 CDA R2 messages based upon these DCMs and SCSs.

Each DCM specifies all of the data components required for any use of a clinical concept, for instance an entry in a medical record such as a procedure or an imaging test. As such, they are maximal data sets. DCMs are building blocks which are trimmed to size for use in the construction of SCSs.

Each SCS specifies the data for a single type of clinical document or information exchange, such as a discharge summary. It is assembled using DCMs that have been constrained to eliminate data components not relevant to the particular context. For example, *Procedure* in a discharge summary uses only some of the data components required by *Procedure* in a specialist report.

B.2 The Structured Content Specification Metamodel

The NEHTA Structured Content Specification Metamodel (see Figure 1) is used to specify the overall structure of a Structured Content Specification.

A DCM can be regarded as a data group with no parent.

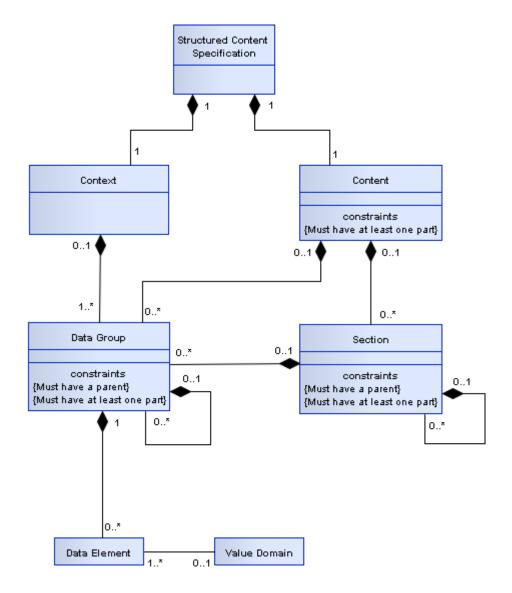


Figure 1: SCS Metamodel

There are two main components used to organise information within an SCS as follows:

Context: This contains information related to the overall context of the document.

Content: This contains information that changes between different SCSs, but is always structured as shown, and consists of the following components:

- Section
- · Data Group
- · Data Element
- · Value Domain

These components are described in more detail below.

Context

The purpose of the context is to identify and classify the document and to provide subjects of care and involved healthcare providers with the information related to the relevant healthcare events.

Content

Content contains a collection of personal information and health information pertinent to a subject of care which is derived from the healthcare event described in the document. The detail is organised into one or more data groups which are optionally grouped into sections.

Section

A section is composed of other sections, data groups, or both. It is an organising container that gives the reader a clue as to the expected content. The primary purpose of a section is to organise information in a manner that is suitable for the primary purpose for which it is collected, and to provide a way to navigate through the data components within the document, thereby enabling more efficient querying. It is recommended that the section support safe reuse for secondary purposes, e.g. clinical coding or inclusion in a summarised form in an electronic health record. A section is context-specific to the document in which it resides.

Data Group

Each data group is used to represent one concept. A data group consists of other data groups or data elements (or both). Some data groups are reused across DCMs.

Every instance of a data group SHALL have at least one child data component instantiated.

Participation

Participation is a special case of a data group that is based on a data group template, which is reused throughout the DCMs and SCSs. Participations are an amalgam of the Actors (see below) operating within a defined healthcare domain and the Roles they are playing within that domain.

A Participant has been defined to align with the concepts of the NEHTA interoperability framework [NEHT2007b]. It equates to an *Entity* that is related to the action described in an SCS as an *Actor*. A participant can be a human, an organisation or an IT system.

[NEHT2011v] defines the full Participation specification.

Choice

Choice represents a decision to be made at run-time between a disjunctive mandatory set of data groups defined at design-time, i.e. one and only one member of the set is chosen for each instance of the choice.

For example, at design time a Healthcare Provider provides a service but it is not until run-time that a decision can be made as to whether the provider is a person or an organisation. Hence when a Healthcare Provider Participant is instantiated, it will contain either an instance of the *Person* data group or an instance of the *Organisation* data group.

Data Element

A data element is the smallest named unit of information in the model that can be assigned a value. For example, *DateTime of Observation* and *Observation Note*. Data elements are bound to data types (see Data Types Legend). Some data elements are reused in different data groups.

Whilst all data elements are constrained by their data type, some data elements are further constrained by value domains (see Value Domain below).

Value Domain

A value domain constrains the permissible values for a data element. The values are often a subset of values based on a generic data type.

Value domains are reusable components and therefore, the same value domain can be referred to by different data elements in different contexts. Value domains are often specified as a reference set. A reference set (or a subset) is a constrained list of SNOMED CT-AU, AMT or LOINC concepts that are appropriate to a particular context. It is noted that many of these reference sets have been developed specifically for the context in which they appear. It is recommended that an assessment of fitness for purpose be undertaken before using any of the reference sets in another context.

Value domains constrain by either specifying a lower or upper bound (or both) on the range of permissible values or else by specifying a finite set of prescribed values. Such a set of prescribed values can be specified directly within the definition of the data element, or in a separate but associated specification or else by reference to one or more vocabulary/terminology reference sets. The table below provides some examples of value domains.

Table 1: Value Domain Examples

Data Element	Data Type	Example	of Value Domain
Sex	CodedText	[SA2006a] and [SA2006b] derive their values from METeOR 270263 which includes values such as:	
		Value	Meaning
		1	Male
		2	Female
		3	Intersex or Indeterminate
		9	Not Stated/Inadequately Described
Diagnosis	CodeableText		ED CT-AU reference set which references concepts Bronchitis' (Concept ID: 32398004).
Therapeutic Good Identification	CodeableText	'Ibuprofen	eference set which references concepts such as Blue (Herron) (ibuprofen 200 mg) tablet: film-coated, Concept ID: 54363011000036107).
Individual Pathology Test Result Name	CodeableText		subset which references concepts such as rol [Moles/volume] in Serum or Plasma' (ID: 14647-2).

B.3 Icon Legend

These legends describe all icons that are used within the various NEHTA information specifications.

Metadata Types Legend

The following table explains each of the icons used to represent the metadata types within DCMs and SCSs.

Table 2: Metadata Types Legend

Icon	Metadata Types
	Structured Document
	Section
	Data Group
8	Participation
	Choice

Data Types Legend

The following table explains each of the icons used to represent the data types bound to each data element in the SCSs. These data types are a profile of the **ISO 21090-2011** data types as specified in [NEHT2010c].

Table 3: Data Types Legend

Icon	Data type	Explanation	
4	Boolean	A primitive data type, sometimes called the logical data type, having one of two values: <i>true</i> and <i>false</i> . Many systems represent true as <i>non-zero</i> (often	
	(ISO 21090: BL)	1, or -1) and false as zero.	
		Usage/Examples	
		• An actual value entered by a user might be "yes" or could be chosen by a mouse click on an icon such as ☑ .	



CodeableText

(ISO 21090: CD)

Coded text *with* exceptions; a flexible data type to support various ways of holding text, both free text and coded text. Commonly used to support compliance for early adopters of the Structured Content Specifications. While it is recommended that the values in this data type come from the bound value domain, it allows other value domains to also be used (with or without translations to the bound value domain) or free text alternatives. This is a recognition that it may not be possible to define an entire value domain for a complex concept (e.g. *Diagnosis*) or that there may be competing code sets in existence. Note that within exchange specifications or message profiles this data type **MAY** be constrained to mandate compliance with the bound value domain.

Usage/Examples

- AIHW Separation Mode specifies the status at separation of a person from an organisation. An early adopter MAY have a similar concept (coded or otherwise) that maps to this data element but does not strictly comply with the AIHW values.
- A SNOMED CT-AU coded/complex expression that embodies single or multiple concepts. The SNOMED CT-AU concepts behind these CodeableText components are specified in the Structured Content Specification value domains.



CodedText

(ISO 21090: CD)

Coded text *without* exceptions; text with code mappings. Values in this data type **SHALL** come from the bound value domain, with no exceptions. Often used for reference sets with only a small number of applicable values, e.g. Gender and Document Status.

Usage/Examples

[SA2006b] specifies the following value domain representing a type of address:

Value	Meaning
1	Business
2	Mailing or Postal
3	Temporary Accommodation
4	Residential (permanent)
9	Not Stated/Unknown/Inadequately Described



DateTime

(ISO 21090: TS)

Used for specifying a single date or time (or both). Has the ability to indicate a level of precision, but not whether the date or time is estimated. String representations of known dates **SHALL** conform to the nonextended format within the **ISO 21090-2011** standard, i.e. YYYYMMDDHHMMSS.UUUU[+]-ZZzz.

Usage/Examples

- Partial dates: 2008, 20081001.
- To indicate 1:20 pm on May the 31st, 1999 for a time zone which is 5 hours behind Coordinated Universal Time (UTC): 19990531132000-0500.



Duration

(ISO 21090: PQ.TIME) The period of time during which something continues. Consists of a value and a unit which represents the time value, e.g. hours, months. Compound durations are not allowed, e.g. 10 days 3 weeks 5 hours.

Usage/Examples

- · 3 hours
- · 6 months
- 1 year



Any

(ISO 21090: ANY) Represents a data element where the data type to be used is conditional on another data component. The values that can be required will vary considerably depending on the context. Note that this is an abstract data type that is the basis for all data types and **SHOULD NOT** be used in an actual implementation.



EncapsulatedData

(ISO 21090: ED)

Data that is primarily intended for human interpretation or for further machine processing outside the scope of this specification. This includes unformatted or formatted written language, multimedia data, or structured information as defined by a different standard (e.g. XML signatures).

Usage/Examples

- · JPEG images
- · HTML documents
- [RFC1521] MIME types



Integer

(ISO 21090: INT)

The mathematical data type comprising the exact integral values (according to [NEHT2010c]).

Usage/Examples

- 1
- -50
- 125



Link

(ISO 21090: TEL) This is a general link, reference or pointer to an object, data or application that exists logically or is stored electronically in a computer system.

Usage/Examples

- URL (Uniform Resource Locator) the World Wide Web address of a site
 on the internet, such as the URL for the Google internet search engine –
 http://www.google.com.
- An absolute or relative path within a file or directory structure e.g. in the Windows® operating system, the "link" or absolute path to a particular letter could be C:\Documents and Settings\GuestUser\MyDocuments\letter.doc



Quantity

(ISO 21090: PQ)

Used for recording many real world measurements and observations. Includes the magnitude value and the units.

Usage/Examples

- · 100 centimetres
- 25.5 grams



QuantityRatio

(ISO 21090: RTO) The relative magnitudes of two *Quantity* values (usually expressed as a quotient).

Usage/Examples

- 25 mg/500 ml
- · 200 mmol per litre



QuantityRange

(ISO 21090: IVL)

Two *Quantity* values that define the minimum and maximum values, i.e. lower and upper bounds. This is typically used for defining the valid range of values for a particular measurement or observation. Unbounded quantity ranges can be defined by not including a minimum and/or a maximum quantity value.

Usage/Examples

- -20 to 100 Celsius
- 30-50 mg
- >10 kg



Real

(ISO 21090: REAL) A computational approximation to the standard mathematical concept of real numbers. These are often called floating-point numbers.

Usage/Examples

- 1.075
- -325.1
- 3.14157



Text

(ISO 21090: ST)

Character strings (with optional language). Unless otherwise constrained by an implementation, can be any combination of alpha, numeric or symbols from the Unicode character set. Sometimes referred to as free text.

Usage/Examples

"The patient is a 37 year old man who was referred for cardiac evaluation after complaining of occasional palpitations, racing heart beats and occasional dizziness."



TimeInterval

(ISO 21090:TS)

An interval in time, with (optionally) a start date/time and (optionally) an end date/time and/or a duration/width.

Usage/Examples

- 01/01/2008 31/12/2008
- 1:30 a.m. 6:00 p.m., duration/width = 16.5 hours



UniqueIdentifier

A general unique value to identify a physical or virtual object or concept.

(ISO 21090: II)

In using this data type, the attributes of the UniqueIdentifier data type **SHOULD** be populated from the identifiers as defined in AS 4846 (2006) [SA2006a] and AS 5017 (2006) [SA2006b] as follows:

- root: a globally unique object identifier that identifies the combination of geographic area, issuer and type. If no such globally unique object identifier exists, it SHALL be created.
- extension: a unique identifier within the scope of the root that is directly equivalent to the identifier designation element.
- identifierName: a human readable name for the namespace represented by the root that is populated with the issuer or identifier type values, or a concatenation of both, as appropriate. The content of this attribute is not intended for machine processing and SHOULD NOT be used for that purpose.
- *identifierScope*: the geographic span or coverage that applies to or constrains the identifier. It is directly equivalent to the geographic area element. The content of this attribute is not intended for machine processing and **SHOULD NOT** be used as such.

Also, the following constraints apply on the UniqueIdentifier data type:

- 1. The *root* attribute **SHALL** be used.
- 2. For an entity identifier, the *root* attribute **SHALL** be an OID that consists of a node in a hierarchically-assigned namespace, formally defined using the ITU-T's ASN.1 standard.
- 3. For an entity identifier, the *root* attribute **SHALL NOT** be a UUID.
- 4. The extension attribute SHALL be used.

Usage/Examples

IHIs, HPI-Is, HPI-Os and patient hospital medical record numbers are examples of identifiers that **MAY** be carried by this data type.

Keywords Legend

Where used in this document and in DCMs and SCSs, the keywords **SHALL**, **SHOULD**, **MAY**, **SHALL NOT** and **SHOULD NOT** are to be interpreted as described in [RFC2119].

The following table defines these keywords.

Table 4: Keywords Legend

Keyword	Interpretation
SHALL	This word, or the term 'required', means that the statement is an absolute requirement of the specification.
SHOULD	This word, or the adjective 'recommended', means that there MAY exist valid reasons in particular circumstances to ignore a particular component, but the full implications SHALL be understood and carefully weighed before choosing a different course.

MAY	This word, or the adjective 'optional', means that a component is truly optional. One implementer may choose to include the component because a particular implementation requires it, or because the implementer determines that it enhances the implementation, while another implementer may omit the same component. An implementation that does not include a particular option SHALL be prepared to interoperate with another implementation that does include the option, perhaps with reduced functionality. In the same vein, an implementation that does include a particular option SHALL be prepared to interoperate with another implementation that does not include the option (except of course, for the feature the option provides).
SHALL NOT	This phrase means that the statement is an absolute prohibition of the specification.
SHOULD NOT	This phrase, or the phrase 'not recommended' means that there MAY exist valid reasons in particular circumstances when the particular behaviour is acceptable or even useful, but the full implications SHOULD be understood and the case carefully weighed before implementing any behaviour described with this label.

Obligation Legend

Obligation in DCMs or SCSs specifies whether or not a data component **SHALL** be populated in the logical record architecture of a message. NEHTA intends that all data components will be implemented.

Implementation guides specify the rules and formats for implementing and populating data components in specific messaging formats.

The following table defines the obligations.

Table 5: Obligations Legend

Keyword	Interpretation
ESSENTIAL	Indicates that the data component is considered a mandatory component of information and SHALL be populated.
	Usage/Examples:
	The Participant component for a Subject of Care SHALL include an Entity Identifier data component in order to hold the IHI.
OPTIONAL	Indicates that the data component is not considered a mandatory component of information and MAY be populated.
	Usage/Examples:
	This is only needed when a DCM incorrectly asserts that a data component is ESSENTIAL . It will be used with a note stating that the DCM needs revision.
PROHIBITED	Indicates that the data component is considered a forbidden component of information and SHALL NOT be populated.
	Usage/Examples:
	Within a Participation data group depicting a Subject of Care, the Participation Healthcare Role SHALL NOT be completed.

CONDITIONAL

Indicates that a data component is considered **ESSENTIAL** only on satisfaction of a given condition. Individual data components specify the obligation of the data component when the condition is not met.

When a condition is met, the data component is considered to be **ESSENTIAL** and **SHALL** be populated.

When a condition is not met, the data component may be considered as **PROHIBITED**, or the data component may be considered **OPTIONAL**.

Usage/Examples:

Within a Pathology Result Report, the *Specimen Detail* data group is **ESSENTIAL** if the requested test is to be performed on a specimen, otherwise it **SHALL NOT** be populated.

Where **ESSENTIAL** child data components are contained within **OPTIONAL** parent data components, the child data components only need to be populated when the parent is populated.

B.4 Information Model Specification Parts Legends

This section illustrates the format and parts used to define each section, data group and data element within NEHTA's information model specifications and identifies when each part is applicable.

Data Hierarchy

The top-level component contains a data hierarchy. Each row contains information about a single data component. The entries are nested to represent inclusion of one component in another. Each entry contains at least three occupied cells. The left-most cell contains an icon to indicate the entry's data type. The next cell to the right contains the label and description of the component (if the label is different from the name, the name is displayed in brackets after the label). The next cell to the right contains the multiplicity range for the data component.

The right-hand side of the data hierarchy may contain one or more columns under the heading "Core Requirement". Each column contains information for one document exchange scenario. A cell that is empty indicates that the data component on that row is **OPTIONAL** to implement. That is, software that creates documents made in conformance with this specification **MAY** exclude the data component; and software that reads documents made in conformance with this specification **MAY** ignore the data component. All other components **SHALL** be implemented.

In an SCS, a component may be prohibited, that is, it occurs in the referenced DCM but it **SHALL NOT** be included in documents created according to the SCS. This is represented by a multiplicity range of 0..0. The text of the entry is also in a strike through font and it has a grey background.

Chapter Name

Each section, data group, data element, value domain or choice has its own eponymous chapter. The chapter name is used in all data hierarchies.

Identification Section Legend

The following table illustrates the layout of the Identification section and describes the various parts of the section.

Table 6: Identification Section Legend

LabelA suggested display name for the component. (Source NEHTA.)Metadata TypeThe type of the component, e.g. section, data group or data element. (Source NEHTA.)IdentifierA NEHTA assigned internal identifier of the concept represented by the component. (Source NEHTA.)OIDAn object identifier that uniquely identifies the concept represented by the data component. (Source NEHTA.)External IdentifierAn identifier of the concept represented by the data component that is assigned by an organisation other than NEHTA. (Source NEHTA.)

Definition Section Legend

The following table illustrates the layout of the Definition section and describes the various parts of the section.

Table 7: Definition Section Legend

Definition	The meaning, description or explanation of the data component. (Source NEHTA.)
	For data groups used in a particular context, the definition MAY be a refinement of the generic data group definition.
Definition Source	The authoritative source for the Definition statement.
Synonymous Names	A list of any names the data component MAY also be known as. (Source NEHTA.)
	Implementers MAY prefer to use synonymous names to refer to the component in specific contexts.
Scope	Situations in which the data component may be used, i.e. the extent and capacity within which this data component may be used, including the circumstances under which the collection of specified data is required or recommended.
	For example, Medication Instruction (data group) has a scope which includes all prescribable therapeutic goods, both medicines and non-medicines.
	This attribute is not relevant to data elements or value domains. (Source NEHTA.)
Scope Source	The authoritative source for the Scope statement.
Context	The environment in which the data component is meaningful, i.e. the circumstance, purpose and perspective under which this data component is defined or used.

	For example, Street Name has a context of Address. (Source NEHTA.)
Assumptions	Suppositions and notions used in defining the data component. (Source NEHTA.)
Assumptions Source	The authoritative source for the Assumptions statement.
Notes	Informative text that further describes the data component, or assists in the understanding of how the data component can be used. (Source NEHTA.)
Notes Source	The authoritative source for the Notes statement.
Data Type	The data type of the data element, e.g. DateTime or Text. (Source NEHTA.)
	The data type is applicable only to data elements.
	The valid data types are specified in the Data Types Legend.
Value Domain	The name and identifier of the terminologies, code sets and classifications to define the data element value range, or a statement describing what values to use in the absence of a defined value domain for the related data element.
	In the absence of national standard code sets, the code sets used SHALL be registered code sets, i.e. registered through the HL7 code set registration procedure with an appropriate object identifier (OID), and SHALL be publicly available.
	When national standard code sets become available, they SHALL be used and the non-standard code sets SHALL be deprecated. (Source NEHTA.)
	The Value Domain is applicable only to CodedText and CodeableText data elements.

Value Domain Section Legend

The following table illustrates the layout of the Value Domain section and describes the various parts of the section.

Table 8: Value Domain Section Legend

Source	The name of the terminology or vocabulary from which the value domain's permissible values are sourced, e.g. SNOMED CT-AU, LOINC.
Version Number	Version number of the value domain source.
Permissible Values	List of permissible values in the value domain.

Usage Section Legend

The following table illustrates the layout of the Usage section and describes the various parts of the section.

Table 9: Usage Section Legend

Examples	One or more demonstrations of the data that is catered for by the data element.
	(Source NEHTA.)

	Where a data element has an associated value domain, examples representative of that domain are used where possible. Where the value domain is yet to be determined, an indicative example is provided.
	Implementation guides MAY contain specific examples for how data elements SHALL be populated and how they relate to each other.
	The Value Domain is applicable only to CodedText and CodeableText data elements.
Conditions of Use	Prerequisites, provisos or restrictions for use of the component. (Source NEHTA.)
Conditions of Use Source	The authoritative source for the Conditions of Use statement.
Misuse	Incorrect, inappropriate or wrong uses of the component. (Source NEHTA.)
Default Value	A common denomination, or at least a usable denomination, from the Value Domain where available or applicable, typically assigned at the creation of an instance of the component. (Source NEHTA.)

Relationships Section Legend

The Relationships section specifies the cardinality and conditionality between parent and child data components. Note that if no components in either table have any conditions, then the condition column will be omitted for that table.

The following table illustrates the layout of the Parent relationships table. Note that the occurrences and conditions in the relationships described by this table are from the parent to the child component, i.e. from the component listed in the table to the component described by the section.

Table 11: Parent Legend

Data Type	Name	Occurrences (child within parent)	Condition
The icon illustrating the metadata type or data type.		The minimum and maximum number of instances of the component described on this page that SHALL occur.	The conditions that SHALL be met to include the data element. Only applicable for elements with a conditional obligation.

The following table illustrates the layout of the Children relationships table.

Table 10: Children Legend

Data Type	Name	Occurrences	Condition
The icon illustrating the metadata type or data type.		The minimum and maximum number of instances of the component described on this page that SHALL occur.	The conditions that SHALL be met to include this child data element. Only applicable for elements with a conditional obligation.

Reference List nehta

Reference List

[ABS2006] Australian Bureau of Statistics, September 2006, 1220.0 - ANZSCO - Australian and New Zealand Standard Classification of Occupations, First Edition, 2006, accessed 15 March 2010. http://www.abs.gov.au/ausstats/abs@.nsf/mf/1220.0 [ISO2009a] International Organization for Standardization, 14 Jan 2009, ISO 13606-3:2009 Health informatics - Electronic health record communication - Part 3: Reference archetypes and term lists, Edition 1 (Monolingual), accessed 20 June 2012. https://infostore.saiglobal.com/store/Details.aspx?ProductID=1092099 [NEHT2005a] National E-Health Transition Authority, 25 May 2005, NEHTA Acronyms, Abbreviations & Glossary of Terms, Version 1.2, accessed 20 September 2012. http://www.nehta.gov.au/component/docman/doc_download/-8-clinical-information-glossary-v12 [NEHT2007b] National E-Health Transition Authority, 24 September 2007, Interoperability Framework, Version 2.0. http://www.nehta.gov.au/connecting-australia/ehealth-interoperability [NEHT2010c] National E-Health Transition Authority, September 2010, Data Types in NEHTA Specifications: A Profile of the ISO 21090 Specification, Version 1.0, accessed 1 February 2013. http://www.nehta.gov.au/component/docman/doc_download/-1121-data-types-in-nehta-specifications-v10 [NEHT2011v] National E-Health Transition Authority, 20 July 2011, Participation Data Specification, Version 3.2, accessed 20 September 2012. http://www.nehta.gov.au/component/docman/doc_download/-1341-participation-data-specification-v32 Network Working Group, 1993, RFC1521 - MIME (Multipurpose Internet Mail Exten-[RFC1521] sions) Part One, accessed 07 June 2010. http://www.fags.org/rfcs/rfc1521.html [RFC2119] Network Working Group, 1997, RFC2119 - Key words for use in RFCs to Indicate Requirement Levels, accessed 13 April 2010. http://www.faqs.org/rfcs/rfc2119.html [SA2006a] Standards Australia, 2006, AS 4846 (2006) - Health Care Provider Identification, accessed 12 November 2009. http://infostore.saiglobal.com/store/Details.aspx?ProductID=318554 [SA2006b] Standards Australia, 2006, AS 5017 (2006) - Health Care Client Identification, accessed 12 November 2009.

http://infostore.saiglobal.com/store/Details.aspx?ProductID=320426

[WALJ2005a] Walker et al., , January 2005, The Value Of Health Care Information Exchange And

Interoperability, Health Affairs, 2005, accessed 22 November 2011.

http://content.healthaffairs.org/content/early/2005/01/19/hlthaff.w5.10.short

This page is intentionally left blank.

nehta Index

DE-16700, 19, 51, 78, 109, 132 Index DE-16703, 89 DE-16746, 69 DE-16747, 100 Α DE-16751, 123 ACD CUSTODIAN ENTRY, 5 DE-16756, 115 ACD Custodian Entry Instance Identifier, 10 DE-16757, 117 AUSTRALIAN ORGAN DONOR REGISTER Detailed Clinical Model Identifier, 20, 52, 79, ENTRY, 23 110, 133 Australian Organ Donor Register Entry Instance Donation Decision, 26 Identifier, 42 Eve Tissue Indicator, 30 Heart Indicator, 31 B Heart Valve Indicator, 32 Bone Tissue Indicator, 29 Kidney Indicator, 33 Brand, 89 Link Nature, 12, 44, 71, 102, 125 Link Role, 15, 47, 74, 105, 128 Link Target, 19, 51, 78, 109, 132 C Liver Indicator, 34 Comment, 118 Lungs Indicator, 35 Medicare MBS/DVA Item, 58 Medicare/DVA Funded Service Instance Identifi-**Data Element** er. 69 ACD Custodian Entry Instance Identifier, 10 Number of Repeats, 95 Australian Organ Donor Register Entry Instance Pancreas Indicator, 36 Identifier, 42 PBS/RPBS Item Code, 85 Bone Tissue Indicator, 29 PBS/RPBS Manufacturer Code, 87 Date of Initial Registration, 25 Pharmaceutical Benefit Item Instance Identifier, Date of Prescribing, 93 100 Date of Service, 57 Pharmaceutical Item Brand. 89 Date of Supply, 92 Pharmaceutical Item Form and Strength, 91 DE-10145, 94 Pharmaceutical Item Generic Name, 90 DE-10169, 95 Quantity, 94 DE-15595, 118 Service in Hospital Indicator, 60 DE-16062, 85 Skin Tissue Indicator, 37 DE-16636, 42 Vaccine Cancellation Reason Comment, 118 DE-16640, 57 Vaccine Cancellation Reason Instance Identifier. DE-16641, 58 DE-16642, 60 Vaccine Cancellation Reason Period, 117 DE-16655, 25 Vaccine Cancellation Reason Type, 115 DE-16657, 26 Data Group DE-16661, 29 ACD CUSTODIAN ENTRY, 5 DE-16662, 30 AUSTRALIAN ORGAN DONOR REGISTER DE-16663, 31 ENTRY, 23 DE-16664, 32 DG-10296, 6, 8, 38, 40, 61, 63, 65, 67, 96, 98, DE-16665, 33 119, 121 DE-16666, 34 DG-16639, 55 DE-16667, 35 DG-16652, 23 DE-16668, 36 DG-16660, 27 DE-16669, 37 DG-16674, 83 DE-16675, 87 DG-16690.5 DE-16676, 90 DG-16692, 11, 43, 70, 101, 124 DE-16677, 91 DG-16748, 113 DE-16678, 92 INFORMATION PROVIDER, 6, 38, 65, 96, 119 DE-16679, 93 LINK, 11, 43, 70, 101, 124 DE-16691, 10 MEDICARE/DVA FUNDED SERVICE, 55 DE-16693, 20, 52, 79, 110, 133 ORGAN AND TISSUE DONATION DETAILS, DE-16698, 12, 44, 71, 102, 125 DE-16699, 15, 47, 74, 105, 128 PHARMACEUTICAL BENEFIT ITEM, 83

SERVICE PROVIDER, 63
SERVICE REQUESTER, 61
SUBJECT, 8, 40, 67, 98, 121
VACCINE CANCELLATION REASON, 113
Date of Initial Registration, 25
Date of Prescribing, 93
Date of Service, 57
Date of Supply, 92
Detailed Clinical Model Identifier, 20, 52, 79, 110, 133
Donation Decision, 26

E

Eye Tissue Indicator, 30

Н

Heart Indicator, 31 Heart Valve Indicator, 32

Ι

INFORMATION PROVIDER, 6, 38, 65, 96, 119 Item Form and Strength, 91 Item Generic Name, 90

K

Kidney Indicator, 33

L

LINK, 11, 43, 70, 101, 124 Link Nature, 12, 44, 71, 102, 125 Link Nature Values, 13, 45, 72, 103, 126 Link Role, 15, 47, 74, 105, 128 Link Role Values, 17, 49, 76, 107, 130 Link Target, 19, 51, 78, 109, 132 Liver Indicator, 34 Lungs Indicator, 35

M

Medicare MBS/DVA Item, 58
Medicare MBS/DVA Item Values, 59
MEDICARE/DVA FUNDED SERVICE, 55
Medicare/DVA Funded Service Instance Identifier, 69

N

Number of Repeats, 95

0

ORGAN AND TISSUE DONATION DETAILS, 27

P

Pancreas Indicator, 36 PBS/RPBS Item Code, 85 PBS/RPBS Item Code Values, 86 PBS/RPBS Manufacturer Code, 87 PBS/RPBS Manufacturer Code Values, 88
Period, 117
PHARMACEUTICAL BENEFIT ITEM, 83
Pharmaceutical Benefit Item Instance Identifier, 100
Pharmaceutical Item Brand, 89
Pharmaceutical Item Form and Strength, 91
Pharmaceutical Item Generic Name, 90

Q

Quantity, 94

S

Service in Hospital Indicator, 60 SERVICE PROVIDER, 63 SERVICE REQUESTER, 61 Skin Tissue Indicator, 37 SUBJECT, 8, 40, 67, 98, 121

T

Type, 115

V

VACCINE CANCELLATION REASON, 113 Vaccine Cancellation Reason Comment, 118 Vaccine Cancellation Reason Instance Identifier, 123

Vaccine Cancellation Reason Period, 117
Vaccine Cancellation Reason Type, 115
Vaccine Cancellation Reason Type Values, 116
Value Domain

Link Nature Values, 13, 45, 72, 103, 126 Link Role Values, 17, 49, 76, 107, 130 Medicare MBS/DVA Item Values, 59 PBS/RPBS Item Code Values, 86 PBS/RPBS Manufacturer Code Values, 88 Vaccine Cancellation Reason Type Values, 116 VD-16641, 59 VD-16645, 86 VD-16698, 13, 45, 72, 103, 126 VD-16699, 17, 49, 76, 107, 130 VD-16755, 116